

# Table of Contents

Technical Data Sheets	
PERM-A-BARRIER® NPS Wall Membrane	2
PERM-A-BARRIER® NPS Detail Membrane	9
PERM-A-BARRIER® Wall Flashing	14
PERM-A-BARRIER® Adhesive Primer	19
PERM-A-BARRIER® WB Primer	21
PERM-A-BARRIER® Universal Flashing & Sealant	24
Safety Data Sheets	
PERM-A-BARRIER® NPS Wall Membrane	29
PERM-A-BARRIER® NPS Detail Membrane	36
PERM-A-BARRIER® Wall Flashing	43
PERM-A-BARRIER® Adhesive Primer	50
PERM-A-BARRIER® WB Primer	60
PERM-A-BARRIER® Universal Flashing & Sealant	68
Warranty	
PERM-A-BARRIER® NPS Wall Membrane	75
Detail Drawings - All	76



# PERM-A-BARRIER® NPS Wall Membrane Data Sheet

Primer-less self-adhered air & vapor barrier membrane

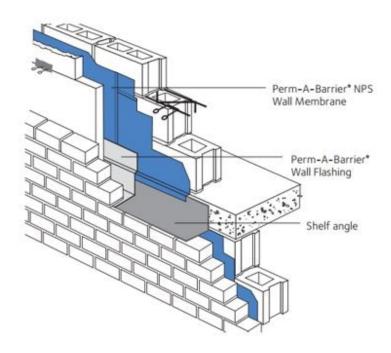


## Contact an Air Barrier Specialist today

## **Product Description**

PERM-A-BARRIER®NPS (Non Permeable Sheet) Wall Membranes are ideal for protecting the building superstructure from the damaging effects of the elements. By minimizing air and water vapor flow through the building exterior, PERM-A-BARRIER®NPS Wall Membranes:

- Prevent premature deterioration of the building envelope
- Enhance thermal performance of the structure and save energy costs
- Improve comfort for the building occupants





## **Product Advantages**

- Primer-less self-adhered sheet—reduces installation time by up to 40%
- Fire Resistant—meets NFPA 285 as part of various wall assemblies with foam plastic insulation
- Fully bonded—transmits wind loads directly to the substrate
- Waterproof and virtually impermeable to moisture—virtually impermeable to the passage of liquid water and vapor
- Air tight— Protects against air passage and associated energy losses. Meets ASTM E2357 standard as required by IECC 2012
- Flexible—accommodates minor settlement and shrinkage movement
- Controlled thickness—factory made sheet ensures constant, non-variable site application
- Aggressive, conformable adhesive—allows selfsealing around mechanical fasteners
- Wide application window— primerless application at surface and ambient temperatures of 25°F (-4°C) and above.

## System Components

- PERM-A-BARRIER® NPS Wall Membrane— for use at installation temperatures above 25°F (-4°C)
- PERM-A-BARRIER® Adhesive Adhesive for difficult to bond areas
- PERM-A-BARRIER® Universal Flashing & Sealant one part moisture curing, STPE sealant for sealing penetrations, terminations, brick ties, final terminations & flashing application.
- BITUTHENE® Mastic—rubberized asphalt mastic for sealing penetrations, terminations, brick ties, etc.
- **BITUTHENE** \*\* **Liquid Membrane**—two component, trowel grade, asphalt modified urethane for sealing patches, terminations, brick ties, etc.
- PERM-A-BARRIER® Wall Flashing—fully adhered through wall flashing system
- PERM-A-BARRIER® NPS Flashing—fully adhered flashing for protecting and sealing critical detail areas

## Installation

## Safety

PERM-A-BARRIER <sup>®</sup> products must be handled properly. Vapors from the mastic and solvent-based primer are harmful and flammable. For these products, the best available information on safe handling, storage, personal protection, health and environmental considerations has been gathered. Refer to product label and Safety Data Sheet before use. All users should acquaint themselves with this information prior to working with the material. Carefully read detailed precaution statements on the product labels and SDS before use. SDSs can be obtained from our web site or by contacting us toll free at 866-333-3SBM (3726).



## **Surface Preparation**

Surface must be smooth, clean, dry and free of voids, spalled areas, loose aggregate, loose nails, sharp protrusions or other matter that will hinder the adhesion or regularity of the wall membrane installation. Clean loose dust or dirt from the surface to which the wall membrane is to be applied by wiping with a clean, dry cloth or brush. In cold temperature installations do not apply over ice or frost. It is best practice to spray primer or adhesive onto gypsum cut edge to reduce dust. Ensure solvent flashes off completely before applying Perm-A-Barrier NPS

GCP Applied Technologies Perm-A-Barrier products are ideal for a wide variety of substrates, including, but not limited to, block, poured concrete, gypsum, plywood and OSB. Please contact your local GCP Applied Technologies Representative for any questions regarding other substrates.

Certain substrate conditions may require the use of a GCP primer. Contact your local GCP Applied Technologies Representative for information.

## Temperature

PERM-A-BARRIER ®NPS Wall Membrane may be applied without primer to dry substrate when air and surface temperatures are above  $25 \,^{\circ}$ F ( $-4 \,^{\circ}$ C).

## Membrane Application

Cut membrane into easily handled lengths. Apply membrane horizontally or vertically to substrates receiving post-applied masonry anchors (ties), such as gypsum sheathing.

Apply PERM-A-BARRIER®NPS Wall Membranes horizontally to blockwork with projecting masonry anchors (ties), beginning at the base of the wall. Each length of the membrane must be installed so that the upper edge runs continuously along the underside of the line of masonry anchors (ties). Subsequent sheets applied above must overlap the sheet below by 2 in. (51 mm) immediately below the line of anchors (ties). Since the membrane width appropriate for this application of 18 in. (457 mm) is wider than the typical spacing between the lines of anchors (ties) 16 in. (406 mm), it will be necessary to cut the membrane at the location of the tie wires projecting from the wall to enable the sheet to be laid in place. End laps that occur in subsequent lengths that follow should maintain a minimum overlap of 2 in. (51 mm). See Figures 1 and 2.

The membrane must be pressed firmly into place with a hand roller or the back of a utility knife as soon as possible, ensuring continuous and intimate contact with the substrate to prevent water from migrating under the membrane.

In certain applications such as on soffits, ceilings or substrates such as oriented strand board (OSB), backnail the membrane along the side lap prior to installing the next sheet of membrane to ensure positive contact to the substrate.

Additional fastening may be required through the field of the membrane in these applications and must be sealed with PERM-A-BARRIER®Universal Flashing & Sealant, BITUTHENE®Liquid Membrane or BITUTHENE®Mastic.

Apply PERM-A-BARRIER<sup>®</sup>Universal Flashing & Sealant, BITUTHENE<sup>®</sup>Mastic or BITUTHENE<sup>®</sup>Liquid Membrane to seal around the tie wire projections. Fit the PERM-A-BARRIER<sup>®</sup>NPS Wall Membrane tightly around all penetrations through the membrane and seal using PERM-A-BARRIER<sup>®</sup>Universal Flashing & Sealant or BITUTHENE<sup>®</sup>Liquid Membrane.



Continue the membrane into all openings in the wall area, such as windows, doors, etc., and terminate at points that will prevent interior visibility. The installation must be made continuous at all framed openings.

Coordinate installation of the PERM-A-BARRIER®NPS Wall Membrane with the roofing trade to ensure continuity with the roofing system at this critical transition area.

At the end of each working day, if the wall has been only partially covered, apply a bead of BITUTHENE®Mastic or BITUTHENE®Liquid Membrane along the top edge of the membrane at its termination to prevent vertical drainage of precipitation from penetrating the end and undermining the membrane adhesion. Tool the BITUTHENE®Mastic or BITUTHENE®Liquid Membrane to ensure it is worked into the surface. For final terminations that will not be covered with membrane, PERM-A-BARRIER®Universal Flashing & Sealant can be used in lieu of BITUTHENE®Mastic or BITUTHENE®Liquid Membrane. Inspect the membrane before covering and repair any punctures, damaged areas or inadequately lapped seams.

All non water shedding edges must be sealed with PERM-A-BARRIER®Universal Flashing & Sealant, BITUTHENE®Liquid Membrane or BITUTHENE®Mastic.

## Membrane Repairs

Repairs must be made using PERM-A-BARRIER®NPS Wall Membrane sized to extend 3 in. (75mm) in all directions from the perimeter of the affected area. The repair piece must be pressed into place with a hand roller as soon as possible to ensure continuous and intimate contact with the substrate. When sealing the patch if placed in a diamond pattern both water sheading edges will need sealant. If the patches are placed straight, then the top edge and minimum of 3" down each side will need sealant termination. If the sealing patch is horizontal, then all edges will need sealant termination. To repair gaps which are less than 1/8 inch in diameter (fish mouth gaps) cover with 'Perm-A-Barrier Universal Flashing & Sealant' extending 2 inches in diameter from the gap.

#### Membrane Protection

PERM-A-BARRIER®NPS Wall Membranes must be protected from damage by other trades or construction materials.

Figure 1: Membrane System Detail

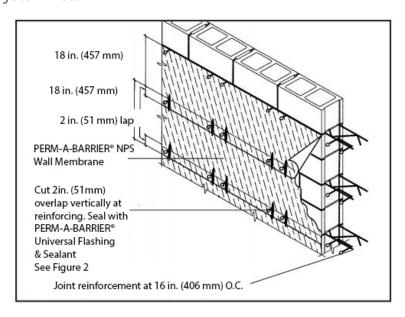
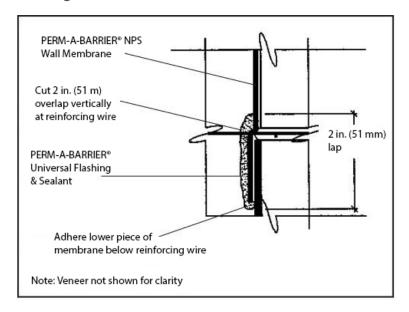


Figure 2: Horizontal Reinforcing



## Storage and Handling Information

All materials must be protected from rain and physical damage. Pallets of PERM-A-BARRIER®NPS Wall Membrane must not be double stacked on the job site. Provide cover on top and all sides, allowing for adequate ventilation. Store membrane where temperatures will not exceed 90°F (32°C) for extended periods. All products must be stored in a dry area away from high heat, flames or sparks. Store only as much material at point of use as is required for each day's work.

## Limitations

PERM-A-BARRIER ®NPS Wall Membranes must not be applied in areas where it will be exposed to direct sunlight permanently, and must be covered within 1 year. Refer to Technical Letter 19, *Exposure Guidelines for* PERM-A-BARRIER ® *Self-Adhered Membranes*.

PERM-A-BARRIER®NPS Wall Membrane and all other PERM-A-BARRIER®self-adhered membranes should not be applied over PERM-A-BARRIER®Universal Flashing & Sealant.

Maximum In Service Temperature (as installed) is 160°F (71°C)

## Warranty

PERM-A-BARRIER® products are warranted to be free of defects in manufacture for a period of 5 years. Material will be provided at no charge to replace any defective product.

## **Technical Service**

Support is provided by full-time technically trained GCP Applied Technologies field sales representatives and technical service personnel, backed by a central research and development technical services staff.



# Supply

PRODUCT	UNIT OF SALE	APPROXIMATE COVERAGE	WEIGHT	PALLETIZATION
PERM-A-BARRIER® NPS Membrane	1 roll	418 ft <sup>2</sup> (38.8 m <sup>2</sup> ) per roll 46 in. X 109 ft (1.17 x 33.22m) roll	59 lbs/roll	25 cartons (25 rolls) per pallet
PERM-A-BARRIER® Wall				
Flashing				
12 in. (305 mm)	3 rolls	75 linear ft per roll	25 lbs/roll	25 cartons (75 rolls) per pallet
18 in. (457 mm)	2 rolls	75 linear ft per roll	37.5 lbs/roll	25 cartons (50 rolls) per pallet
24 in. (610 mm)	1 roll	75 linear ft per roll	55 lbs/roll	25 cartons (35 rolls) per pallet
36 in. (914 mm)	1 roll	75 linear ft per roll	75 lbs/roll	25 cartons (25 rolls) per pallet
PERM-A-BARRIER® Aluminum				
Flashing				
6 in. (152 mm)	12 rolls	50 linear ft per roll	6 lbs/roll	30 cartons (360 rolls) per
9 in. (225 mm)	6 rolls	50 linear ft per roll	9 lbs/roll	pallet
12 in. (305 mm)	6 rolls	50 linear ft per roll	12 lbs/roll	30 cartons (180 rolls) per pallet 30 cartons (180 rolls) per pallet
BITUTHENE® Mastic - 5 gal pail	1 pail	approx. 120 ft <sup>2</sup> at 60 mils	54 lbs/pail	36 pails per pallet
BITUTHENE® Mastic - 30 oz tube	12 tubes	approx. 30 linear ft x 1/4 in.	32 lbs/carton	72 cartons (864 tubes) per pallet
PERM-A-BARRIER® Universal Flashing & Sealant Sealant - 29 oz. Cartridge	1 cartridge	approx. 30 linear ft x 1/4 in. bead	29 oz. cartridge	10 cartridges/ carton 42 cartons/ pallet
BITUTHENE® Liquid Membrane - 1.5 gal pail	1 pail	approx. 200 Linear ft/gal @ 1" wide x 90 mils.	16 lbs/pail	100 pails per pallet
BITUTHENE® Liquid Membrane - 4 gal pail	1 pail	approx. 200 Linear ft/gal @ 1" wide x 90 mils.	44 lbs/pail	24 pails per pallet
PERM-A-BARRIER® Adhesive - 5 gal pail	1 pail	250-300 ft²/gal (7-7m²/L)	43 lbs/pail	36 pails / pallet

## Physical Properties

PROPERTY	PERM-A-BARRIER NPS WALL MEMBRANE	TEST METHOD
Thickness includes HDPE Film	0.018 in. (0.46 mm)	ASTM D3767 method A
Minimum tensile strength, membrane	400 psi (2.8 MPa)	ASTM D412
Minimum tensile strength, film	5000 psi (34.5 MPa)	ASTM D412



Minimum elongation, to failure	200%	ASTM D412
Pliability, at 180° bend over 1 in. (25 mm) mandrel	Pass at -20°F (-29°C)	ASTM D1970
Crack cycling, 1/8 in. (3.2 mm) at -25°F (-32°C)	Pass	ASTM C1305
Nail Sealability	Pass	ASTM D1970
Minimum puncture resistance, membrane	40 lbs (178 N)	ASTM E154
Lap peel adhesion at minimum application	3.5 lbs/in.	ASTM D1876
temperature		
Maximum permeance to water vapor transmission	<0.01 perms / 0.02 perms	ASTM E96 Method A/ Method B
Water resistance of in-place membrane	Pass at >15 psf	ASTM E331
Air permeance of in-place membrane <sup>1</sup>	< 0.02 L/s/m² (0.004cfm/ft²)	ASTM E2178
Assembly air permeance at 1.57 psf (75 Pa)	< 0.02 L/s/m² (0.004cfm/ft²)	ASTM E2357
pressure difference <sup>1</sup>		
Water absorption (weight gain at 48 hours)	0.1%	ASTM D570
Wall assembly fire test	Pass as part of various wall assemblies with foam	NFPA 285
	plastic insulation <sup>2</sup>	
Peel Adhesion to Gypsum board	>5 pli	ASTM D903
Peel adhesion to concrete	>5 pli	ASTM D903

#### Footnote:

- 1. Air permeance measured at a pressure differential of 1.57 psf (75 Pa).
- 2. Specific wall assemblies are available at gcpat.com.

## gcpat.com | North America Customer Service: +1 (877) 423 6491

We hope the information here will be helpful. It is based on data and knowledge considered to be true and accurate, and is offered for consideration, investigation and verification by the user, but we do not warrant the results to be obtained. Please read all statements, recommendations, and suggestions in conjunction with our conditions of sale, which apply to all goods supplied by us. No statement, recommendation, or suggestion is intended for any use that would infringe any patent, copyright, or other third party right.

BITUTHENE and PERM-A-BARRIER are trademarks, which may be registered in the United States and/or other countries, of GCP Applied Technologies Inc. This trademark list has been compiled using available published information as of the publication date and may not accurately reflect current trademark ownership or status.

© Copyright 2018 GCP Applied Technologies Inc. All rights reserved.

GCP Applied Technologies Inc., 2325 Lakeview Parkway, Suite 400, Alpharetta, GA 30009, USA

GCP Canada, Inc., 294 Clements Road, West, Ajax, Ontario, Canada L1S 3C6

This document is only current as of the last updated date stated below and is valid only for use in the United States. It is important that you always refer to the currently available information at the URL below to provide the most current product information at the time of use. Additional literature such as Contractor Manuals, Technical Bulletins, Detail Drawings and detailing recommendations and other relevant documents are also available on www.gcpat.com. Information found on other websites must not be relied upon, as they may not be up-to-date or applicable to the conditions in your location and we do not accept any responsibility for their content. If there are any conflicts or if you need more information, please contact GCP Customer Service.

Last Updated: 2023-05-1

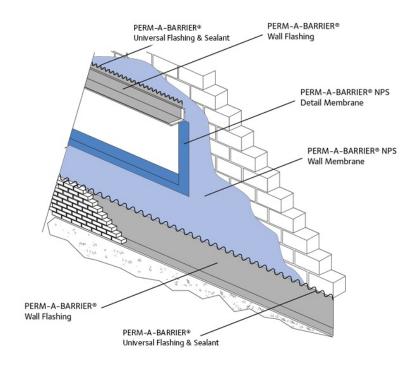


# PERM-A-BARRIER® NPS Detail Membrane Data Sheet

Primerless self-adhered detail membrane for air and vapor barrier applications

## **Product Description**

GCP Applied Technologies ("GCP") PERM-A-BARRIER® NPS Detail Membrane is specifically designed for protecting and sealing critical areas of the building superstructure from the damaging effects of the elements by minimizing air, water and water vapor flow through the building exterior at transition areas.



Typical Air and Vapor Barrier Application

Drawings are for illustration purposes only. Please refer to gcpat.com for specific application details.

## **Advantages**

- Primerless self-adhered membrane—allows for reduction of installation time by up to 40%
- Fully bonded—helps transmit wind loads directly to the substrate
- Waterproof and impermeable to moisture—impermeable to the passage of liquid water and water vapor
- Air tight— specifically designed to protect against air passage and associated energy losses.
- Cross laminated film provides dimensional stability, high tear strength, puncture and impact resistance
- Flexible—elongation test value of 200% accommodates minor settlement and shrinkage movement
- Controlled thickness—factory made sheet allows for consistent, non-variable site application
- Aggressive, conformable adhesive—can be used to help seal around mechanical fasteners
- Wide application window— primerless application at surface and ambient temperatures of 25°F (-4°C) and above.



## System Components

PERM-A-BARRIER® NPS Detail Membrane is fully adhered and is designed for use with other GCP sheet and fluid applied membranes. For specific product use with other GCP membranes and fluids please refer to the individual Sheet and Fluid Applied Membrane product data sheet instructions found at "gcpat.com"

Other Ancillary Products Specific product information and product packaging details for all GCP products (including ancillary products) can be found at gcpat.com

- PERM-A-BARRIER® Adhesive Adhesive for difficult to bond areas
- PERM-A-BARRIER® Primer Plus- water-based vapor permeable primer which imparts an aggressive, high tack finish on the treated substrate.
- PERM-A-BARRIER® Universal Flashing & Sealant one part moisture curing, STPE sealant for sealing penetrations, terminations, brick ties, final terminations & flashing application.
- BITUTHENE® Mastic—rubberized asphalt mastic for sealing penetrations, terminations, brick ties, etc. as detailed in GCP Product Data Sheets
- BITUTHENE® Liquid Membrane—two component, trowel grade, asphalt modified urethane for sealing patches, terminations, brick ties, etc.

## Limitations of use

- Approved uses only include those uses specifically detailed in this Product Data Sheet and other current Product Data Sheets that can be found at gcpat.com
- PERM-A-BARRIER® NPS Detail Membrane is not intended for any other use. Contact GCP Technical Services where any other use is anticipated or intended.
- Perm-A-Barrier NPS Detail Membrane must not be applied in areas where it will be exposed to direct sunlight
  permanently, and must be covered within 1 year of installation. Refer to Technical Letter 19, Exposure Guidelines for
  Perm-A-Barrier Self-Adhered Membranes.
- Maximum In Service Temperature (as installed) is 160°F (71°C)

## Safety and Handling

- The most current Safety Data Sheet (SDS) can be obtained from our web site at gcpat.com or by contacting us toll free at 866-333-3SBM (3726).
- PERM-A-BARRIER® NPS Detail membrane must be handled properly. The best available information on safe handling, storage, personal protection, health and environmental considerations has been gathered. Refer to product label and Safety Data Sheet before use. All users should acquaint themselves with this information prior to working with the material. Carefully read detailed precaution statements on the product labels and SDS before use.

## Storage Information

- Pallets of PERM-A-BARRIER® NPS Detail Membrane must not be double stacked on the job site.
- All materials must be protected from rain and physical damage.
- Store off ground under tarps with adequate ventilation or otherwise protected from rain and ground moisture
- Store membrane where temperatures will not exceed 90°F (32°C) for extended periods.
- Store in dry conditions at 40°F (4.5°C)-90°F(32°C)



- Observe 1 year shelf life and use on a first in- first out basis
- Review technical letter #30 Shelf Life/Storage and Handling of GCP Waterproofing and Air Barrier Products
- Store only as much material at point of use as is required for each day's work.

## Installation

#### **Details and Technical Letters**

The most up to date detail drawings and technical letters are available at gcpat.com. For complete application instructions, please refer to the current GCP Applied Technologies Contractor Handbook and Literature on (www.gcpat.com). Documents in hardcopy as well as information found on websites other than www.gcpat.com may be out of date or in error. Before using this product it is important that information be confirmed by accessing www.gcpat.com and reviewing the most recent product information, including without limitation Product Data Sheets and Contractor Manuals, Technical Bulletins, Detail Drawings and detailing recommendations. Please review all materials prior to installation of PERM-A-BARRIER® NPS Detail Membrane. For technical assistance with detailing and problem solving please call toll-free at (866) 333–3SBM (3726)

## Temperature

- PERM-A-BARRIER® NPS Detail Membrane may be applied to most surfaces without primer only in dry weather and when air and surface temperatures are above 25°F (-4°C).
- Maximum in service temperature is 160°F (71°C)

#### Substrate Preparation

Surface must be smooth, clean, dry and free of voids, spalled areas, loose aggregate, loose nails, sharp protrusions or other matter that will hinder the adhesion or regularity of the membrane installation. Clean loose dust or dirt from the surface to which the membrane is to be applied by wiping with a clean, dry cloth or brush. It is best practice to first apply primer onto any gypsum sheathing cut edges that will receive PERM-A-BARRIER® NPS Detail Membrane to help reduce dust that may impact adhesion. In cold temperature installations do not apply over ice or frost.

### Application



- Pre-cut PERM-A-BARRIER® NPS Detail Membrane to easily handled lengths. Peel release paper from roll to expose adhesive and carefully position the membrane against substrate. The entirety of the membrane must be pressed firmly into place with sufficient pressure using a rubber or vinyl hand roller during application to ensure continuous and intimate contact with the substrate and to prevent water from migrating under the membrane. Overlap adjacent pieces 2 in. (51 mm) and roll overlap with a steel hand roller.
- When applying PERM-A-BARRIER® NPS Detail Membrane to PERM-A-BARRIER® Wall Membranes and PERM-A-BARRIER® Wall Flashing Apply a bead of Universal Flashing & Sealant, BITUTHENE® Mastic or BITUTHENE® Liquid Membrane along top edges of cuts, penetrations, all laps and seams on horizontal surfaces (e.g. sill plates), critical areas and as shown in GCP detail drawings, and tool into place.
- When applying PERM-A-BARRIER® NPS Detail Membrane to PERM-A-BARRIER® Liquid, PERM-A-BARRIER® NPL 10/NPL 10 LT, PERM-A-BARRIER® VPL, PERM-A-BARRIER® VPL Low Temp or PERM-A-BARRIER® VPO Apply a bead of Universal Flashing & Sealant or BITUTHENE® Liquid Membrane along top edges, cuts, penetrations, all laps and seams on horizontal surfaces (e.g. sill plates), critical areas and as shown in GCP detail drawings, and trowel into place.
- If PERM-A-BARRIER® fluid applied membranes are more than 7 days old, contact GCP technical service for guidance. Refer to Technical Letter #11 for more information specific to PERM-A-BARRIER® Liquid.
- No reglet is necessary when installing PERM-A-BARRIER® NPS Detail Membrane to vertical surfaces
- All non-water shedding edges must be sealed with Universal Flashing & Sealant, Bituthene Liquid Membrane or Bituthene Mastic.

## Membrane Repairs

- Repairs must be made using PERM-A-BARRIER® NPS Detail Membrane sized to extend 6 in. (150 mm) in all directions from the perimeter of the affected area.
- If wrinkles develop, carefully cut out affected area and replace
- The entirety of the membrane patch must be pressed firmly into place with sufficient pressure using a rubber or vinyl hand roller during application to ensure continuous and intimate contact with the substrate and to prevent water from migrating under the membrane.

## Membrane Protection

 PERM-A-BARRIER<sup>®</sup> NPS Detail Membrane must be protected from damage by other trades or construction materials.

## Supply

PRODUCT	UNIT OF SALE	APPROXIMATE COVERAGE	WEIGHT	PALLETIZATION
PERM-A-BARRIER® NPS Detail Membrane				
- 6 in. (152 mm)	12 rolls	109 linear ft per roll	7 lbs/roll	30 cartons (360 rolls) per
- 9 in. (225 mm)	6 rolls	109 linear ft per roll	10 lbs/roll	30 cartons (180 rolls) per pallet



- 12 in. (305 mm)	6 rolls	109 linear ft per roll	13 lbs/roll	30 cartons (180 rolls) per
				pallet
- 18 in. (455 mm)	2 rolls	109 linear ft per roll	21 lbs/roll	25 carton (50 rolls) per pallet

The most current supply information for ancillary products can be found at gcpat.com

## **Physical Properties**

PROPERTY	PERM-A-BARRIER NPS DETAIL MEMBRANE	TEST METHOD
Thickness includes HDPE Film	0.018 in. (0.46 mm)	ASTM D3767 method A
Minimum tensile strength, membrane	400 psi (2.8 MPa)	ASTM D412
Minimum tensile strength, film	5000PSI (34.5 MPa)	ASTM D412
Minimum elongation, to failure	200%	ASTM D412
Pliability, at 180° bend over 1 in. (25 mm) mandrel	Pass at -20°F (-29°C)	ASTM D1970
Crack cycling, 1/8 in. (3.2 mm) at -25°F (-32°C)	Pass	ASTM C1305
Nail Sealability	Pass	ASTM D1970
Minimum puncture resistance, membrane	40 lbs. (178 N)	ASTM E154
Lap peel adhesion at minimum application	3.5 lbs./in.	ASTM D1876
temperature		
Maximum permeance to water vapor transmission	<0.01 perms / 0.02 perms	ASTM E96 Method A/ Method B
Water absorption (weight gain at 48 hours)	0.1%	ASTM D570
Peel Adhesion to Gypsum board	>5 pli.	ASTM D903
Peel adhesion: to concrete	>5 pli	ASTM D903
Maximum In Service Temperature	160°F(71°C)	NA

## gcpat.com | North America Customer Service: 1-866-333-3SBM (3726).

We hope the information here will be helpful. It is based on data and knowledge considered to be true and accurate, and is offered for consideration, investigation and verification by the user, but we do not warrant the results to be obtained. Please read all statements, recommendations, and suggestions in conjunction with our conditions of sale, which apply to all goods supplied by us. No statement, recommendation, or suggestion is intended for any use that would infringe any patent, copyright, or other third party right.

BITUTHENE and PERM-A-BARRIER are trademarks, which may be registered in the United States and/or other countries, of GCP Applied Technologies Inc. This trademark list has been compiled using available published information as of the publication date and may not accurately reflect current trademark ownership or status.

© Copyright 2018 GCP Applied Technologies Inc. All rights reserved

GCP Applied Technologies Inc., 2325 Lakeview Parkway, Suite 450, Alpharetta, GA 30009, USA

GCP Canada, Inc., 294 Clements Road, West, Ajax, Ontario, Canada L1S 3C6

This document is only current as of the last updated date stated below and is valid only for use in the United States. It is important that you always refer to the currently available information at the URL below to provide the most current product information at the time of use. Additional literature such as Contractor Manuals, Technical Bulletins, Detail Drawings and detailing recommendations and other relevant documents are also available on www.gcpat.com. Information found on other websites must not be relied upon, as they may not be up-to-date or applicable to the conditions in your location and we do not accept any responsibility for their content. If there are any conflicts or if you need more information, please contact GCP Customer Service.



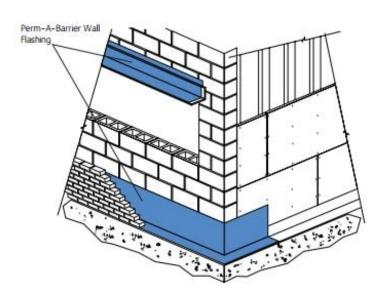
# PERM-A-BARRIER® Wall Flashing Data Sheet

Self-adhesive, rubberized asphalt/polyethylene through-wall flashing for cavity wall applications

## **Product Description**

PERM-A-BARRIER<sup>®</sup> wall membranes are ideal for protecting the building superstructure from the damaging effects of the elements. By minimizing air and water vapor flow through the building exterior, PERM-A-BARRIER<sup>®</sup> wall membranes:

- Prevent premature deterioration of the building envelope
- Enhance thermal performance of the structure and save energy costs
- Improve comfort for the building occupant



## **Product Advantages**

- Fully bonded—continuous adhesion to the substrate resists wind loads and prevents water tracking behind the tape
- Waterproof and impermeable to moisture— impermeable to the passage of liquid water and water vapor
- Cross laminated film—provides dimensional stability, high tear strength, puncture and impact resistance
- Cold applied—no flame hazard; self-adhesive overlaps ensure continuity
- Flexible—accommodates minor settlement and shrinkage movement
- Controlled thickness—factory made sheet ensures constant, non-variable site application
- Aggressive, conformable adhesive—creates 100% watertight laps and allows self-sealing around mechanical fasteners



- Unique green color and logo—highly differentiated on the job site from other flashing types and enables easy identification of damage
- RIPCORD® Split Release on Demand—faster application in the straight-aways, ease of membrane positioning in detailed areas
- Foldless release paper—fewer edge catches, 180° pull-back, ease of membrane cutting (single cuts) and membrane positioning, quicker one-man installs

## System Components

- PERM-A-BARRIER® Wall Flashing— 40 mil (1 mm) total thickness self-adhesive, cold applied tape consisting of 32 mils (0.8 mm) of rubberized asphalt integrally bonded to a 8 mil (0.2 mm) high density, cross laminated polyethylene film. The rolls are interwound with disposable silicone-coated release sheet
- PERM-A-BARRIER® Primer Plus— water-based vapor permeable primer used to facilitate tenacious adhesion of PERM-A-BARRIER® self-adhered membranes to the substrate
- PERM-A-BARRIER® WB Primer— high tack, water-based primer for use with PERM-A-BARRIER® Wall Flashing on cementitious and exterior gypsum wallboards
- BITUTHENE® Primer B2 LVC— low VOC solvent-based primer for green concrete or damp surfaces
- PERM-A-BARRIER® Universal Flashing & Sealant one part moisture curing, STPE sealant for sealing penetrations, terminations, brick ties, final terminations & flashing application.
- BITUTHENE® Mastic Trowel Grade— rubberized asphalt mastic for sealing patches, terminations, brick ties, etc.
- BITUTHENE® Liquid Membrane— two component, trowel grade, asphalt modified urethane for sealing patches, terminations, brick ties, etc.

## Installation

## Safety

PERM-A-BARRIER<sup>®</sup> products must be handled properly. Vapors from the mastic and solvent-based primer are harmful and flammable. For these products, the best available information on safe handling, storage, personal protection, health and environmental considerations has been gathered. Refer to product label and SDS (Safety Data Sheet) before use. All users should acquaint themselves with this information prior to working with the material. Carefully read detailed precaution statements on the product labels and SDS before use. SDS can be obtained from our web site at gcpat.com or by contacting us toll free at 866-333-3SBM (3726).

## Preparatory Work

Apply PERM-A-BARRIER® Wall Flashing and accessories only in fair weather when air and surface temperatures are above 25 °F (-4 °C).

Wherever wall flashing is to be applied, the surface must be smooth, clean, dry and free of voids, spalled areas, loose substrate, loose nails, sharp protrusions or other matter that will hinder the adhesion or uniformity of the wall flashing installation. Clean loose dust or dirt from the surface by wiping with a clean dry cloth or a brush.



## Conditioning and Priming

Apply PERM-A-BARRIER® Primer Plus by air spray, brush or roller or apply PERM-A-BARRIER® WB Primer by brush or roller. Allow the primer to dry completely before application of the flashing. Drying times may vary depending upon temperature and humidity conditions. Refer to PERM-A-BARRIER® Primer Plus and PERM-A-BARRIER® WB Primer product data sheet for installation recommendations and Technical Letter 2, Substrate Preparation for Application of PERM-A-BARRIER® Products to Glass-Mat Faced Gypsum Sheathing for priming requirements on specific glass-mat faced sheathing products.

## Flashing Application

Pre-cut PERM-A-BARRIER® Wall Flashing to easily handled lengths. Peel release paper from roll to expose rubberized asphalt and carefully position flashing against substrate. RIPCORD®, a Split Release on Demand feature embedded in the membrane, also makes PERM-A-BARRIER® Wall Flashing easy to position in detailed areas. Press firmly into place with a steel hand roller or the back of a utility knife as soon as possible, fully adhering the flashing to the substrate to prevent water from migrating under the PERM-A-BARRIER® Wall Flashing. Form end dams at horizontal flashing terminations to prevent water entry. Overlap adjacent pieces 2 in. (51 mm) and roll overlap with a steel hand roller. Apply a bead of Universal Flashing & Sealant along all laps, seams, top edges, cuts, penetrations and trowel into place.

When applying PERM-A-BARRIER® Wall Flashing to PERM-A-BARRIER® Liquid, VP, VP LT or VPO, apply a bead of Universal Flashing & Sealant or BITUTHENE® Liquid Membrane along all laps, seams, top edges, cuts, penetrations and as shown in GCP detail drawings, and trowel into place. If PERM-A-BARRIER® Liquid is more than 7 days old, priming may be necessary. Refer to Technical Letter 11 for more information. Lay or trim edges of PERM-A-BARRIER® Wall Flashing 1/2 in. (13 mm) back from the face of the masonry. No reglet is necessary when installing PERM-A-BARRIER® Wall Flashing to vertical surfaces. Complete installation instructions and details are available upon request.

If wrinkles develop, carefully cut out affected area and replace in similar procedure outlined above. The repair piece must be pressed into place with a hand roller as soon as possible to ensure continuous and intimate contact with the substrate.

All non water shedding edges must be sealed with Universal Flashing & Sealant, BITUTHENE® Liquid Membrane or BITUTHENE® Mastic.

**Protection**—PERM-A-BARRIER<sup>®</sup> Wall Flashing must be protected from damage from other trades or construction materials.

## Storage and Handling Information

All materials must be protected from rain and physical damage. Pallets of PERM-A-BARRIER® Aluminum Flashing must not be double stacked on the job site. Provide cover on top and all sides, allowing for adequate ventilation. Store membrane where temperatures will not exceed 90 °F (32 °C) for extended periods. All products must be stored in a dry area away from high heat, flames or sparks. Store only as much material at point of use as is required for each day's work.



## Supply

	UNIT OF SALE	APPROXIMATE COVERAGE	WEIGHT	PALLETIZATION
PERM-A-BARRIER® Wall				
Flashing				
12 in. (305 mm)	3 rolls	75 linear ft per roll	22.5 lbs/roll	25 cartons (75 rolls) per pallet
18 in. (457 mm)	2 rolls	75 linear ft per roll	33.7 lbs/roll	25 cartons (50 rolls) per pallet
24 in. (610 mm)	1 roll	75 linear ft per roll	49.7 lbs/roll	35 cartons (35 rolls) per pallet
36 in. (914 mm)	1 roll	75 linear ft per roll	67.7 lbs/roll	25 cartons (25 rolls) per pallet
BITUTHENE® Mastic—5 gal pail	1 pail	approx. 120 ft <sup>2</sup> at 60 mils	54 lbs/pail	36 pails per pallet
BITUTHENE® Mastic—30 oz	12 tubes	approx. 30 linear ft x 1/4 in.	32 lbs/carton	72 cartons (864 tubes) per
tube		bead		pallet
PERM-A-BARRIER® Universal	1 cartridge	approx. 30 linear ft x 1/4 in.	29 oz. cartridge	10 cartridges/ carton
Flashing & Sealant Sealant—29		bead		42 cartons/ pallet
oz. Cartridge				
BITUTHENE® Liquid Membrane	1 pail	approx. 200 Linear ft/gal @ 1"	16 lbs/pail	100 pails per pallet
—1.5 gal pail		wide x 90 mils.		
BITUTHENE® Liquid Membrane	1 pail	approx. 200 Linear ft/gal @ 1"	44 lbs/pai	24 pails per pallet
—4 gal pail		wide x 90 mils.		
PERM-A-BARRIER® Primer Plus	1 pail	450-500 ft²/gal (11-12	43 lbs/pail	36 pails per pallet
—5 gal pail		$m^2/L$ )		
PERM-A-BARRIER® WB Primer	1 pail	250-350 ft²/gal (6-8 m²/L)	45 lbs/pail	32 pails per pallet
—5 gal pail				

# Physical Properties

	TYPICAL VALUE	TEST METHOD
Color	Green with repeated logo imprint	
Thickness	40 mil (1 mm)	ASTM D3767, method A
Low temperature flexibility	Unaffected at -45 °F (-43 °C)	ASTM D1970
Tensile strength, membrane	1200 psi (8300 kPa) minimum)	ASTM D412, Die C modified
Elongation, ultimate failure of rubberized asphalt	200% minimum	ASTM D412
Lap adhesion at minimum application temperature	60 lbs/ft (875 N/m) width	ASTM D1876 modified
Adhesion to concrete at minimum application	60 lbs/ft (875 N/m) width	ASTM D903
temperature		
Puncture resistance, membrane	40 lbs (178 N) minimum MD	ASTM D781
	80 lbs (356 N) minimum MD	ASTM E154



Tear resistance, initiation	13 lbs (58 N) minimum MD	ASTM D1004
Tear resistance, propagation	9 lbs (40 N) minimum MD	ASTM D1938
Permeance	0.05 perms (2.9 ng/m²sPa) maximum	ASTM E96, method B
Water absorption	0.1% maximum	ASTM D570

## Limitations

PERM-A-BARRIER<sup>®</sup> Wall Flashing must not be applied in areas where it will be exposed to sunlight permanently and must be covered within a reasonable amount of time, not to exceed 60 days. Refer to Technical Letter 19, *Exposure Guidelines for PERM-A-BARRIER*<sup>®</sup> *Self-Adhered Membranes*.

PERM-A-BARRIER® Wall Flashing and all other PERM-A-BARRIER® self-adhered membranes should not be applied over Universal Flashing & Sealant.

## Warranty

PERM-A-BARRIER® products are warranted to be free of defects in manufacture for a period of 5 years. Material will be provided at no charge to replace any defective product.

## **Technical Service**

Support is provided by full-time technically trained GCP field sales representatives and technical service personnel, backed by a central research and development technical services staff.

## gcpat.com | North America Customer Service: 1-866-333-3726

We hope the information here will be helpful. It is based on data and knowledge considered to be true and accurate and is offered for consideration, investigation and verification by the user, but we do not warrant the results to be obtained. Please read all statements recommendations and suggestions in conjunction with our conditions of sale, which apply to all goods supplied by us. No statement, recommendation or suggestion is intended for any use that would infringe any patent, copyright or other third-party right.

PERM-A-BARRIER, BITUTHENE, and RIPCORD are trademarks, which may be registered in the United States and/or other countries, of GCP Applied Technologies, Inc. This trademark list has been compiled using available published information as of the publication date and may not accurately reflect current trademark ownership or status.

© Copyright 2018 GCP Applied Technologies, Inc. All rights reserved.

GCP Applied Technologies Inc., 2325 Lakeview Parkway, Suite 450, Alpharetta, GA 30009, USA

GCP Canada, Inc., 294 Clements Road, West, Ajax, Ontario, Canada L1S 3C6

This document is only current as of the last updated date stated below and is valid only for use in the United States. It is important that you always refer to the currently available information at the URL below to provide the most current product information at the time of use. Additional literature such as Contractor Manuals, Technical Bulletins, Detail Drawings and detailing recommendations and other relevant documents are also available on www.gcpat.com. Information found on other websites must not be relied upon, as they may not be up-to-date or applicable to the conditions in your location and we do not accept any responsibility for their content. If there are any conflicts or if you need more information, please contact GCP Customer Service.



# PERM-A-BARRIER® Adhesive Primer Data Sheet

## Contact an Air Barrier Specialist today

## **Product Description**

PERM-A-BARRIER<sup>®</sup> Adhesive Primer imparts an aggressive, high tack finish on the treated substrate. It is specifically designed to facilitate tenacious adhesion of PERM-A-BARRIER<sup>®</sup> self-adhered membranes to various substrates including plywood, oriented strand board (OSB), concrete masonry units (CMU) and glass faced wall boards.

## Product Advantages

- Excellent adhesion—bonds to substrate and remains permanently pressure sensitive
- Aggressive tack—provides a tenacious bond to substrates such as plywood, OSB, CMU and glass faced wall boards
- Fast drying—increased flexibility for application schedule
- Fast and easy application—by brush or roller
- Low temperature—can be applied at 20°F (-6°C)
- VOC compliant—meets SCAQMD regulations

#### Use

PERM-A-BARRIER® Adhesive Primer can be used at 20°F (-6°C) or above.

## Availability

PERM-A-BARRIER® Adhesive Primer is available in 5 gallon pails.

## Installation

## Safety, Storage and Handling Information

PERM-A-BARRIER® Adhesive Primer is flammable in the wet state. Material Safety Data Sheets (MSDS) are available and users should acquaint themselves with this information. Carefully read detailed precaution statements on product labels and the MSDS before use.

- The VOC (Volatile Organic Compound) content is 135 q/L EPA method 24.
- Best storage temperature is 40-80 °F (4-27 °C). Lower temperatures can cause increased viscosity of a temporary nature. Rotate stock on a "first in, first out" basis.
- When stored at recommended temperature in the original, unopened container, this product has a shelf life of 12 months from date of shipment.
- Do not apply on EPS/XPS insulation board.
- Use solvent resistant brushes and rollers.



- Keep work area well ventilated.
- Low flash point product. To minimize risk of fire, implement best practices to use only one open container per area.
- Keep away from open flame, sparks, and ignition sources.

## **Surface Preparation**

All surfaces must be free from frost, dirt, grease, oil or other contaminants. Failure to remove excessive dust may result in compromised adhesion of the membrane to the building envelope.

## **Application**

Apply PERM-A-BARRIER<sup>®</sup> Adhesive Primer in dry weather with ambient and substrate temperatures above 20°F (-6°C). Surface must be dry and clean. PERM-A-BARRIER<sup>®</sup> Adhesive Primer can be applied by brush or roller. Typical brushes and rollers designed for use with latex paints may be used. Only prime areas in which the membrane can be applied the same day.

## Coverage

Approximately  $250-300 \, \mathrm{ft^2/gal} \, (23-28 \, \mathrm{m^2/L})$  on glass-mat faced gypsum sheathing such as DensGlass<sup>®</sup>Gold. Coverage rates may vary depending on substrate type, brand and roughness. Lower coverage per gallon will result in lower permeability. Do not apply more than one coat. For technical assistance, please contact your local GCP Representative.

## Drying

Allow PERM-A-BARRIER® Adhesive Primer to dry until surface becomes tacky. Drying times may vary depending on temperature and humidity conditions. The product is packaged "ready to use." Do not use any substance to thin this product. Apply membrane after primer is dried but surface is still tacky. Do not over prime or do not apply multiple coats.

## Cleanup

Wet PERM-A-BARRIER® Adhesive Primer may be removed using mineral spirits. For dry adhesive, citrus based cleaners may be used.

## gcpat.com | North America customer service: 1-866-333-3726

We hope the information here will be helpful. It is based on data and knowledge considered to be true and accurate, and is offered for consideration, investigation and verification by the user, but we do not warrant the results to be obtained. Please read all statements, recommendations, and suggestions in conjunction with our conditions of sale, which apply to all goods supplied by us. No statement, recommendation, or suggestion is intended for any use that would infringe any patent, copyright, or other third party right.

PERM-A-BARRIER is a trademark, which may be registered in the United States and/or other countries, of GCP Applied Technologies Inc. DensGlass Gold is a registered trademark of Georgia-Pacific Corporation. This trademark list has been compiled using available published information as of the publication date and may not accurately reflect current trademark ownership or status.

© Copyright 2018 GCP Applied Technologies Inc. All rights reserved

GCP Applied Technologies Inc., 2325 Lakeview Parkway, Suite 450, Alpharetta, GA 30009, USA

GCP Canada, Inc., 294 Clements Road, West, Ajax, Ontario, Canada L1S 3C6

This document is only current as of the last updated date stated below and is valid only for use in the United States. It is important that you always refer to the currently available information at the URL below to provide the most current product information at the time of use. Additional literature such as Contractor Manuals, Technical Bulletins, Detail Drawings and detailing recommendations and other relevant documents are also available on www.gaptac.com. Information found on other websites must not be relied upon, as they may not be up-to-date or applicable to the conditions in your location and we do not accept any responsibility for their content. If there are any conflicts or if you need more information, please contact GCP Customer Service.



# PERM-A-BARRIER® WB Primer Data Sheet

Water-based primer for use with Perm-A-Barrier Flashings, Detail Membrane and Wall Membrane

## **Product Description**

PERM-A-BARRIER® WB Primer is a water-based primer which imparts an aggressive, high tack finish on the treated substrate. It is specifically designed to facilitate tenacious adhesion of PERM-A-BARRIER® Flashings, PERM-A-BARRIER® Detail Membrane and PERM-A-BARRIER® Wall Membrane to various substrate including glass-mat faced gypsum sheathing. Refer to Technical Letter 2, Substrate Preparation for Application of PERM-A-BARRIER® Products to Glass-Mat Faced Gypsum Sheathing for priming requirements on specific glass-mat faced sheathing products.

## **Product Advantages**

- Excellent adhesion—bonds to substrate and binds dust
- Aggressive tack—provides a tenacious bond to difficult substrates such as DensGlass Gold and other glass faced wall boards
- Fast drying—increased flexibility for application schedule
- Fast and easy application—by brush or roller
- VOC compliant—water-based, contains no hazardous or flammable solvents
- Low odor—no noxious fumes

## Use

PERM-A-BARRIER® WB Primer can be used at 25 °F (-4 °C) or above. It will freeze at 21 °F (-7 °C) and can no longer be used after it freezes.

## Availability

PERM-A-BARRIER® WB Primer is available in 1 gallon jugs and 5 gallon plastic pails.

## Installation

## Safety, Storage and Handling Information

PERM-A-BARRIER® WB Primer is nonflammable. SDS (Safety Data Sheet) are available at gcpat.com and users should acquaint themselves with this information. Carefully read detailed precaution statements on product labels and the SDS before use

Store above freezing 32 °F (0 °C).

The VOC (Volatile Organic Compound) content is 10 g/L and it meets the U.S. EPA Volatile Organic Compound Emission Standard for Architectural Coatings.



Architectural and industrial maintenance regulations limit the VOC content in products classified as architectural coatings. Refer to Technical Letters at gcpat.com for the most current list of allowable limits.

## **Application**

Apply primer in dry weather with ambient and substrate temperatures above 25 °F (-4 °C). Surface must be dry and clean.

## **Surface Preparation**

All surfaces must be free from frost, dirt, grease, oil or other contaminants. Failure to remove excessive dust may result in compromised adhesion of the membrane.

In cooler or humid conditions, priming may be done in advance. If primed surface is exposed for more than 7 days, or if significant dust or dirt accumulates on the surface, re-prime with a thin coat of PERM-A-BARRIER<sup>®</sup> WB Primer.

## Roller Technique

Synthetic, 1/2 in. (13 mm), nap rollers have been found to be very successful for the application of PERM-A-BARRIER® WB Primer. A moderately thick coating should be applied and rolled out evenly (see coverage below). A properly applied coating will have uniform coverage and leave a tacky finish to the surface when dry.

## Coverage

250-350 ft<sup>2</sup> /gal (6.0-8.0 m<sup>2</sup> /L)

## **Drying Time**

To be effective, the PERM-A-BARRIER® WB Primer needs to fully dry. Drying time of the material is dependent upon many factors including temperature, humidity, wind, sunlight and coverage rate. The drying time could vary from as little as 15 min. (warm and windy) to 3 hours (cold and no wind), depending upon the weather condition. The following are quidelines for dry time at various temperatures:

- 90 °F (32 °C) or greater: 45 min.-1 hr
- 50 °F (10 °C) to 90 °F (32 °C): 1–3 hrs
- Less than 50 °F (10 °C): 3 hrs +

The product is packaged "ready to use." Do not use any substance to thin this product.



## gcpat.com | North America customer service: 1-866-333-3726

We hope the information here will be helpful. It is based on data and knowledge considered to be true and accurate, and is offered for consideration, investigation and verification by the user, but we do not warrant the results to be obtained. Please read all statements, recommendations, and suggestions in conjunction with our conditions of sale, which apply to all goods supplied by us. No statement, recommendation, or suggestion is intended for any use that would infringe any patent, copyright, or other third party right.

PERM-A-BARRIER is a trademark, which may be registered in the United States and/or other countries, of GCP Applied Technologies Inc. This trademark list has been compiled using available published information as of the publication date and may not accurately reflect current trademark ownership or status.

GCP Applied Technologies Inc., 2325 Lakeview Parkway, Suite 450, Alpharetta, GA 30009, USA

GCP Canada, Inc., 294 Clements Road, West, Ajax, Ontario, Canada L1S 3C6

This document is only current as of the last updated date stated below and is valid only for use in the United States. It is important that you always refer to the currently available information at the URL below to provide the most current product information at the time of use. Additional literature such as Contractor Manuals, Technical Bulletins, Detail Drawings and detailing recommendations and other relevant documents are also available on www.gcpat.com. Information found on other websites must not be relied upon, as they may not be up-to-date or applicable to the conditions in your location and we do not accept any responsibility for their content. If there are any conflicts or if you need more information, please contact GCP Customer Service.

Last Updated: 2022-12-08

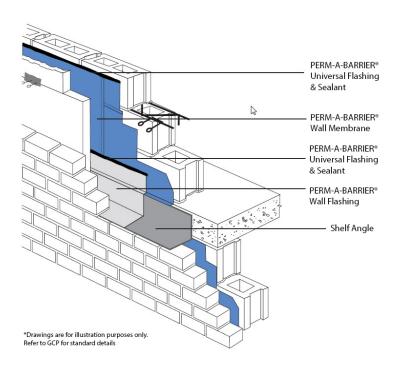


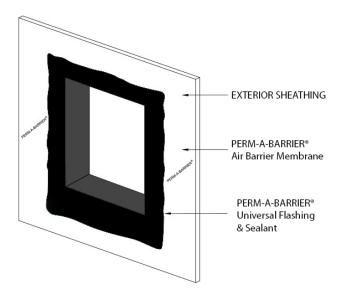
# PERM-A-BARRIER® Universal Flashing & Sealant Data Sheet

PAB Universal Flashing & Sealant is designed for a variety of uses with GCP's air and weather barrier systems.

## **Product Description**

PERM-A-BARRIER® Universal Flashing & Sealant is designed for a variety of uses with GCP's air and weather barrier systems.





\*Drawings are for illustration purposes only. Refer to GCP for standard details

## Uses

PERM-A-BARRIER® Universal Flashing & Sealant is ideally suited for the following uses:

- Sealing of finished terminations, edges of patches and overlaps in detail areas
- Sealing penetrations through GCP air and weather barrier systems, such as plumbing or ductwork
- As a sheathing joint treatment for GCP fluid-applied air and weather barrier membranes
- Provides flashing at window and door rough openings
- Counter flashes waterproofing and air barrier membranes
- For AMMA 714-19, Level 3 compliant Liquid Flashing.

## **Product Advantages**

- Asphalt Compatible
- No primer fast and easy application with minimum surface preparation
- No staining or residue rundown
- High movement capability
- Adhesion Strong adhesion to common construction substrates, such as wood, block, concrete, OSB, glass mat sheathing, metal, vinyl and PVC
- Compatibility Compatible with most GCP air and weather barrier systems



## **Application Procedures**

## Safety, Storage and Handling Information

Users must read and understand the product label and Safety Data Sheets (SDS's) for each system component before use. All users should acquaint themselves with this information prior to working with the material. Carefully read detailed precaution statements on the product labels and SDS's before use. The most current SDS's can be obtained from the GCP web site at gcpat.com.

PERM-A-BARRIER® Universal Flashing & Sealant is available in 20 fl oz (0.59 L) sausages and has a shelf life of 12 months from the date of manufacture when stored in the original unopened sausages between 40°F (4°C) and 80°F (27°C).

The Volatile Organic Compound (VOC) content is <20 g/L.

## **Surface Preparation**

All surfaces must be clean, dry and free from dirt, grease oil, dust or other contaminants. PAB Universal Flashing & Sealant may be applied at temperatures 20°F (-6.67°C) and above.

Curing Time: PERM-A-BARRIER® Universal Flashing & Sealant is a moisture cure sealant. Ambient air at 50% relative humidity and at 73°F, Silyl

Modified Polyether sealants will generally skin in less than one hour and cure 1/16 of an inch per day. Lower temperature and lower relative humidity will significantly increase the skin time and cure time.

## **Product Application**

Apply PERM-A-BARRIER<sup>®</sup> Universal Flashing & Sealant with a caulking or sausage gun. When used as a seal for finished terminations, edges of patches and overlaps in detail areas, level the bead with a trowel to a minimum 0.125 in. (3 mm) thickness and 0.5 in. (13 mm) to 1 in. (25 mm) width.

When sealing penetrations, apply a 1 in. (25 mm) fillet to the base of the penetration and overlap onto the GCP air and weather barrier material and penetrant a minimum of 2.5 in. (64 mm).

When used to treat sheathing joints for GCP fluid-applied air and weather barrier membranes, completely fill the sheathing joint with sealant and then install a scratch coat of sealant with a margin trowel or similar onto the face of the sheathing approximately 1 in. (25 mm) on each side of the sheathing joint. Once the sealant is tack free, the fluid applied membrane may be applied, refer to the applicable product data sheets for detailed application instructions.

When used to treat rough opening of window/door penetrations, apply continuously at a minimum thickness of 25 mils, extended a minimum of 3" onto the surrounding wall surface.

## Cleaning

Clean tools and equipment with mineral spirits. Mineral spirits is a combustible liquid and should be used only in accordance with the mineral spirits manufacturer's safety recommendations. Do not use solvents to clean hands or skin.



## Limitations

PERM-A-BARRIER® Universal Flashing & Sealant should not be used in the following applications:

- PERM-A-BARRIER® Universal Flashing & Sealant has a maximum in-service temperature of 176° F (80°C).
- As a sealant over PERM-A-BARRIER® VPS 30.
- Not for use with building materials that bleed oils, plasticizers or solvents
- Firestopping applications
- Below grade

## Supply

PROPERTY	TYPICAL VALUE
Color	Black
Tack Free Time or skin time	1-2 hours
Cure Time	7-14 days*
Full Adhesion	7-14 days*

Typical cured properties after 7 days cure at 77°F (25°C), 50% R.H.

Lower relative humidity and temperature will significantly extend the curing time.

PROPERTY	TYPICAL VALUE	TEST METHOD
Hardness (Shore A)	>35	ASTM C661
Elongation	>600%	ASTM D412
Ultimate Tensile Strength	150 psi	ASTM D412
Modulus @ 100% Elongation	50 psi	ASTM D412
Elastomeric Joint Sealants	Class 50	ASTM C920
Water Vapor Permeance	15 perms	ASTM E 96B1
Water Penetration Around Nails	Pass	ASTM D 1970 section 7.9/AAMA 714-19
Crack Bridging Ability	Category I, Pass,	ASTM C 1305/AAMA 714 section 5.6

#### Footnotes:

1. Tested at 10-12mils thick

<sup>\*</sup>Curing and full adhesion time will vary depending on temperature and humidity. lower temperature and humidity can significantly increase the curing time.



## gcpat.com | North America Customer Service: +1 (877) 423 6491

recommendations, and suggestions in conjunction with our conditions of sale, which apply to all goods supplied by us. No statement, recommendation, or suggestion is intended for any use that would infringe any patent, copyright, or other third party right.

PERM-A-BARRIER and BITUTHENE are trademarks, which may be registered in the United States and/or other countries, of GCP Applied Technologies Inc. This trademark list has been compiled using available published information as of the publication date and may not accurately reflect current trademark ownership or status.

© Copyright 2018 GCP Applied Technologies Inc. All rights reserved.

GCP Applied Technologies Inc., 2325 Lakeview Parkway, Suite 400, Alpharetta, GA 30009, USA

GCP Canada, Inc., 294 Clements Road, West, Ajax, Ontario, Canada L1S 3C6

This document is only current as of the last updated date stated below and is valid only for use in the United States. It is important that you always refer to the currently available information at the URL below to provide the most current product information at the time of use. Additional literature such as Contractor Manuals, Technical Bulletins, Detail Drawings and detailing recommendations and other relevant documents are also available on www.gcpat.com. Information found on other websites must not be relied upon, as they may not be up-to-date or applicable to the conditions in your location and we do not accept any responsibility for their content. If there are any conflicts or if you need more information, please contact GCP Customer Service.

Last Updated: 2023-05-15



Printing date 09/21/2016 Version Number 1.0 Reviewed on 09/21/2016

#### 1 Identification

#### **Product identifier**

Trade name: Perm-A-Barrier NPS

SDS ID Number: 2718

Relevant identified uses of the substance or mixture, and uses advised against

Waterproofing

Specialty construction product. Not intended for other uses

## Details of the supplier of the safety data sheet

#### Manufacturer/Supplier:

GCP Applied Technologies 62 Whittemore Avenue Cambridge, MA 02140 USA

GCP Canada, Inc. 294 Clements Road W. Ajax, Ontario L1S 3C6 Canada

#### **Information department:**

Environmental Health & Safety USA: +1-617-876-1400 (24 hours)

+1-800-354-5414 (8AM - 5PM) Not functional within Massachusetts

CAN: 1-905-683-8561 (24 hours) Email address: msds.gcp@gcpat.com

Transport Emergency: Chemtrec +1-800-424-9300 (24 hours)

## 2 Hazard(s) identification

#### Classification of the substance or mixture

The product is not classified according to the Globally Harmonized System (GHS).

### Additional information:

SDS's are not required for finished articles. nevertheless, the following information is provided to assist with safe use.

#### **Label elements:**

Hazard pictograms Not applicable.

Not applicable.

**Hazard statements** Not applicable.

NFPA ratings (scale 0 - 4)



Health = 1 Fire = 1 Reactivity = 0

#### HMIS-ratings (scale 0 - 4)



Health = 1 Flammability = 1 Reactivity = 0

**Other hazards** Contact with residue from adhesive may cause eye and skin irritation.

### Results of PBT and vPvB assessment

**PBT:** Not applicable.

(Cont. on page 2)

■ USGHS ■

Printing date 09/21/2016 Version Number 1.0 Reviewed on 09/21/2016

Trade name: Perm-A-Barrier NPS

vPvB: Not applicable.

(Cont. from page 1)

## 3 Composition/information on ingredients

Chemical characterization: Mixture Hazardous components: Not applicable.

Additional information: Non-hazardous ingredients may be listed in Section 15; Right-To-Know disclosure.

## 4 First-aid measures

## **Description of first aid measures**

**General information:** Get medical advice/attention if you feel unwell.

After inhalation: No special measures required.

After skin contact: If skin irritation occurs, consult a doctor.

After eye contact:

Rinse cautiously with water for several minutes. If symptoms persist, consult a physician.

After swallowing:

Rinse mouth.

Do NOT induce vomiting.

#### **Information for doctor:**

Most important symptoms and effects, both acute and delayed No further relevant information available.

Indication of any immediate medical attention and special treatment needed No further relevant information available.

## 5 Fire-fighting measures

Special hazards arising from the substance or mixture No further relevant information available.

**Additional information** Collect contaminated fire fighting water separately. It must not enter the sewage system.

#### 6 Accidental release measures

## Personal precautions, protective equipment and emergency procedures

Wear protective equipment. Keep unprotected persons away.

Methods and material for containment and cleaning up: Pick up mechanically.

#### Reference to other sections

See Section 7 for information on safe handling.

See Section 8 for information on personal protection equipment.

See Section 13 for disposal information.

## 7 Handling and storage

## Handling:

## Precautions for safe handling

Avoid eye and skin contact with residue from adhesive.

(Cont. on page 3)

USGHS

(Cont. from page 2)

Printing date 09/21/2016 Version Number 1.0 Reviewed on 09/21/2016

#### Trade name: Perm-A-Barrier NPS

Wash thoroughly after handling.

Wash skin after handling.

Release liners are slippery. Remove from work area immediately after membrane application.

Membrane is slippery when wet or covered with frost.

Release liners may cause slip and trip hazards.

Do not eat, drink or smoke when using this product.

For professional use only. Keep out of children's reach.

## Information about protection against explosions and fires:

Removal of release liner may generate a static electrical discharge (spark).

## Conditions for safe storage, including any incompatibilities

#### Storage:

Information about storage in one common storage facility: No special measures required.

Further information about storage conditions: Keep receptacle tightly sealed.

**Specific end use(s)** No further relevant information available.

## 8 Exposure controls/personal protection

Additional information about design of technical systems: No further data; see item 7.

#### **Control parameters**

#### Components with limit values that require monitoring at the workplace:

The product does not contain any relevant quantities of materials with critical values that have to be monitored at the workplace.

Additional information: The lists that were valid during the creation were used as basis.

#### **Exposure controls**

### Personal protective equipment:

#### General protective and hygienic measures:

Avoid contact with the eyes and skin.

The usual precautionary measures for handling chemicals should be followed.

#### **Breathing equipment:**

Control exposure to ingredients with workplace control parameters if mentioned above. If no ingredients are listed, respiratory protection is generally not required.

If exposure limits are listed and may be exceeded, use approved respiratory protective equipment and filter type appropriate for the listed ingredients. (NIOSH, CEN, etc.).

Protection of hands: Gloves should be worn to prevent skin contact and should be impermeable and resistant to the product.

Material of gloves Gloves should be worn to prevent skin contact and should be impermeable and resistant to the product.

## **Eye protection:**



Safety glasses with side shield protection.

**Body protection:** Use personal protective equipment as required.

- USGHS

(Cont. on page 4)

Printing date 09/21/2016 Version Number 1.0 Reviewed on 09/21/2016

Trade name: Perm-A-Barrier NPS

(Cont. from page 3)

9 Physical and chemical properties		
Information on basic physical and chemical properties		
General Information Appearance: Form: Color: Odor: Odor threshold:	Solid According to product specification Characteristic Not determined.	
pH-value (~):	Not applicable.	
Change in condition Melting point/Melting range: Boiling point/Boiling range: Flash point:	Undetermined. Undetermined. Not applicable.	
Flammability (solid, gaseous):	Product is not flammable.	
Decomposition temperature: Auto igniting: Danger of explosion:	Not determined. Not determined. Product does not present an explosion hazard.	
Explosion limits: Lower: Upper: VOC Content (max):	Not determined. Not determined. Not determined.	
Vapor pressure: Density: (~) Relative density Vapor density Evaporation rate	Not applicable. 1.1 LBS/CF Not determined. Not applicable. Not applicable.	
Solubility in / Miscibility with Water:	Not miscible or difficult to mix.	
Partition coefficient (n-octanol/water): Not determined.		
Viscosity: Dynamic: Kinematic: Molecular weight	Not applicable. Not applicable. Not applicable.	
Other information	No further relevant information available.	

## 10 Stability and reactivity

**Reactivity** Stable under normal conditions.

**Chemical stability** 

Thermal decomposition: No decomposition if used according to specifications.

Possibility of hazardous reactions No dangerous reactions known.

Conditions to avoid No further relevant information available.

**Incompatible materials:** No further relevant information available.

Hazardous decomposition products: Carbon monoxide and carbon dioxide

**Additional information:** See section 7 for information on handling, storage and conditions to be avoided.

USGHS

(Cont. on page 5)

Printing date 09/21/2016 Version Number 1.0 Reviewed on 09/21/2016

Trade name: Perm-A-Barrier NPS

(Cont. from page 4)

## 11 Toxicological information

## **Information on toxicological effects**

Acute toxicity:

**Primary irritant effect:** 

on the skin: No irritating effect expected on the eye: No irritating effect expected inhalation: No irritating effect expected Additional toxicological information:

Carcinogenic categories

IARC (International Agency for Research on Cancer) Human Carcinogenicity:

Group 1- Positive, Group 2A- Probable, Group 2B- Possible, Group 3- Not Classifiable

None of the ingredients is listed.

NTP (National Toxicology Program)

K-Known to be carcinogenic, R-May reasonably be anticipated to be carcinogenic

None of the ingredients is listed.

OSHA-Ca (Occupational Safety & Health Administration)

None of the ingredients is listed.

## 12 Ecological information

## **Toxicity**

Aquatic toxicity: No further relevant information available.

Persistence and degradability No further relevant information available.

### **Behavior in environmental systems:**

Bioaccumulative potential No further relevant information available.

Mobility in soil No further relevant information available.

#### Additional ecological information:

**General notes:** Not known to be hazardous to water.

#### Results of PBT and vPvB assessment

**PBT:** Not applicable. **vPvB:** Not applicable.

Other adverse effects No further relevant information available.

## 13 Disposal considerations

Waste treatment methods Comply with Federal, State and local regulations.

#### **Recommendation:**



Must not be disposed of together with household garbage. Do not allow product to reach sewage system.

(Cont. on page 6)

**USGHS** 

Printing date 09/21/2016 Version Number 1.0 Reviewed on 09/21/2016

Trade name: Perm-A-Barrier NPS

(Cont. from page 5)

**Uncleaned packagings:** 

**Recommendation:** Disposal must be made according to official regulations.

Transport information	
UN-Number DOT, IMDG, IATA	Not applicable.
UN proper shipping name DOT, IMDG, IATA	Not applicable.
Transport hazard class(es)	
DOT, IMDG, IATA Class	Not applicable.
Packing group DOT, IMDG, IATA	Not applicable.
Environmental hazards: Marine pollutant:	No
Special precautions for user	Not applicable.
Transport/Additional informati	ion: Not classified as a dangerous good for transport by road, rail or air.
DOT Remarks:	Not Regulated.
UN "Model Regulation":	Not applicable.

## 15 Regulatory information

**SARA (Superfund Amendments and Reauthorization Act)** 

Section 302/304 (extremely hazardous substances):

None of the ingredients is listed.

Section 313 Reportable Ingredients (Chemicals present below reporting threshold are exempt):

None of the ingredients is listed.

SARA Section 312/Tier I & II Hazard Categories: None

**North America Chemical Inventory Status** 

TSCA (Toxic Substances Control Act - United States):

All ingredients are listed or exempt from listing unless otherwise noted below.

**CEPA (Canadian DSL):** 

All ingredients are listed or exempt from listing unless otherwise noted below.

California Proposition 65

Chemicals known to cause cancer:

None of the ingredients is listed.

Chemicals known to cause reproductive toxicity for females:

None of the ingredients is listed.

Chemicals known to cause reproductive toxicity for males:

None of the ingredients is listed.

Chemicals known to cause developmental toxicity:

None of the ingredients is listed.

(Cont. on page 7

- USGHS

Printing date 09/21/2016 Version Number 1.0 Reviewed on 09/21/2016

Trade name: Perm-A-Barrier NPS

(Cont. from page 6)

#### **Carcinogenicity Categories**

**EPA** (Environmental Protection Agency)

None of the ingredients is listed.

TLV-ACGIH (THE American Conference of Governmental Industrial Hygienists)

Human Carcinogen - A1 Confirmed, A2 Suspected, A3 Unknown Relevance, A4 Not Classifiable

None of the ingredients is listed.

NIOSH-Cancer (National Institute for Occupational Safety and Health)

None of the ingredients is listed.

Volatile Organic Compounds (VOC) reported per the Emission Standards.

If no g/L value is provided this product is not subject to above standard.

#### 16 Other information

The data included herein are presented in accordance with various environment, health and safety regulations. It is the responsibility of a recipient of the data to remain currently informed on chemical hazard information, to design and update its own program and to comply with all national, federal, state and local laws and regulations applicable to safety, occupational health, right-to-know and environmental protection.

#### **Department issuing SDS:**

GCP Applied Technologies 62 Whittemore Avenue Cambridge, MA 02140 USA USA: +1-617-876-1400 (24 hours)

+1-800-354-5414

Date of preparation / last revision 09/21/2016 / -

The first date of preparation 09/19/2016

Number of revision times and the latest revision date 1.0 / 09/21/2016

USGHS



Printing date 05/30/2018 Version Number 1.0 Reviewed on 05/30/2018

#### 1 Identification

#### **Product identifier**

Trade name: Perm A Barrier NPS Detail Membrane

SDS ID Number: 2916

## Relevant identified uses of the substance or mixture, and uses advised against:

Waterproofing

Specialty construction product. Not intended for other uses.

## Details of the supplier of the safety data sheet

#### Manufacturer/Supplier:

GCP Applied Technologies 62 Whittemore Avenue Cambridge, MA 02140 USA

GCP Canada, Inc. 294 Clements Road W.

Ajax, Ontario L1S 3C6 Canada

#### **Information department:**

Environmental Health & Safety USA: +1-617-876-1400 (24 hours)

+1-800-354-5414 (8AM - 5PM) Not functional within Massachusetts

CAN: 1-905-683-8561 (24 hours) Email address: msds.gcp@gcpat.com

Transport Emergency: Chemtrec +1-800-424-9300 (24 hours)

## 2 Hazard(s) identification

#### Classification of the substance or mixture

The product is not classified, according to the Globally Harmonized System (GHS).

### Additional information:

SDS's are not required for finished articles. nevertheless, the following information is provided to assist with safe use.

#### **Label elements:**

Hazard pictograms Not applicable.

Not applicable.

**Hazard statements** Not applicable.

NFPA ratings (scale 0 - 4)



 $\begin{aligned} & Health = 1 \\ & Fire = 0 \\ & Reactivity = 0 \end{aligned}$ 

#### HMIS-ratings (scale 0 - 4)



 $\begin{aligned} & Health = 1 \\ & Flammability = 0 \\ & Reactivity = 0 \end{aligned}$ 

Other hazards Contact with residue from adhesive may cause eye and skin irritation.

### Results of PBT and vPvB assessment

**PBT:** Not applicable.

(Cont. on page 2)

■ USGHS ■

Printing date 05/30/2018 Version Number 1.0 Reviewed on 05/30/2018

Trade name: Perm A Barrier NPS Detail Membrane

**vPvB:** Not applicable.

(Cont. from page 1)

# 3 Composition/information on ingredients

Chemical characterization: Mixture Hazardous components: Not applicable.

Additional information: Non-hazardous ingredients may be listed in Section 15; Right-To-Know disclosure.

# 4 First-aid measures

# **Description of first aid measures**

General information: Get medical advice/attention if you feel unwell.

After inhalation: No special measures required.

After skin contact: If skin irritation occurs, consult a doctor.

After eye contact:

Rinse cautiously with water for several minutes. If symptoms persist, consult a physician.

After swallowing:

Rinse mouth.

Do NOT induce vomiting.

#### **Information for doctor:**

Most important symptoms and effects, both acute and delayed No further relevant information available.

Indication of any immediate medical attention and special treatment needed No further relevant information available.

# **5 Fire-fighting measures**

Special hazards arising from the substance or mixture No further relevant information available.

**Additional information** Collect contaminated fire fighting water separately. It must not enter the sewage system.

# 6 Accidental release measures

# Personal precautions, protective equipment and emergency procedures

Wear protective equipment. Keep unprotected persons away.

Methods and material for containment and cleaning up: Pick up mechanically.

#### Reference to other sections

See Section 7 for information on safe handling.

See Section 8 for information on personal protection equipment.

See Section 13 for disposal information.

# 7 Handling and storage

### **Handling:**

### Precautions for safe handling

Avoid eye and skin contact with residue from adhesive.

(Cont. on page 3)

Printing date 05/30/2018 Version Number 1.0 Reviewed on 05/30/2018

#### Trade name: Perm A Barrier NPS Detail Membrane

(Cont. from page 2)

Wash thoroughly after handling.

Wash skin after handling.

Release liners are slippery. Remove from work area immediately after membrane application.

Membrane is slippery when wet or covered with frost.

Release liners may cause slip and trip hazards.

Do not eat, drink or smoke when using this product.

For professional use only. Keep out of children's reach.

#### Information about protection against explosions and fires:

Removal of release liner may generate a static electrical discharge (spark).

### Conditions for safe storage, including any incompatibilities

#### **Storage:**

Information about storage in one common storage facility: No special measures required.

Further information about storage conditions: Keep receptacle tightly sealed.

**Specific end use(s)** No further relevant information available.

# 8 Exposure controls/personal protection

Additional information about design of technical systems: No further data; see item 7.

#### **Control parameters**

#### Components with limit values that require monitoring at the workplace:

The product does not contain any relevant quantities of materials with critical values that have to be monitored at the workplace.

**Additional information:** The lists that were valid during the creation were used as basis.

#### **Exposure controls**

### Personal protective equipment:

#### General protective and hygienic measures:

Avoid contact with the eyes and skin.

The usual precautionary measures for handling chemicals should be followed.

#### **Breathing equipment:**

Control exposure to ingredients with workplace control parameters if mentioned above. If no ingredients are listed, respiratory protection is generally not required.

If exposure limits are listed and may be exceeded, use approved respiratory protective equipment and filter type appropriate for the listed ingredients. (NIOSH, CEN, etc.).

Protection of hands: Gloves should be worn to prevent skin contact and should be impermeable and resistant to the product.

Material of gloves Gloves should be worn to prevent skin contact and should be impermeable and resistant to the product.

# Eye protection:



Safety glasses with side shield protection.

**Body protection:** Use personal protective equipment as required.

- USGHS

(Cont. on page 4)

Printing date 05/30/2018 Version Number 1.0 Reviewed on 05/30/2018

Trade name: Perm A Barrier NPS Detail Membrane

(Cont. from page 3)

9 Physical and chemical properties		
Information on basic physical and chemical properties		
General Information Appearance: Form: Color: Odor: Odor threshold:	Solid According to product specification Characteristic Not determined.	
pH-value (~):	Not applicable.	
Change in condition Melting point/Melting range: Boiling point/Boiling range: Flash point:	Undetermined. Undetermined. Not applicable.	
Flammability (solid, gaseous):	Product is not flammable.	
Ignition temperature:	Undetermined.	
Decomposition temperature: Auto igniting: Danger of explosion:	Not determined. Not determined. Product does not present an explosion hazard.	
Explosion limits: Lower: Upper: VOC Content (max):	Not determined. Not determined. Not determined.	
Vapor pressure: Density: (~) Relative density Vapor density Evaporation rate	Not applicable. 1.1 LBS/CF Not determined. Not applicable. Not applicable.	
Solubility in / Miscibility with Water:	Not miscible or difficult to mix.	
Partition coefficient (n-octanol/water	r): Not determined.	
Viscosity: Dynamic: Kinematic: Molecular weight	Not applicable. Not applicable. Not applicable.	
Other information	No further relevant information available.	

# 10 Stability and reactivity

Reactivity Stable under normal conditions.

**Chemical stability** 

Thermal decomposition: No decomposition if used according to specifications.

Possibility of hazardous reactions No dangerous reactions known.

Conditions to avoid No further relevant information available.

**Incompatible materials:** No further relevant information available.

Hazardous decomposition products: Carbon monoxide and carbon dioxide

**Additional information:** See section 7 for information on handling, storage and conditions to be avoided.

USGHS

(Cont. on page 5)

Printing date 05/30/2018 Version Number 1.0 Reviewed on 05/30/2018

Trade name: Perm A Barrier NPS Detail Membrane

(Cont. from page 4)

# 11 Toxicological information

### **Information on toxicological effects**

Acute toxicity:

**Primary irritant effect:** 

on the skin: No irritating effect expected on the eye: No irritating effect expected inhalation: No irritating effect expected Additional toxicological information:

Carcinogenic categories

IARC (International Agency for Research on Cancer) Human Carcinogenicity:

Group 1- Positive, Group 2A- Probable, Group 2B- Possible, Group 3- Not Classifiable

None of the ingredients is listed.

NTP (National Toxicology Program)

K-Known to be carcinogenic, R-May reasonably be anticipated to be carcinogenic

None of the ingredients is listed.

# OSHA-Ca (Occupational Safety & Health Administration)

None of the ingredients is listed.

# 12 Ecological information

### **Toxicity**

Aquatic toxicity: No further relevant information available.

Persistence and degradability No further relevant information available.

#### **Behavior in environmental systems:**

Bioaccumulative potential No further relevant information available.

Mobility in soil No further relevant information available.

### Additional ecological information:

General notes: Not known to be hazardous to water.

#### Results of PBT and vPvB assessment

**PBT:** Not applicable. **vPvB:** Not applicable.

Other adverse effects No further relevant information available.

# 13 Disposal considerations

### **Disposal methods:**

Consult all regulations (federal, state, provincial, local) or a qualified waste disposal firm when characterizing product for disposal. Dispose of waste in accordance with all applicable regulations.

#### **Recommendation:**



Must not be disposed of together with household garbage. Do not allow product to reach sewage system.

(Cont. on page 6)

Printing date 05/30/2018 Version Number 1.0 Reviewed on 05/30/2018

Trade name: Perm A Barrier NPS Detail Membrane

(Cont. from page 5)

**Uncleaned packagings:** 

**Recommendation:** Dispose of contents/container in accordance with local/regional/national/international regulations.

14 Transport information	
UN-Number DOT, IMDG, IATA	Not applicable.
UN proper shipping name DOT, IMDG, IATA	Not applicable.
Transport hazard class(es)	
DOT, IMDG, IATA Class	Not applicable.
Packing group DOT, IMDG, IATA	Not applicable.
Environmental hazards: Marine pollutant:	No
Special precautions for user	Not applicable.
Transport/Additional information	on: Not classified as a dangerous good for transport by road, rail or air.
DOT Remarks:	Not Regulated.
UN "Model Regulation":	Not applicable.

1 - 1			
15 Re	2111211		
		~ <del>_</del>	 

SARA (Superfund Amendments and Reauthorization Act)

Section 302/304 (extremely hazardous substances):

None of the ingredients is listed.

Section 313 Reportable Ingredients (Chemicals present below reporting threshold are exempt):

None of the ingredients is listed.

SARA Section 312/Tier I & II Hazard Categories: None

**North America Chemical Inventory Status** 

TSCA (Toxic Substances Control Act - United States):

All ingredients are listed or exempt from listing unless otherwise noted below.

**CEPA (Canadian DSL):** 

All ingredients are listed or exempt from listing unless otherwise noted below.

California Proposition 65: (Substances <0.1% unless noted in Section 3)

Chemicals known to cause cancer:

Extracts (petroleum), heavy paraffinic distillate solvent

Polycyclic Aromatic Hydrocarbons

Chemicals known to cause reproductive toxicity for females:

None of the ingredients is listed.

Chemicals known to cause reproductive toxicity for males:

None of the ingredients is listed.

Chemicals known to cause developmental toxicity:

None of the ingredients is listed.

(Cont. on page 7)

Printing date 05/30/2018 Version Number 1.0 Reviewed on 05/30/2018

Trade name: Perm A Barrier NPS Detail Membrane

(Cont. from page 6)

### **Carcinogenicity Categories**

TLV-ACGIH (THE American Conference of Governmental Industrial Hygienists)

Human Carcinogen - A1 Confirmed, A2 Suspected, A3 Unknown Relevance, A4 Not Classifiable

None of the ingredients is listed.

NIOSH-Cancer (National Institute for Occupational Safety and Health)

None of the ingredients is listed.

Volatile Organic Compounds (VOC) reported per the Emission Standards.

If no g/L value is provided this product is not subject to above standard.

# 16 Other information

The data included herein are presented in accordance with various environment, health and safety regulations. It is the responsibility of a recipient of the data to remain currently informed on chemical hazard information, to design and update its own program and to comply with all national, federal, state and local laws and regulations applicable to safety, occupational health, right-to-know and environmental protection.

### **Department issuing SDS:**

GCP Applied Technologies 62 Whittemore Avenue Cambridge, MA 02140 USA USA: +1-617-876-1400 (24 hours) +1-800-354-5414

Date of preparation / last revision 05/30/2018 / -

The first date of preparation 05/30/2018

Number of revision times and the latest revision date 1.0 / 05/30/2018



Printing date 12/06/2016 Version Number 1.0 Reviewed on 12/06/2016

#### 1 Identification

#### **Product identifier**

Trade name: Perm-A-Barrier Wall Flashing

SDS ID Number: 2757

Relevant identified uses of the substance or mixture, and uses advised against

Waterproofing

Specialty construction product. Not intended for other uses

# Details of the supplier of the safety data sheet

#### Manufacturer/Supplier:

GCP Applied Technologies 62 Whittemore Avenue Cambridge, MA 02140 USA

GCP Canada, Inc. 294 Clements Road W. Ajax, Ontario L1S 3C6 Canada

#### **Information department:**

Environmental Health & Safety USA: +1-617-876-1400 (24 hours)

+1-800-354-5414 (8AM - 5PM) Not functional within Massachusetts

CAN: 1-905-683-8561 (24 hours) Email address: msds.gcp@gcpat.com

Transport Emergency: Chemtrec +1-800-424-9300 (24 hours)

# 2 Hazard(s) identification

#### Classification of the substance or mixture

The product is not classified according to the Globally Harmonized System (GHS).

### Additional information:

SDS's are not required for finished articles. nevertheless, the following information is provided to assist with safe use.

#### **Label elements:**

Hazard pictograms Not applicable.

Not applicable.

**Hazard statements** Not applicable.

NFPA ratings (scale 0 - 4)



 $\begin{aligned} & Health = 1 \\ & Fire = 0 \\ & Reactivity = 0 \end{aligned}$ 

#### HMIS-ratings (scale 0 - 4)



 $\begin{aligned} & Health = 1 \\ & Flammability = 0 \\ & Reactivity = 0 \end{aligned}$ 

**Other hazards** Contact with residue from adhesive may cause eye and skin irritation.

Results of PBT and vPvB assessment

**PBT:** Not applicable.

(Cont. on page 2)

■ USGHS ■

Printing date 12/06/2016 Version Number 1.0 Reviewed on 12/06/2016

Trade name: Perm-A-Barrier Wall Flashing

vPvB: Not applicable.

(Cont. from page 1)

# 3 Composition/information on ingredients

Chemical characterization: Mixture Hazardous components: Not applicable.

Additional information: Non-hazardous ingredients may be listed in Section 15; Right-To-Know disclosure.

# 4 First-aid measures

# **Description of first aid measures**

**General information:** Get medical advice/attention if you feel unwell.

After inhalation: No special measures required.

After skin contact: If skin irritation occurs, consult a doctor.

After eye contact:

Rinse cautiously with water for several minutes. If symptoms persist, consult a physician.

After swallowing:

Rinse mouth.

Do NOT induce vomiting.

#### **Information for doctor:**

Most important symptoms and effects, both acute and delayed No further relevant information available.

Indication of any immediate medical attention and special treatment needed No further relevant information available.

# 5 Fire-fighting measures

Special hazards arising from the substance or mixture No further relevant information available.

**Additional information** Collect contaminated fire fighting water separately. It must not enter the sewage system.

### 6 Accidental release measures

# Personal precautions, protective equipment and emergency procedures

Wear protective equipment. Keep unprotected persons away.

Methods and material for containment and cleaning up: Pick up mechanically.

#### Reference to other sections

See Section 7 for information on safe handling.

See Section 8 for information on personal protection equipment.

See Section 13 for disposal information.

# 7 Handling and storage

### Handling:

#### **Precautions for safe handling**

Avoid eye and skin contact with residue from adhesive.

(Cont. on page 3)

(Cont. from page 2)

Printing date 12/06/2016 Version Number 1.0 Reviewed on 12/06/2016

### Trade name: Perm-A-Barrier Wall Flashing

Wash thoroughly after handling.

Wash skin after handling.

Release liners are slippery. Remove from work area immediately after membrane application.

Membrane is slippery when wet or covered with frost.

Release liners may cause slip and trip hazards.

Do not eat, drink or smoke when using this product.

For professional use only. Keep out of children's reach.

### Information about protection against explosions and fires:

Removal of release liner may generate a static electrical discharge (spark).

### Conditions for safe storage, including any incompatibilities

#### **Storage:**

Information about storage in one common storage facility: No special measures required.

Further information about storage conditions: Keep receptacle tightly sealed.

**Specific end use(s)** No further relevant information available.

### 8 Exposure controls/personal protection

Additional information about design of technical systems: No further data; see item 7.

#### **Control parameters**

#### Components with limit values that require monitoring at the workplace:

The product does not contain any relevant quantities of materials with critical values that have to be monitored at the workplace.

**Additional information:** The lists that were valid during the creation were used as basis.

#### **Exposure controls**

### Personal protective equipment:

#### General protective and hygienic measures:

Avoid contact with the eyes and skin.

The usual precautionary measures for handling chemicals should be followed.

#### **Breathing equipment:**

Control exposure to ingredients with workplace control parameters if mentioned above. If no ingredients are listed, respiratory protection is generally not required.

If exposure limits are listed and may be exceeded, use approved respiratory protective equipment and filter type appropriate for the listed ingredients. (NIOSH, CEN, etc.).

Protection of hands: Gloves should be worn to prevent skin contact and should be impermeable and resistant to the product.

Material of gloves Gloves should be worn to prevent skin contact and should be impermeable and resistant to the product.

# Eye protection:



Safety glasses with side shield protection.

**Body protection:** Use personal protective equipment as required.

USGHS

(Cont. on page 4)

Printing date 12/06/2016 Version Number 1.0 Reviewed on 12/06/2016

Trade name: Perm-A-Barrier Wall Flashing

(Cont. from page 3)

9 Physical and chemical properties		
Information on basic physical and chemical properties		
General Information Appearance: Form: Color: Odor: Odor threshold:	Solid According to product specification Characteristic Not determined.	
pH-value (~):	Not applicable.	
Change in condition Melting point/Melting range: Boiling point/Boiling range: Flash point:	Undetermined. Undetermined. Not applicable.	
Flammability (solid, gaseous):	Product is not flammable.	
Decomposition temperature: Auto igniting: Danger of explosion:	Not determined. Not determined. Product does not present an explosion hazard.	
Explosion limits: Lower: Upper: VOC Content (max):	Not determined. Not determined. Not determined.	
Vapor pressure: Density: (~) Relative density Vapor density Evaporation rate	Not applicable. 1.1 LBS/CF Not determined. Not applicable. Not applicable.	
Solubility in / Miscibility with Water:	Not miscible or difficult to mix.	
Partition coefficient (n-octanol/water): Not determined.		
Viscosity: Dynamic: Kinematic: Molecular weight	Not applicable. Not applicable. Not applicable.	
Other information	No further relevant information available.	

# 10 Stability and reactivity

**Reactivity** Stable under normal conditions.

Chemical stability

Thermal decomposition: No decomposition if used according to specifications.

Possibility of hazardous reactions No dangerous reactions known.

Conditions to avoid No further relevant information available.

**Incompatible materials:** No further relevant information available.

Hazardous decomposition products: Carbon monoxide and carbon dioxide

Additional information: See section 7 for information on handling, storage and conditions to be avoided.

USGHS

(Cont. on page 5)

Printing date 12/06/2016 Version Number 1.0 Reviewed on 12/06/2016

Trade name: Perm-A-Barrier Wall Flashing

(Cont. from page 4)

# 11 Toxicological information

# Information on toxicological effects

Acute toxicity:

**Primary irritant effect:** 

on the skin: No irritating effect expected on the eye: No irritating effect expected inhalation: No irritating effect expected Additional toxicological information:

Carcinogenic categories

IARC (International Agency for Research on Cancer) Human Carcinogenicity:

Group 1- Positive, Group 2A- Probable, Group 2B- Possible, Group 3- Not Classifiable

None of the ingredients is listed.

NTP (National Toxicology Program)

K-Known to be carcinogenic, R-May reasonably be anticipated to be carcinogenic

None of the ingredients is listed.

OSHA-Ca (Occupational Safety & Health Administration)

None of the ingredients is listed.

# 12 Ecological information

# **Toxicity**

Aquatic toxicity: No further relevant information available.

Persistence and degradability No further relevant information available.

### **Behavior in environmental systems:**

Bioaccumulative potential No further relevant information available.

Mobility in soil No further relevant information available.

### Additional ecological information:

General notes: Not known to be hazardous to water.

#### Results of PBT and vPvB assessment

**PBT:** Not applicable. **vPvB:** Not applicable.

Other adverse effects No further relevant information available.

# 13 Disposal considerations

Waste treatment methods Comply with Federal, State and local regulations.

#### **Recommendation:**



Must not be disposed of together with household garbage. Do not allow product to reach sewage system.

(Cont. on page 6)

- USGHS

Printing date 12/06/2016 Version Number 1.0 Reviewed on 12/06/2016

Trade name: Perm-A-Barrier Wall Flashing

(Cont. from page 5)

**Uncleaned packagings:** 

**Recommendation:** Disposal must be made according to official regulations.

14 Transport information	
UN-Number DOT, IMDG, IATA	Not applicable.
UN proper shipping name DOT, IMDG, IATA	Not applicable.
Transport hazard class(es)	
DOT, IMDG, IATA Class	Not applicable.
Packing group DOT, IMDG, IATA	Not applicable.
Environmental hazards: Marine pollutant:	No
Special precautions for user	Not applicable.
Transport/Additional informati	on: Not classified as a dangerous good for transport by road, rail or air.
DOT Remarks:	Not Regulated.
UN "Model Regulation":	Not applicable.

# 15 Regulatory information

SARA (Superfund Amendments and Reauthorization Act)

Section 302/304 (extremely hazardous substances):

None of the ingredients is listed.

Section 313 Reportable Ingredients (Chemicals present below reporting threshold are exempt):

None of the ingredients is listed.

SARA Section 312/Tier I & II Hazard Categories: None

**North America Chemical Inventory Status** 

TSCA (Toxic Substances Control Act - United States):

All ingredients are listed or exempt from listing unless otherwise noted below.

**CEPA (Canadian DSL):** 

All ingredients are listed or exempt from listing unless otherwise noted below.

California Proposition 65

Chemicals known to cause cancer:

Extracts (petroleum), heavy paraffinic distillate solvent

Polycyclic Aromatic Hydrocarbons

Chemicals known to cause reproductive toxicity for females:

None of the ingredients is listed.

Chemicals known to cause reproductive toxicity for males:

None of the ingredients is listed.

Chemicals known to cause developmental toxicity:

None of the ingredients is listed.

(Cont. on page 7)

Printing date 12/06/2016 Version Number 1.0 Reviewed on 12/06/2016

Trade name: Perm-A-Barrier Wall Flashing

(Cont. from page 6)

### **Carcinogenicity Categories**

EPA (Environmental Protection Agency)

None of the ingredients is listed.

TLV-ACGIH (THE American Conference of Governmental Industrial Hygienists)

Human Carcinogen - A1 Confirmed, A2 Suspected, A3 Unknown Relevance, A4 Not Classifiable

None of the ingredients is listed.

NIOSH-Cancer (National Institute for Occupational Safety and Health)

None of the ingredients is listed.

Volatile Organic Compounds (VOC) reported per the Emission Standards.

If no g/L value is provided this product is not subject to above standard.

### 16 Other information

The data included herein are presented in accordance with various environment, health and safety regulations. It is the responsibility of a recipient of the data to remain currently informed on chemical hazard information, to design and update its own program and to comply with all national, federal, state and local laws and regulations applicable to safety, occupational health, right-to-know and environmental protection.

### **Department issuing SDS:**

GCP Applied Technologies 62 Whittemore Avenue Cambridge, MA 02140 USA USA: +1-617-876-1400 (24 hours)

+1-800-354-5414

Date of preparation / last revision 12/06/2016 / -

The first date of preparation 12/05/2016

Number of revision times and the latest revision date 1.0 / 12/06/2016





Printing date 03/28/2018 Version Number 1.0 Reviewed on 03/28/2018

### 1 Identification

#### **Product identifier**

Trade name: Perm-A-Barrier Adhesive Primer

SDS ID Number: 2567

Relevant identified uses of the substance or mixture, and uses advised against:

Specialty construction product. Not intended for other uses.

### Details of the supplier of the safety data sheet

Manufacturer/Supplier: GCP Applied Technologies 62 Whittemore Avenue Cambridge, MA 02140 USA

GCP Canada, Inc. 294 Clements Road W. Ajax, Ontario L1S 3C6 Canada

#### **Information department:**

Environmental Health & Safety USA: +1-617-876-1400 (24 hours)

+1-800-354-5414 (8AM - 5PM) Not functional within Massachusetts

CAN: 1-905-683-8561 (24 hours) Email address: msds.gcp@gcpat.com

**Transport Emergency:** Chemtrec +1-800-424-9300 (24 hours)

### 2 Hazard(s) identification

#### Classification of the substance or mixture

Highly flammable liquid and vapor.

Harmful if swallowed.

Causes skin irritation.

Causes serious eye irritation.

May cause genetic defects.

May cause cancer.

Suspected of damaging fertility or the unborn child.

May cause drowsiness or dizziness.

May cause damage to organs through prolonged or repeated

exposure.

May be fatal if swallowed and enters airways.

**Label elements:** The product is classified and labeled according to the Globally Harmonized System (GHS)

#### Hazard pictograms







GHS02

GHS07

GHS08

Danger

#### **Hazard statements**

Highly flammable liquid and vapor.

(Cont. on page 2)

(Cont. from page 1)

### **Safety Data Sheet**

Version Number 1.0 **Printing date 03/28/2018** Reviewed on 03/28/2018

### Trade name: Perm-A-Barrier Adhesive Primer

Harmful if swallowed.

Causes skin irritation.

Causes serious eye irritation.

May cause genetic defects.

May cause cancer.

Suspected of damaging fertility or the unborn child.

May cause drowsiness or dizziness.

May cause damage to organs through prolonged or repeated exposure.

May be fatal if swallowed and enters airways.

#### **Precautionary statements**

Keep away from heat/sparks/open flames/hot surfaces. - No smoking.

Avoid breathing dust/fume/gas/mist/vapors/spray

Wear protective gloves/protective clothing/eye protection/face protection.

If swallowed: Immediately call a poison center/doctor.

If on skin (or hair): Take off immediately all contaminated clothing. Rinse skin with water/shower.

IF INHALED: Remove person to fresh air and keep comfortable for breathing.

If in eyes: Rinse cautiously with water for several minutes. Remove contact lenses, if present and easy to do. Continue rinsing. Rinse mouth.

Take off contaminated clothing and wash it before reuse.

If eye irritation persists: Get medical advice/attention.

# Hazard description: Flammable

NFPA ratings (scale 0 - 4)



Health = 3Fire = 3

Reactivity = 0

### HMIS-ratings (scale 0 - 4)



Health = \*3Flammability = 3Reactivity = 0

### Other hazards

#### Results of PBT and vPvB assessment

**PBT:** Not applicable. vPvB: Not applicable.

# 3 Composition/information on ingredients

#### **Chemical characterization: Mixture**

**Description:** Mixture of the hazardous substance(s) listed below with additional nonhazardous ingredients.

Hazardous	Hazardous components:		
79-20-9	methyl acetate	50-100%	
98-56-6	4-chloro-alpha,alpha,alpha-trifluorotoluene	10-20%	
110-54-3	n-Hexane	10-20%	
110-82-7	cyclohexane	5-10%	
142-82-5	Heptane	5-10%	
64742-89-8	Solvent naphtha (petroleum), light aliph.	5-10%	

Additional information: Non-hazardous ingredients may be listed in Section 15; Right-To-Know disclosure.

USGHS

(Cont. on page 3)

Printing date 03/28/2018 Version Number 1.0 Reviewed on 03/28/2018

Trade name: Perm-A-Barrier Adhesive Primer

(Cont. from page 2)

# 4 First-aid measures

# **Description of first aid measures**

General information: Get medical advice/attention if you feel unwell.

After inhalation:

Supply fresh air. If required, provide artificial respiration. Keep patient warm. Consult doctor if symptoms persist.

IF INHALED: Remove person to fresh air and keep comfortable for breathing.

#### After skin contact:

Immediately wash contaminated skin with soap or mild detergent and water. If this chemical soaks clothing, immediately remove clothing and wash skin.

**After eye contact:** Rinse cautiously with water for several minutes.

#### After swallowing:

Rinse mouth.

Do NOT induce vomiting.

Immediately call a doctor.

#### **Information for doctor:**

### Most important symptoms and effects, both acute and delayed

Harmful: may cause lung damage if swallowed.

Harmful if swallowed.

Irritating to eyes.

**Indication of any immediate medical attention and special treatment needed** No further relevant information available.

### 5 Fire-fighting measures

#### **Extinguishing media**

Suitable extinguishing agents: CO2, extinguishing powder or water spray. Fight larger fire with alcohol resistant foam.

For safety reasons unsuitable extinguishing agents: Water with full jet

### Special hazards arising from the substance or mixture

During heating or in case of fire poisonous gases are produced.

Combustion products may include toxic gases such as carbon monoxide and smoke.

### **Advice for firefighters**

Protective equipment: Wear personal protective equipment.

**Additional information** Collect contaminated fire fighting water separately. It must not enter the sewage system.

### 6 Accidental release measures

### Personal precautions, protective equipment and emergency procedures

Wear protective equipment. Keep unprotected persons away.

Use respiratory protective device against the effects of fumes/dust/aerosol.

**Environmental precautions:** Prevent seepage into sewage system, workpits and cellars.

### Methods and material for containment and cleaning up:

Dispose contaminated material as waste according to section 13 of the SDS.

(Cont. on page 4)

Printing date 03/28/2018 Version Number 1.0 Reviewed on 03/28/2018

Trade name: Perm-A-Barrier Adhesive Primer

(Cont. from page 3)

### Reference to other sections

See Section 7 for information on safe handling.

See Section 8 for information on personal protection equipment.

See Section 13 for disposal information.

# 7 Handling and storage

# Handling:

#### Precautions for safe handling

Prevent formation of aerosols.

Flammable mixtures with air can be formed in emptied containers. Do not puncture, cut, drill, heat or weld uncleaned drums.

Avoid contact with eyes.

#### Information about protection against explosions and fires:



Keep ignition sources away - Do not smoke.

Protect against electrostatic charges.

Use explosion-proof apparatus / fittings and spark-proof tools.

Empty containers may retain hazardous residue, both liquid and vapor.

Ensure good interior ventilation, especially at floor level. (Fumes are heavier than air).

# Conditions for safe storage, including any incompatibilities

#### Storage

Requirements to be met by storerooms and receptacles: Store in a cool location.

### Information about storage in one common storage facility:

Use only in explosion protected area.

Keep respiratorator available.

Further information about storage conditions: Keep receptacle tightly sealed.

**Specific end use(s)** No further relevant information available.

# 8 Exposure controls/personal protection

Additional information about design of technical systems: No further data; see item 7.

Control parameters Components with limit values that require monitoring at the workplace:		
79-20-9 methyl acetate		
PEL (USA) Long-term value: 610 mg/m³, 200 ppm		
REL (USA) Short-term value: 760 mg/m³, 250 ppm Long-term value: 610 mg/m³, 200 ppm		
TLV (USA) Short-term value: 757 mg/m³, 250 ppm Long-term value: 606 mg/m³, 200 ppm		
110-54-3 n-Hexane		
PEL (USA) Long-term value: 1800 mg/m³, 500 ppm		
REL (USA) Long-term value: 180 mg/m³, 50 ppm		
	(Cont. on page 5)	

Printing date 03/28/2018 Version Number 1.0 Reviewed on 03/28/2018

### Trade name: Perm-A-Barrier Adhesive Primer

		(Cont. from page 4)
TLV (USA)	Long-term value: 176 mg/m³, 50 ppm Skin; BEI	
110-82-7 cyc	clohexane	
PEL (USA)	Long-term value: 1050 mg/m³, 300 ppm	
REL (USA)	Long-term value: 1050 mg/m³, 300 ppm	
TLV (USA)	Long-term value: 344 mg/m³, 100 ppm	
142-82-5 Не	ptane	
PEL (USA)	Long-term value: 2000 mg/m³, 500 ppm	
REL (USA)	Long-term value: 350 mg/m³, 85 ppm Ceiling limit value: 1800* mg/m³, 440* ppm *15-min	
TLV (USA)	Short-term value: 2050 mg/m³, 500 ppm Long-term value: 1640 mg/m³, 400 ppm	
Ingredients	with biological limit values:	
110-54-3 n-l	Hexane	
	0.4 mg/L Medium: urine Time: end of shift at end of workweek Parameter: 2.5-Hexanedione without hydrolysis	

**Additional information:** The lists that were valid during the creation were used as basis.

### **Exposure controls**

### **Personal protective equipment:**

General protective and hygienic measures: The usual precautionary measures for handling chemicals should be followed.

# **Breathing equipment:**

Control exposure to ingredients with workplace control parameters if mentioned above. If no ingredients are listed, respiratory protection is generally not required.

If exposure limits are listed and may be exceeded, use approved respiratory protective equipment and filter type appropriate for the listed ingredients. (NIOSH, CEN, etc.).

**Protection of hands:** Gloves should be worn to prevent skin contact and should be impermeable and resistant to the product.

Material of gloves Rubber or other impervious gloves should be worn to prevent skin contact.

#### **Eye protection:**



Safety glasses with side shield protection.

#### **Body protection:**

Use personal protective equipment as required.

Take off contaminated clothing.

# 9 Physical and chemical properties

### Information on basic physical and chemical properties

**General Information** 

**Appearance:** 

Form:
Color:
Green
Odor:
Characteristic
Odor threshold:
Not determined.

(Cont. on page 6)

Printing date 03/28/2018 Version Number 1.0 Reviewed on 03/28/2018

Trade name: Perm-A-Barrier Adhesive Primer

	(Cont. from	n page 5)
pH-value (~):	Not determined.	
Change in condition Melting point/Melting range: Boiling point/Boiling range: Flash point:	Undetermined. 56 °C (132.8 °F) -23 °C (-9.4 °F)	
Flammability (solid, gaseous):	Not applicable.	
Ignition temperature:	215 °C (419 °F)	
Decomposition temperature: Auto igniting: Danger of explosion:	Not determined. Product is not self-igniting. In use, may form flammable/explosive vapor-air mixture.	
Explosion limits: Lower: Upper:	1.2 Vol % Not applicable. 16 Vol %	
VOC Content (max):	Not applicable.	
Vapor pressure: Density: (~) at 20 °C (68 °F) Relative density Vapor density Evaporation rate	Not determined. 0.9 g/cm³ (7.5 lbs/gal) Not determined. Not determined. Not determined.	
Solubility in / Miscibility with Water:	Fully miscible.	
Partition coefficient (n-octanol/water	r): Not determined.	
Viscosity: Dynamic: Kinematic: Molecular weight	Not determined. Not applicable.	
Other information	No further relevant information available.	

# 10 Stability and reactivity

**Reactivity** Stable under normal conditions.

Chemical stability

**Thermal decomposition:** No decomposition if used according to specifications.

Possibility of hazardous reactions No dangerous reactions known.

Conditions to avoid No further relevant information available.

**Incompatible materials:** Strong oxidizers.

Hazardous decomposition products: Carbon monoxide and carbon dioxide

# 11 Toxicological information

Delayed and immediate effects and chronic effects from short or long term exposure

May cause damage to organs through prolonged or repeated exposure.

(Cont. on page 7)

Printing date 03/28/2018 Version Number 1.0 Reviewed on 03/28/2018

Trade name: Perm-A-Barrier Adhesive Primer

(Cont. from page 6)

# **Information on toxicological effects**

#### Acute toxicity:

LD/LC50 values relevant for classification:

79-20-9 methyl acetate

Dermal LD50 6,970 mg/kg (rat)

110-82-7 cyclohexane

Dermal LD50 12,705 mg/kg (rat)

#### **Primary irritant effect:**

on the skin: Causes skin irritation. on the eye: Causes serious eye irritation. inhalation: No irritating effect expected

**Ingestion:** 

Harmful: may cause lung damage if swallowed.

May cause damage to organs through prolonged or repeated exposure.

Harmful if swallowed.

### Additional toxicological information:

The product can cause inheritable damage.

Suspected of damaging fertility or the unborn child.

#### Carcinogenic categories

IARC (International Agency for Research on Cancer) Human Carcinogenicity:

Group 1- Positive, Group 2A- Probable, Group 2B- Possible, Group 3- Not Classifiable

None of the ingredients is listed.

NTP (National Toxicology Program)

K-Known to be carcinogenic, R-May reasonably be anticipated to be carcinogenic

None of the ingredients is listed.

# OSHA-Ca (Occupational Safety & Health Administration)

None of the ingredients is listed.

# 12 Ecological information

#### **Toxicity**

Aquatic toxicity: No further relevant information available.

Persistence and degradability No further relevant information available.

#### **Behavior in environmental systems:**

Bioaccumulative potential No further relevant information available.

Mobility in soil No further relevant information available.

### Additional ecological information:

General notes: Not known to be hazardous to water.

### Results of PBT and vPvB assessment

**PBT:** Not applicable. **vPvB:** Not applicable.

Other adverse effects No further relevant information available.

USGHS

(Cont. on page 8)

Printing date 03/28/2018 Version Number 1.0 Reviewed on 03/28/2018

Trade name: Perm-A-Barrier Adhesive Primer

(Cont. from page 7)

# 13 Disposal considerations

# **Disposal methods:**

Consult all regulations (federal, state, provincial, local) or a qualified waste disposal firm when characterizing product for disposal. Dispose of waste in accordance with all applicable regulations.

#### Recommendation:



Must not be disposed of together with household garbage. Do not allow product to reach sewage system.

# **Uncleaned packagings:**

**Recommendation:** Dispose of contents/container in accordance with local/regional/national/international regulations.

### 14 Transport information

UN-Number DOT, IMDG, IATA UN1133

**UN** proper shipping name

**DOT** Adhesives

IMDG ADHESIVES (HEPTANES, CYCLOHEXANE), MARINE POLLUTANT

IATA ADHESIVES

# Transport hazard class(es)

DOT





Class 3 Flammable liquids
Label 3

**IMDG** 





Class 3 Flammable liquids Label 3

**IATA** 



Class 3 Flammable liquids

Label 3

Packing group

DOT, IMDG, IATA

**Environmental hazards:** Product contains environmentally hazardous substances: cyclohexane, Heptane

**Marine pollutant:** Yes (DOT)

Symbol (fish and tree)

**Special marking (ADR):** Symbol (fish and tree)

(Cont. on page 9)

USGHS •

(Cont. from page 8)

Printing date 03/28/2018 Version Number 1.0 Reviewed on 03/28/2018

Trade name: Perm-A-Barrier Adhesive Primer

Special precautions for user Warning: Flammable liquids

Danger code (Kemler): 30 EMS Number: F-E,S-D Stowage Category A

**Transport/Additional information:** 

DOT

**Remarks:** Special marking with the symbol (fish and tree).

**IMDG** 

Limited quantities (LQ) 5L Excepted quantities (EQ) Code: E2

> Maximum net quantity per inner packaging: 30 ml Maximum net quantity per outer packaging: 500 ml

UN "Model Regulation": UN 1133 ADHESIVES, 3, II, ENVIRONMENTALLY HAZARDOUS

# 15 Regulatory information

#### SARA (Superfund Amendments and Reauthorization Act)

#### Section 302/304 (extremely hazardous substances):

None of the ingredients is listed.

### Section 313 Reportable Ingredients (Chemicals present below reporting threshold are exempt):

110-54-3   n-Hexane	10.5%
110-82-7 cyclohexane	5.3%

#### SARA Section 312/Tier I & II Hazard Categories:

Physical Hazard - Flammable (gases, aerosols, liquids, or solids)

Health Hazard - Carcinogenicity

Health Hazard - Acute toxicity (any route of exposure)

Health Hazard - Reproductive toxicity

Health Hazard - Skin Corrosion or Irritation

Health Hazard - Serious eye damage or eye irritation

Health Hazard - Specific target organ toxicity (single or repeated exposure)

Health Hazard - Aspiration Hazard

Health Hazard - Germ cell mutagenicity

### **North America Chemical Inventory Status**

#### TSCA (Toxic Substances Control Act - United States):

All ingredients are listed or exempt from listing unless otherwise noted below.

#### **CEPA (Canadian DSL):**

All ingredients are listed or exempt from listing unless otherwise noted below.

#### California Proposition 65: (Substances < 0.1% unless noted in Section 3)

#### Chemicals known to cause cancer:

None of the ingredients is listed.

# Chemicals known to cause reproductive toxicity for females:

None of the ingredients is listed.

# Chemicals known to cause reproductive toxicity for males:

None of the ingredients is listed.

#### Chemicals known to cause developmental toxicity:

None of the ingredients is listed.

#### **Carcinogenicity Categories**

#### TLV-ACGIH (THE American Conference of Governmental Industrial Hygienists)

Human Carcinogen - A1 Confirmed, A2 Suspected, A3 Unknown Relevance, A4 Not Classifiable

None of the ingredients is listed.

(Cont. on page 10)

Printing date 03/28/2018 Version Number 1.0 Reviewed on 03/28/2018

Trade name: Perm-A-Barrier Adhesive Primer

(Cont. from page 9)

#### NIOSH-Cancer (National Institute for Occupational Safety and Health)

None of the ingredients is listed.

Volatile Organic Compounds (VOC) reported per the Emission Standards.

If no g/L value is provided this product is not subject to above standard.

135 g/L

### 16 Other information

The data included herein are presented in accordance with various environment, health and safety regulations. It is the responsibility of a recipient of the data to remain currently informed on chemical hazard information, to design and update its own program and to comply with all national, federal, state and local laws and regulations applicable to safety, occupational health, right-to-know and environmental protection.

# **Department issuing SDS:**

GCP Applied Technologies 62 Whittemore Avenue Cambridge, MA 02140 USA USA: +1-617-876-1400 (24 hours) +1-800-354-5414

Date of preparation / last revision 03/28/2018 / -

The first date of preparation 10/09/2015

Number of revision times and the latest revision date 1.0 / 03/28/2018



Printing date 08/15/2017 Version Number 1.1 Reviewed on 08/15/2017

#### 1 Identification

#### Product identifier

Trade name: PERM-A-BARRIER WB Primer

SDS ID Number: 60142

### Relevant identified uses of the substance or mixture, and uses advised against:

Specialty construction product. Not intended for other uses.

# Details of the supplier of the safety data sheet

Manufacturer/Supplier: GCP Applied Technologies 62 Whittemore Avenue Cambridge, MA 02140 USA

GCP Canada, Inc. 294 Clements Road W. Ajax, Ontario L1S 3C6 Canada

### **Information department:**

Environmental Health & Safety USA: +1-617-876-1400 (24 hours)

+1-800-354-5414 (8AM - 5PM) Not functional within Massachusetts

CAN: 1-905-683-8561 (24 hours) Email address: msds.gcp@gcpat.com

Transport Emergency: Chemtrec +1-800-424-9300 (24 hours)

### 2 Hazard(s) identification

# Classification of the substance or mixture

Suspected of causing cancer.

# **Label elements:**

#### Hazard pictograms



#### Warning

#### **Hazard statements**

Suspected of causing cancer.

# **Precautionary statements**

Obtain special instructions before use.

Do not handle until all safety precautions have been read and understood.

Wear protective gloves/protective clothing/eye protection/face protection.

IF exposed or concerned: Get medical advice/attention.

Dispose of contents/container in accordance with local/regional/national/international regulations.

#### NFPA ratings (scale 0 - 4)



Health = 2 Fire = 1 Reactivity = 0

(Cont. on page 2)

USGHS •

(Cont. from page 1)

Printing date 08/15/2017 Version Number 1.1 Reviewed on 08/15/2017

#### Trade name: PERM-A-BARRIER WB Primer

HMIS-ratings (scale 0 - 4)

HEALTH \*2
FIRE 1 Health = \*2
Flammability = 1
REACTIVITY 0 Reactivity = 0

#### Other hazards

Results of PBT and vPvB assessment

**PBT:** Not applicable. **vPvB:** Not applicable.

# 3 Composition/information on ingredients

**Chemical characterization: Mixture** 

**Description:** Mixture of the hazardous substance(s) listed below with additional nonhazardous ingredients.

**Hazardous components:** 

108-05-4 vinyl acetate 0.1-1.0%

Additional information: Non-hazardous ingredients may be listed in Section 15; Right-To-Know disclosure.

### 4 First-aid measures

# **Description of first aid measures**

General information: Get medical advice/attention if you feel unwell.

#### After inhalation:

Supply fresh air. If required, provide artificial respiration. Keep patient warm. Consult doctor if symptoms persist.

#### After skin contact:

Immediately wash contaminated skin with soap or mild detergent and water. If this chemical soaks clothing, immediately remove clothing and wash skin.

#### After eye contact:

Rinse cautiously with water for several minutes.

Seek immediate medical advice.

#### After swallowing:

Rinse mouth.

Do NOT induce vomiting.

Immediately call a doctor.

Never give anything by mouth to an unconscious person.

### **Information for doctor:**

Most important symptoms and effects, both acute and delayed No further relevant information available.

Indication of any immediate medical attention and special treatment needed No further relevant information available.

# 5 Fire-fighting measures

Special hazards arising from the substance or mixture No further relevant information available.

(Cont. on page 3)

Printing date 08/15/2017 Version Number 1.1 Reviewed on 08/15/2017

Trade name: PERM-A-BARRIER WB Primer

(Cont. from page 2)

Additional information Collect contaminated fire fighting water separately. It must not enter the sewage system.

### 6 Accidental release measures

# Personal precautions, protective equipment and emergency procedures

Wear protective equipment. Keep unprotected persons away.

### Methods and material for containment and cleaning up:

Contain and/or absorb spill with inert material (i.e. sand, vermiculite) then place in a suitable container.

Sweep up spilled product into receptacles.

Dispose contaminated material as waste according to section 13 of the SDS.

#### Reference to other sections

See Section 7 for information on safe handling.

See Section 8 for information on personal protection equipment.

See Section 13 for disposal information.

# 7 Handling and storage

# Handling:

#### Precautions for safe handling

Open and handle receptacle with care.

Prevent formation of aerosols.

Avoid contact with eyes, skin and clothing.

Do not take internally.

Practice good personal hygiene to avoid ingestion.

Use only with adequate ventilation.

Wash clothing before reuse.

FOR PROFESSIONAL USE ONLY. KEEP OUT OF CHILDREN'S REACH.

Information about protection against explosions and fires: Keep respiratorator available.

# Conditions for safe storage, including any incompatibilities

Storage:

Information about storage in one common storage facility: Keep respiratorator available.

Further information about storage conditions: Keep receptacle tightly sealed.

**Specific end use(s)** No further relevant information available.

# 8 Exposure controls/personal protection

Additional information about design of technical systems: No further data; see item 7.

# **Control parameters**

#### Components with limit values that require monitoring at the workplace:

#### 108-05-4 vinyl acetate

REL (USA) Ceiling limit value: 15\* mg/m³, 4\* ppm

\*15-min

TLV (USA) Short-term value: 53 mg/m³, 15 ppm

Long-term value: 35 mg/m<sup>3</sup>, 10 ppm

(Cont. on page 4)

Printing date 08/15/2017 Version Number 1.1 Reviewed on 08/15/2017

#### Trade name: PERM-A-BARRIER WB Primer

(Cont. from page 3)

**Additional information:** The lists that were valid during the creation were used as basis.

#### **Exposure controls**

#### Personal protective equipment:

#### General protective and hygienic measures:

Avoid contact with the eyes and skin.

The usual precautionary measures for handling chemicals should be followed.

Store protective clothing separately.

#### **Breathing equipment:**

Control exposure to ingredients with workplace control parameters if mentioned above. If no ingredients are listed, respiratory protection is generally not required.

If exposure limits are listed and may be exceeded, use approved respiratory protective equipment and filter type appropriate for the listed ingredients. (NIOSH, CEN, etc.).

#### **Protection of hands:**

Gloves should be worn to prevent skin contact and should be impermeable and resistant to the product.

Rubber or other impervious gloves should be worn to prevent skin contact.

Material of gloves Gloves should be worn to prevent skin contact and should be impermeable and resistant to the product.

#### Eye protection:



Safety glasses with side shield protection.

Safety glasses with side shields should be worn to prevent contact due to splashing. Under high vapor mist concentrations, tightly sealed goggles should be worn.



A face shield should also be worn if there is potential exposure to splash or spray.

#### **Body protection:**

Protective work clothing

Use personal protective equipment as required.

Take off contaminated clothing.

# 9 Physical and chemical properties

# Information on basic physical and chemical properties

General Information

Appearance:

Form: Liquid

Color: According to product specification

Odor: Characteristic
Odor threshold: Not determined.

pH-value (~) at 20°C (68 °F): 4.8

Change in condition

Melting point/Melting range: Undetermined. Boiling point/Boiling range: Undetermined. Flash point: Undetermined. Not applicable.

(Cont. on page 5)

USGHS •

Printing date 08/15/2017 Version Number 1.1 Reviewed on 08/15/2017

Trade name: PERM-A-BARRIER WB Primer

		(Cont. from page 4)
Flammability (solid, gaseous):	Not applicable.	
Decomposition temperature: Auto igniting: Danger of explosion:	Not determined. Product is not self-igniting. Product does not present an explosion hazard.	
Explosion limits: Lower: Upper: VOC Content (max):	Not determined. Not determined. Not determined.	
Vapor pressure: Density: (~) Relative density Vapor density Evaporation rate	Not determined. Not determined. Not determined. Not determined. Not determined. Not determined.	
Solubility in / Miscibility with Water:	Not miscible or difficult to mix.	
Partition coefficient (n-octanol/water	er): Not determined.	
Viscosity: Dynamic: Kinematic: Molecular weight	Not determined. Not applicable.	
Other information	No further relevant information available.	

# 10 Stability and reactivity

Reactivity Stable under normal conditions.

Chemical stability

**Thermal decomposition:** No decomposition if used according to specifications.

**Possibility of hazardous reactions** No further relevant information available.

**Conditions to avoid** No further relevant information available.

**Incompatible materials:** No further relevant information available.

Hazardous decomposition products: Carbon monoxide and carbon dioxide

Additional information: See section 7 for information on handling, storage and conditions to be avoided.

# 11 Toxicological information

# Information on toxicological effects

**Acute toxicity:** 

LD/LC50 values relevant for classification:		
108-05-	4 vinyl	acetate
Dermal	LD50	2920 mg/kg (rat)
	LD50	2335 mg/kg (rabbit)

### **Primary irritant effect:**

on the skin: No irritating effect expected on the eye: No irritating effect expected inhalation: No irritating effect expected

(Cont. on page 6)

USGHS =

Printing date 08/15/2017 Version Number 1.1 Reviewed on 08/15/2017

Trade name: PERM-A-BARRIER WB Primer

(Cont. from page 5)

Additional toxicological information: Suspected of causing cancer.

Carcinogenic categories

IARC (International Agency for Research on Cancer) Human Carcinogenicity:

Group 1- Positive, Group 2A- Probable, Group 2B- Possible, Group 3- Not Classifiable

108-05-4 vinyl acetate

2B

NTP (National Toxicology Program)

K-Known to be carcinogenic, R-May reasonably be anticipated to be carcinogenic

None of the ingredients is listed.

OSHA-Ca (Occupational Safety & Health Administration)

None of the ingredients is listed.

# 12 Ecological information

# **Toxicity**

**Aquatic toxicity:** No further relevant information available.

**Persistence and degradability** No further relevant information available.

### **Behavior in environmental systems:**

Bioaccumulative potential No further relevant information available.

Mobility in soil No further relevant information available.

# Additional ecological information:

**General notes:** Not known to be hazardous to water.

#### Results of PBT and vPvB assessment

**PBT:** Not applicable. **vPvB:** Not applicable.

Other adverse effects No further relevant information available.

# 13 Disposal considerations

#### **Disposal methods:**

Consult all regulations (federal, state, provincial, local) or a qualified waste disposal firm when characterizing product for disposal. Dispose of waste in accordance with all applicable regulations.

#### **Recommendation:**



Must not be disposed of together with household garbage. Do not allow product to reach sewage system.

# **Uncleaned packagings:**

**Recommendation:** Dispose of contents/container in accordance with local/regional/national/international regulations.

# 14 Transport information

UN-Number DOT, IMDG, IATA

Not applicable.

(Cont. on page 7)

Printing date 08/15/2017 Version Number 1.1 Reviewed on 08/15/2017

Trade name: PERM-A-BARRIER WB Primer

		(Cont. from page 6)	
UN proper shipping name DOT, IMDG, IATA	Not applicable.		
Transport hazard class(es)	Transport hazard class(es)		
DOT, IMDG, IATA Class Not applicable.  Packing group DOT, IMDG, IATA Not applicable.  Environmental hazards: Marine pollutant: No  Special precautions for user Not applicable.			
Transport/Additional information: Not classified as a dangerous good for transport by road, rail or air.			
DOT Remarks:			
UN "Model Regulation":	Not applicable.		

# 15 Regulatory information

SARA (Superfund Amendments and Reauthorization Act)

Section 302/304 (extremely hazardous substances):

108-05-4 vinyl acetate

Section 313 Reportable Ingredients (Chemicals present below reporting threshold are exempt):

None of the ingredients is listed.

SARA Section 312/Tier I & II Hazard Categories: Health Hazard - Carcinogenicity

**North America Chemical Inventory Status** 

TSCA (Toxic Substances Control Act - United States):

All ingredients are listed or exempt from listing unless otherwise noted below.

**CEPA (Canadian DSL):** 

All ingredients are listed or exempt from listing unless otherwise noted below.

**Right to Know Ingredient Disclosure:** 

25280-35-7 Acetic acid ethenyl ester

7732-18-5 Water

California Proposition 65: (Substances <0.1% unless noted in Section 3)

Chemicals known to cause cancer:

None of the ingredients is listed.

Chemicals known to cause reproductive toxicity for females:

None of the ingredients is listed.

Chemicals known to cause reproductive toxicity for males:

None of the ingredients is listed.

Chemicals known to cause developmental toxicity:

None of the ingredients is listed.

**Carcinogenicity Categories** 

**EPA (Environmental Protection Agency)** 

None of the ingredients is listed.

(Cont. on page 8)

Printing date 08/15/2017 Version Number 1.1 Reviewed on 08/15/2017

Trade name: PERM-A-BARRIER WB Primer

(Cont. from page 7)

TLV-ACGIH (THE American Conference of Governmental Industrial Hygienists)

Human Carcinogen - A1 Confirmed, A2 Suspected, A3 Unknown Relevance, A4 Not Classifiable

None of the ingredients is listed.

NIOSH-Cancer (National Institute for Occupational Safety and Health)

None of the ingredients is listed.

Volatile Organic Compounds (VOC) reported per the Emission Standards.

If no g/L value is provided this product is not subject to above standard.

10g/l (as applied)

### 16 Other information

The data included herein are presented in accordance with various environment, health and safety regulations. It is the responsibility of a recipient of the data to remain currently informed on chemical hazard information, to design and update its own program and to comply with all national, federal, state and local laws and regulations applicable to safety, occupational health, right-to-know and environmental protection.

# **Department issuing SDS:**

GCP Applied Technologies 62 Whittemore Avenue Cambridge, MA 02140 USA USA: +1-617-876-1400 (24 hours)

+1-800-354-5414

Date of preparation / last revision 08/15/2017 / 1.0

The first date of preparation 11/08/2012

Number of revision times and the latest revision date 1.1 / 08/15/2017

USGHS !





Printing date 02/24/2022 Version Number 1.0 Reviewed on 02/24/2022

### 1 Identification

#### **Product identifier**

Trade name: PERM-A-BARRIER® Universal Flashing and Sealant

SDS ID Number: 747

Relevant identified uses of the substance or mixture, and uses advised against:

Specialty construction product. Not intended for other uses.

# Details of the supplier of the safety data sheet

# Manufacturer/Supplier:

GCP Applied Technologies 2325 Lakeview Pkwy Alpharetta GA 30009 USA

GCP Canada, Inc. 294 Clements Road W. Ajax, Ontario L1S 3C6 Canada

#### **Information department:**

Environmental Health & Safety USA: +1-617-876-1400 (24 hours)

+1-800-354-5414 (8AM - 5PM) Not functional within Massachusetts

CAN: 1-905-683-8561 (24 hours) Email address: msds.gcp@gcpat.com

Transport Emergency: Chemtrec +1-800-424-9300 (24 hours)

# 2 Hazard(s) identification

# Classification of the substance or mixture

May cause an allergic skin reaction.

May damage fertility or the unborn child.

#### Additional information:

SDS's are not required for finished articles. Nevertheless, the following information is provided to assist with safe use.

**Label elements:** The product is classified and labeled according to the Globally Harmonized System (GHS)

#### Hazard pictograms





### Danger

#### **Hazard statements**

May cause an allergic skin reaction.

May damage fertility or the unborn child.

### **Precautionary statements**

Obtain special instructions before use.

Do not handle until all safety precautions have been read and understood.

Avoid breathing dust/fume/gas/mist/vapors/spray

Contaminated work clothing should not be allowed out of the workplace.

Wear protective gloves/protective clothing/eye protection/face protection.

If on skin: Wash with plenty of water.

IF exposed or concerned: Get medical advice/attention.

If skin irritation or rash occurs: Get medical advice/attention.

Wash contaminated clothing before reuse.

Dispose of contents/container in accordance with local/regional/national/international regulations.

Additional information: Avoid breathing dust.

(Cont. on page 2)

Printing date 02/24/2022 Version Number 1.0 Reviewed on 02/24/2022

### Trade name: PERM-A-BARRIER® Universal Flashing and Sealant

(Cont. from page 1)

# Hazard description:

NFPA ratings (scale 0 - 4)



# HMIS-ratings (scale 0 - 4)



Health = \*2 Flammability = 1 Reactivity = 0

Other hazards Contact with residue from adhesive may cause eye and skin irritation.

Results of PBT and vPvB assessment

**PBT:** Not applicable. **vPvB:** Not applicable.

# 3 Composition/information on ingredients

**Chemical characterization: Mixture** 

**Description:** Mixture of the hazardous substance(s) listed below with additional nonhazardous ingredients.

1	Hazardous components:		
1317-65-3 Limestone		50-<60%	
471-34-1 Calcium carbonate		3-<5%	
2768-02-7 Trimethoxyvinylsilane		3-<5%	
1760-24-3	N-(3-(trimethoxysilyl)propyl)ethylenediamine	0.1-<1%	
22673-19-4	Dibutyltin bis(acetylacetonate)	0.1-<1%	

Additional information: Non-hazardous ingredients may be listed in Section 15; Right-To-Know disclosure.

# 4 First-aid measures

#### **Description of first aid measures**

General information: Get medical advice/attention if you feel unwell.

After inhalation: IF INHALED: Remove person to fresh air and keep comfortable for breathing.

After skin contact: If skin irritation occurs, consult a doctor.

After eye contact:

Rinse cautiously with water for several minutes. If symptoms persist, consult a physician.

After swallowing:

Rinse mouth.

Do NOT induce vomiting.

**Information for doctor:** 

Most important symptoms and effects, both acute and delayed Allergic reactions

Indication of any immediate medical attention and special treatment needed No further relevant information available.

# 5 Fire-fighting measures

#### Special hazards arising from the substance or mixture

Formation of toxic gases is possible during heating or in case of fire.

(Cont. on page 3)

**Printing date 02/24/2022** Version Number 1.0 Reviewed on 02/24/2022

Trade name: PERM-A-BARRIER® Universal Flashing and Sealant

(Cont. from page 2)

# Advice for firefighters

Protective equipment: Wear personal protective equipment.

Additional information Collect contaminated fire fighting water separately. It must not enter the sewage system.

# 6 Accidental release measures

# Personal precautions, protective equipment and emergency procedures

Wear protective equipment. Keep unprotected persons away.

Methods and material for containment and cleaning up: Pick up mechanically.

#### Reference to other sections

See Section 7 for information on safe handling.

See Section 8 for information on personal protection equipment.

See Section 13 for disposal information.

# 7 Handling and storage

### **Handling:**

#### Precautions for safe handling

Wash thoroughly after handling.

Avoid eye and skin contact with residue from adhesive.

Release liners are slippery. Remove from work area immediately after membrane application.

Membrane is slippery when wet or covered with frost.

Release liners may cause slip and trip hazards.

Do not eat, drink or smoke when using this product.

Wash skin after handling.

For professional use only. Keep out of children's reach.

### Information about protection against explosions and fires:

Removal of release liner may generate a static electrical discharge (spark).

### Conditions for safe storage, including any incompatibilities

### Storage:

Information about storage in one common storage facility: Keep respirator available.

Further information about storage conditions: Keep receptacle tightly sealed.

**Specific end use(s)** No further relevant information available.

### 8 Exposure controls/personal protection

Additional information about design of technical systems: No further data; see item 7.

### **Control parameters**

Components with	limit values	that require	monitoring a	t the workplace
COMBOUNCIES WILL	HIHIL VALUES	LIIAL I CUUII C	HIIVIIIIVI IIIY A	L LIIE WUI KDIACE.

#### 1317-65-3 Limestone

TWA (USA)	Short-term value: 10 mg/m³, mg/m³ ppm	
	Long-term value: 10 mg/m³, mg/m³ ppm	
	(Particulate matter no asbestos)	

4/1-34-1 Calcium carbonate	
PEL (USA)	Long-term value: 15* 5** mg/m³
	*total dust **respirable fraction
REL (USA)	Long-term value: 10* 5** mg/m³
	*total dust **respirable fraction

(Cont. on page 4)

Printing date 02/24/2022 Version Number 1.0 Reviewed on 02/24/2022

### Trade name: PERM-A-BARRIER® Universal Flashing and Sealant

(Cont. from page

TLV (USA) TLV withdrawn

2768-02-7 Trimethoxyvinylsilane

EV (Canada) | Short-term value: 60 mg/m³, 10 ppm

#### Additional information:

The lists that were valid during the creation were used as basis.

Canadian employers must consult the exposure limits in their province.

### **Exposure controls**

#### Personal protective equipment:

# General protective and hygienic measures:

Avoid contact with the eyes and skin.

The usual precautionary measures for handling chemicals should be followed.

#### **Breathing equipment:**

Control exposure to ingredients with workplace control parameters if mentioned above. If no ingredients are listed, respiratory protection is generally not required.

If exposure limits are listed and may be exceeded, use approved respiratory protective equipment and filter type appropriate for the listed ingredients. (NIOSH, CEN, etc.).

Protection of hands: Gloves should be worn to prevent skin contact and should be impermeable and resistant to the product.

#### Material of gloves

Gloves should be worn to prevent skin contact and should be impermeable and resistant to the product. Rubber or other impervious gloves should be worn to prevent skin contact.

# Eye protection:



Safety glasses with side shield protection.

### **Body protection:**

Use personal protective equipment as required.

Take off contaminated clothing.

# 9 Physical and chemical properties

Information on basic physical and chemical properties			
General Information			
Appearance:			
Form:	Paste		
Color:	Black		
Odor:	Odorless		
Odor threshold:	Not determined.		
pH-value (~):	Not applicable.		
Change in condition Melting point/Melting range: Boiling point/Boiling range: Flash point:	Undetermined. Undetermined. >140 °C (>284 °F)		
Flammability (solid, gaseous):	Not determined.		
Ignition temperature:	Undetermined.		
Decomposition temperature:	Not determined.		
Auto igniting:	Not determined.		
Danger of explosion:	Product does not present an explosion hazard.		
<b>Explosion limits:</b>			
Lower:	Not determined.		
Upper:	Not determined.		

Printing date 02/24/2022 Version Number 1.0 Reviewed on 02/24/2022

Trade name: PERM-A-BARRIER® Universal Flashing and Sealant

(Cont. from page 4) Not applicable. Vapor pressure: Not determined. Density: (~) Not determined. Vapor density Solubility in / Miscibility with Insoluble. Partition coefficient (n-octanol/water): Not determined. Not applicable. **Dynamic:** Not applicable. **Kinematic:** Not determined. Molecular weight Other information No further relevant information available.

# 10 Stability and reactivity

### Reactivity

Stable under normal conditions.

No further relevant information available.

### Chemical stability

Thermal decomposition: No decomposition if used according to specifications.

### Possibility of hazardous reactions

No dangerous reactions known.

No further relevant information available.

**Conditions to avoid** No further relevant information available.

**Incompatible materials:** No further relevant information available.

Hazardous decomposition products: Carbon monoxide and carbon dioxide

# 11 Toxicological information

### **Information on toxicological effects**

Acute toxicity:

**Primary irritant effect:** 

on the skin: No irritating effect expected on the eye: No irritating effect expected inhalation: No irritating effect expected

Sensitization: May cause an allergic skin reaction.

Additional toxicological information:

Carcinogenic categories

Caremogenic categories		
IARC (International Agency for Research on Cancer) Human Carcinogenicity: Group 1- Positive, Group 2A- Probable, Group 2B- Possible, Group 3- Not Classifiable		
1333-86-4 Carbon black	2B	
14808-60-7 Quartz (SiO2)	1	
NTP (National Toxicology Program) K–Known to be carcinogenic, R–May reasonably be anticipated to be carcinogenic		
14808-60-7 Quartz (SiO2)	K	

# OSHA-Ca (Occupational Safety & Health Administration)

None of the ingredients are listed.

USGHS (Cont. on page 6)

### Safety Data Sheet

Printing date 02/24/2022 Version Number 1.0 Reviewed on 02/24/2022

Trade name: PERM-A-BARRIER® Universal Flashing and Sealant

(Cont. from page 5)

### 12 Ecological information

### **Toxicity**

Aquatic toxicity: No further relevant information available.

Persistence and degradability No further relevant information available.

### **Behavior in environmental systems:**

Bioaccumulative potential No further relevant information available.

Mobility in soil No further relevant information available.

### Additional ecological information:

General notes: Not known to be hazardous to water.

### Results of PBT and vPvB assessment

**PBT:** Not applicable. **vPvB:** Not applicable.

Other adverse effects No further relevant information available.

### 13 Disposal considerations

### **Disposal methods:**

Consult all regulations (federal, state, provincial, local) or a qualified waste disposal firm when characterizing product for disposal. Dispose of waste in accordance with all applicable regulations.

### **Recommendation:**



Must not be disposed of together with household garbage. Do not allow product to reach sewage system.

### Uncleaned packagings:

**Recommendation:** Dispose of contents/container in accordance with local/regional/national/international regulations.

tion

UN-Number
DOT, IMDG, IATA

Not applicable.

UN proper shipping name

**DOT, IMDG, IATA** Not applicable.

**Transport hazard class(es)** 

DOT, IMDG, IATA

Class Not applicable.

Packing group

**DOT, IMDG, IATA** Not applicable.

**Environmental hazards:** Not applicable.

Special precautions for user Not applicable.

**Transport/Additional information:** 

DOT

Remarks: Not Regulated.

UN "Model Regulation": Not applicable.

USGHS

(Cont. on page 7)

### Safety Data Sheet

Printing date 02/24/2022 Version Number 1.0 Reviewed on 02/24/2022

Trade name: PERM-A-BARRIER® Universal Flashing and Sealant

(Cont. from page 6)

### 15 Regulatory information

### Other regulations in domestic and foreign countries

SARA (Superfund Amendments and Reauthorization Act)

Section 302/304 (extremely hazardous substances):

None of the ingredients is listed.

Section 313 Reportable Ingredients (Chemicals present below reporting threshold are exempt):

None of the ingredients is listed.

### SARA Section 312/Tier I & II Hazard Categories:

Health Hazard - Reproductive toxicity

Health Hazard - Respiratory or Skin Sensitization

### North America Chemical Inventory Status

### TSCA (Toxic Substances Control Act - United States):

All ingredients are listed or exempt from listing unless otherwise noted below.

### **CEPA (Canadian DSL):**

All ingredients are listed or exempt from listing unless otherwise noted below.

### Right to Know Ingredient Disclosure:

1317-65-3 Limestone

1333-86-4 Carbon black

14808-60-7 Quartz (SiO2)

### California Proposition 65: (Substances <0.1% unless noted in Section 3)

### Chemicals known to cause cancer:

Carbon black

Quartz (SiO2)

### Chemicals known to cause reproductive toxicity for females:

None of the ingredients are listed.

### Chemicals known to cause reproductive toxicity for males:

None of the ingredients are listed.

### Chemicals known to cause developmental toxicity:

None of the ingredients are listed.

### **Carcinogenicity Categories**

### TLV-ACGIH (THE American Conference of Governmental Industrial Hygienists)

Human Carcinogen - A1 Confirmed, A2 Suspected, A3 Unknown Relevance, A4 Not Classifiable

None of the ingredients are listed.

### NIOSH-Cancer (National Institute for Occupational Safety and Health)

1333-86-4 Carbon black

14808-60-7 Quartz (SiO2)

Volatile Organic Compounds (VOC) reported per the Emission Standards. 20 g/L

### 16 Other information

The data included herein are presented in accordance with various environment, health and safety regulations. It is the responsibility of a recipient of the data to remain currently informed on chemical hazard information, to design and update its own program and to comply with all national, federal, state and local laws and regulations applicable to safety, occupational health, right-to-know and environmental protection.

### **Department issuing SDS:**

GCP Applied Technologies

2325 Lakeview Pkwy

Alpharetta GA, 30009 USA

USA: +1-617-876-1400 (24 hours)

+1-800-354-5414

### **Contact:**

The first date of preparation 02/24/2022

Number of revision times and the latest revision date 1.0 / 02/24/2022

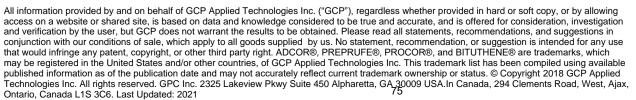
USGHS



### PERM-A-BARRIER® NPS Membrane

Five Year Materi	al Warranty
WARRANTY NO	
NAME OF BUILDING	
LOCATION OF BUILDIN	NG
NAME OF OWNER	
CONTRACTOR	
PRODUCT(S) USED	PERM-A-BARRIER® NPS Membrane
TOTAL AREA (SF)	
DATE OF COMPLETED	INSTALLATION
installation identified abo	s Inc. ("GCP") hereby warrants that for a period of Five (5) years from the date of completion of ve, the air permeance of an individual Membrane when installed and used in strict conformance with f GCP will not exceed 0.02 l/s/m² when tested according to ASTM E 2178 at a pressure differential of
supply to the owner repla	h Five (5) year period the Membrane is found by GCP not to comply with this warranty, then GCP will accement Membrane in a quantity equal to the material found to be nonconforming, with a value not wrice for the material paid to GCP for the original installation.
of the Membrane, or che the immediate substrate, persons not authorized b removal or replacement	pply to any failure caused by or due to workmanship or improper installation of the Membrane, abuse mical incompatibility with other materials, acts of God, movement or cracks in excess of 1/16 inch of inadequate or faulty design of the subject structure or to repairs or installations made by other y GCP. In addition, this warranty does not cover any costs or expenses associated with 1) the of any material including the exterior sheathing or facade in connection with the testing, repair, of the Membrane and, 2) damages or repairs of any kind or nature to the subject building or its' water or otherwise.
EXPRESS OR IMPLIED, IN FOR A PARTICULAR PURF THOSE HEREIN PROVIDE FOR ANY DAMAGE TO TH INCIDENTAL, CONSEQUE	NTY IS EXCLUSIVE AND IS IN LIEU OF ANY AND ALL OTHER GUARANTEES OR WARRANTIES, NCLUDING WITHOUT LIMITATION THE IMPLIED WARRANTY OF MERCHANTABILITY AND FITNESS POSE. THE REMEDIES OF THE OWNER FOR ANY BREACH OF THIS WARRANTY SHALL BE LIMITED TO DO TO THE EXCLUSION OF ANY AND ALL OTHER REMEDIES. GCP SHALL NOT BE LIABLE IN ANY CASE E BUILDING OR THE CONTENTS THEREOF, NOR WILL IT BE RESPONSIBLE FOR SPECIAL, INTIAL, OR PENAL DAMAGES. NO AGREEMENT VARYING OR EXTENDING THE FOREGOING WILL BE BINDING UPON GCP UNLESS IN WRITING, SIGNED BY A DULY AUTHORIZED OFFICER OF
GCP Applied Technologie	s Inc.
By Titla	Data

### gcpat.com





### LIST OF DRAWINGS

### WINDOW DETAILS AT MASONRY CLADDING

NPS-001 NPS-002 NPS-003 NPS-003 (3D-1) NPS-003 (3D-2) WINDOW HEAD DETAIL WINDOW JAMB DETAIL WINDOW SILL DETAIL WINDOW FLASHING SEQUENCE SHEET-APPLIED FLASHING PRESTRIP MASONRY CLADDING MASONRY CLADDING MASONRY CLADDING SHEET-APPLIED FLASHING

### BASE OF WALL DETAILS AT MASONRY CLADDING

 NPS-004
 BASE-OF-WALL DETAIL

 NPS-004 (3D-1)
 BASE-OF-WALL FLASHING SEQ. (OPT. 1)

 NPS-004 (3D-2)
 BASE-OF-WALL FLASHING SEQ. (OPT. 2)

 NPS-004 (ALT 1)
 BASE-OF-WALL DETAIL (ALTERNATE 1)

 NPS-004 (ALT 2)
 BASE-OF-WALL DETAIL (ALTERNATE 2)

MASONRY CLADDING MASONRY CLADDING MASONRY CLADDING MASONRY CLADDING MASONRY CLADDING

### LEDGER DETAILS AT MASONRY CLADDING

NPS-005 NPS-005 (3D-1) NPS-005 (3D-2) NPS-006A NPS-006B FLOOR LINE DETAIL FLOOR LINE FLASHING SEQ. (OPT. 1) FLOOR LINE FLASHING SEQ. (OPT. 2) MASONRY ANCHOR DETAIL MASONRY ANCHOR DETAIL MASONRY CLADDING MASONRY CLADDING MASONRY CLADDING CMU SUBSTRATE FRAMED SUBSTRATE

### PARAPET DETAILS AT MASONRY CLADDING

NPS-007 PARAPET DETAIL MASONRY CLADDING

### EXPANSION AND CONTROL JOINT DETAILS

NPS-008 EXPANSION JOINT DETAIL NPS-009 CONTROL JOINT DETAIL

### WINDOW DETAILS AT NON-MASONRY CLADDING

 NPS-010
 WINDOW HEAD DETAIL
 NON-MASONRY CLADDING

 NPS-011
 WINDOW JAMB DETAIL
 NON-MASONRY CLADDING

 NPS-012
 WINDOW SILL DETAIL
 NON-MASONRY CLADDING

### NON-MASONRY CLADDING DETAILS

NPS-014 NPS-015 NPS-016 NPS-017 NPS-017 (ALT) NPS-018 NPS-018 (ALT)

NPS-013

NPS-019 NPS-020 FLOOR LINE DETAIL
CONCRETE STEM WALL DETAIL
BASE-OF-WALL DETAIL AT GRADE
BASE-OF-WALL DETAIL
INSIDE CORNER DETAIL
INSIDE CORNER DETAIL (ALTERNATE)
OUTSIDE CORNER DETAIL (ALTERNATE)

OUTSIDE CORNER DETAIL OUTSIDE CORNER DETAIL (ALTERNATE) KNIFEPLATE PENETRATION DETAIL PENETRATION DETAILS NON-MASONRY CLADDING

### **CURTAINWALL DETAILS AT NON-MASONRY CLADDING**

NPS-021 NPS-022 NPS-023 CURTAINWALL HEAD DETAIL CURTAINWALL JAMB DETAIL CURTAINWALL SILL DETAIL NON-MASONRY CLADDING NON-MASONRY CLADDING NON-MASONRY CLADDING

### DEFLECTION JOINT

NPS-024 DEFLECTION JOINT NON-MASONRY CLADDING

### GENERAL NOTES

- Detail not suitable for all climates. Avoiding excessive moisture accumulation in exterior walls is dependent on many factors including proper
  placement of insulation and water, air, and vapor control layers in the wall. Confirm membranes are suitable for project specific service
  temperatures. For assistance with exterior wall design, consult with a building science professional.
- 2. Install all GCP products in accordance with GCP Product Data Sheets and GCP recommendations.
- GCP products are indicated in the detail legend in BOLDFACE font. Detail components by others are indicated in GRAY FONT. Install
  components per manufacturer and project specific requirements.

\*Refer to air barrier system product data sheet for acceptable SELF-ADHERED FLASHING\* products.



FRM-A-BARRIFR® NPS

PERM-A-BARRIER® NPS MEMBRANE

LIST OF DRAWINGS

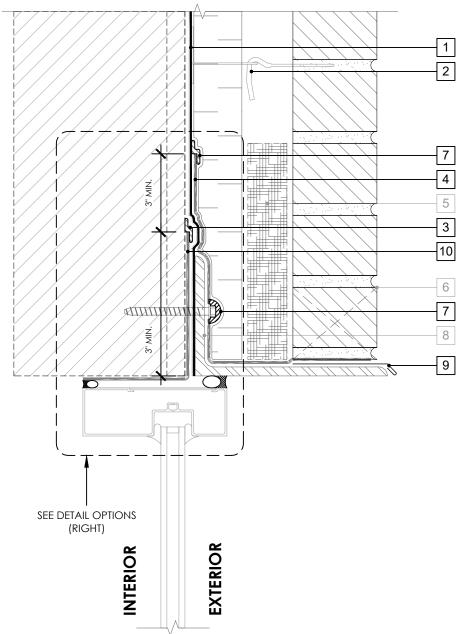
DRAWING: NPS-000

SCALE: 3" = 1'

EFFECTIVE DATE: 2020.05.21

SUPERCEDES: NEW

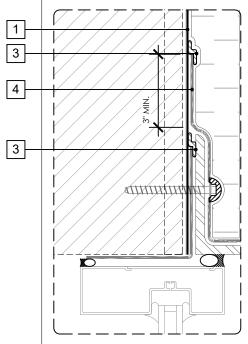
**LEGEND** 



### **LEGEND**

- 1. PERM-A-BARRIER® NPS MEMBRANE
- 2. MASONRY ANCHOR DETAILING (SEE DRAWING NPS-006)
- 3. BITUTHENE MASTIC, BITUTHENE LIQUID MEMBRANE, OR GCP APPROVED SEALANT 1-INCH TROWELED BEAD
- 4. PERM-A-BARRIER® WALL FLASHING
  (STAR CUT AT BOLT) PRIME
  SUBSTRATE WHERE REQUIRED
- 5. MORTAR COLLECTION MESH
- 6. MASONRY WEEP/VENT
- 7. PERM-A-BARRIER® \$100,
  PERM-A-BARRIER® LIQUID FLASHING,
  BITUTHENE MASTIC, OR BITUTHENE
  LIQUID MEMBRANE
- 8. CONTINUOUS SHELF ANGLE SUPPORT PER STRUCTURAL
- 9. SHEET METAL FLASHING PER ARCH
- 10. PERM-A-BARRIER® SELF-ADHERED FLASHING\*

### **OPTION 2**



DD A WILLO

NIDC OOI

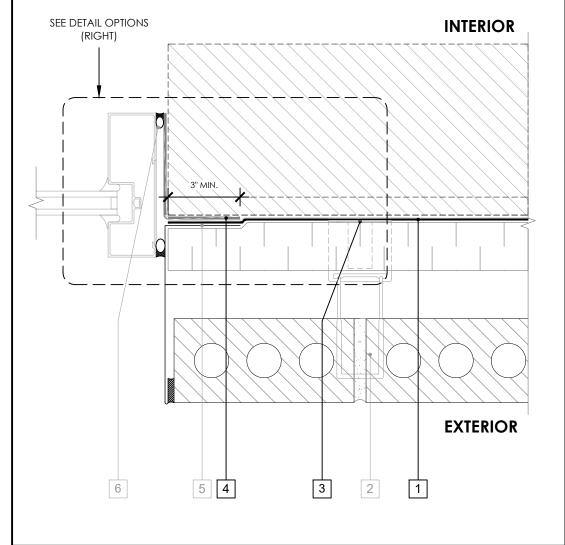
### **GENERAL NOTES**

- Detail not suitable for all climates. Avoiding excessive moisture accumulation in exterior walls is dependent on many factors including proper
  placement of insulation and water, air, and vapor control layers in the wall. Confirm membranes are suitable for project specific service
  temperatures. For assistance with exterior wall design, consult with a building science professional.
- 2. Install all GCP products in accordance with GCP Product Data Sheets and GCP recommendations.
- 3. GCP products are indicated in the detail legend in **BOLDFACE** font. Detail components by others are indicated in GRAY FONT. Install components per manufacturer and project specific requirements.

WINDOW HEAD DETAIL



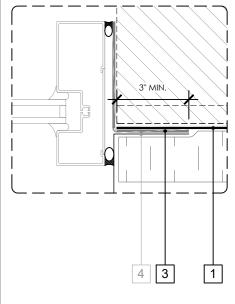
WINDOW HEAD DETAIL -	DRAWING:	NP3-001	
MASONRY CLADDING	SCALE:	3" = 1'	
PERM-A-BARRIER® NPS	EFFECTIVE DATE:	2020.05.21	
MEMBRANE 77	SUPERCEDES:	NEW	



### LEGEND

- 1. PERM-A-BARRIER® NPS MEMBRANE
- 2. MASONRY ANCHOR DETAILING (SEE DRAWING NPS-006)
- 3. PERM-A-BARRIER® S100,
  PERM-A-BARRIER® LIQUID FLASHING,
  BITUTHENE MASTIC, OR BITUTHENE
  LIQUID MEMBRANE AROUND
  FASTENER IF REQUIRED
- 4. PERM-A-BARRIER® SELF-ADHERED FLASHING\*
- 5. SHEET METAL FLASHING PER ARCH
- 6. INTERIOR AIR SEALANT OVER BACKER ROD

### **OPTION 2**



### **GENERAL NOTES**

- 1. Detail not suitable for all climates. Avoiding excessive moisture accumulation in exterior walls is dependent on many factors including proper placement of insulation and water, air, and vapor control layers in the wall. Confirm membranes are suitable for project specific service temperatures. For assistance with exterior wall design, consult with a building science professional.
- 2. Install all GCP products in accordance with GCP Product Data Sheets and GCP recommendations.
- 3. GCP products are indicated in the detail legend in **BOLDFACE** font. Detail components by others are indicated in GRAY FONT. Install components per manufacturer and project specific requirements.

\*Refer to air barrier system product data sheet for acceptable SELF-ADHERED FLASHING\* products.



## WINDOW JAMB DETAIL MASONRY CLADDING PERM-A-BARRIER® NPS MEMBRANE 78 DRAWING: NPS-002 SCALE: 3" = 1' EFFECTIVE DATE: 2020.05.21 SUPERCEDES: NEW

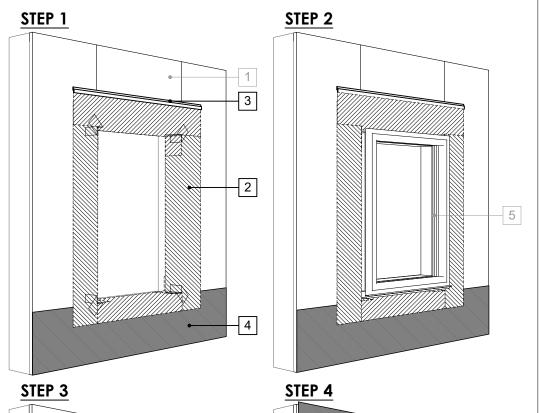
### **LEGEND** 1. NON-FLANGED WINDOW SYSTEM 2. INTERIOR AIR SEALANT OVER BACKER ROD **OPTION 1** 3. SHEET METAL FLASHING SANDWICHED BETWEEN INTERMITTENT SHIMS 4. PERM-A-BARRIER® SELF-ADHERED FLASHING\* 5. PERM-A-BARRIER® NPS MEMBRANE 6. PERM-A-BARRIER® \$100. PERM-A-BARRIER® LIQUID FLASHING, **BITUTHENE MASTIC, OR BITUTHENE** LIQUID MEMBRANE SEE DETAIL OPTIONS (RIGHT) **OPTION 2** 6 4 5 **EXTERIOR** NTERIOR

### **GENERAL NOTES**

- 1. Detail not suitable for all climates. Avoiding excessive moisture accumulation in exterior walls is dependent on many factors including proper placement of insulation and water, air, and vapor control layers in the wall. Confirm membranes are suitable for project specific service temperatures. For assistance with exterior wall design, consult with a building science professional.
- 2. Install all GCP products in accordance with GCP Product Data Sheets and GCP recommendations.
- 3. GCP products are indicated in the detail legend in **BOLDFACE** font. Detail components by others are indicated in GRAY FONT. Install components per manufacturer and project specific requirements.



WINDOW SILL DETAIL -	DRAWING:	NPS-003
MASONRY CLADDING	SCALE:	3" = 1'
PERM-A-BARRIER <sup>®</sup> NPS MEMBRANE 79	EFFECTIVE DATE:	2020.05.21
	SUPERCEDES:	NEW



- 1. SHEATHING SUBSTRATE
- 2. PERM-A-BARRIER® DETAIL
  MEMBRANE, NPS DETAIL MEMBRANE,
  ALUMINUM FLASHING, OR WALL
  FLASHING PRIME SUBSTRATE WHERE
  REQUIRED; SEE NPS-003 (3D-2)
- 3. PERM-A-BARRIER® \$100,
  PERM-A-BARRIER® LIQUID FLASHING,
  BITUTHENE MASTIC, OR BITUTHENE
  LIQUID MEMBRANE 1-INCH
  TROWELED BEAD
- 4. PERM-A-BARRIER® NPS MEMBRANE
- 5. WINDOW PER ARCH



4

- CONTINUOUS AIR AND WATER SEAL AT PERIMETER OF FENESTRATION, FENESTRATION ATTACHMENT, AND DRAINAGE OF ROUGH OPENING TO BE PER PROJECT SPECIFIC REQUIREMENTS
- SEAL ALL NON-WATER SHEDDING EDGES WITH ACCEPTABLE SEALANT
- OPTIONAL: WINDOW FLASHING
  SEQUENCE CAN BE COMPLETED
  AFTER FIELD APPLICATION OF
  PERM-A-BARRIER® NPS MEMBRANE



- 1. Detail not suitable for all climates. Avoiding excessive moisture accumulation in exterior walls is dependent on many factors including proper placement of insulation and water, air, and vapor control layers in the wall. Confirm membranes are suitable for project specific service temperatures. For assistance with exterior wall design, consult with a building science professional.
- 2. Install all GCP products in accordance with GCP Product Data Sheets and GCP recommendations.

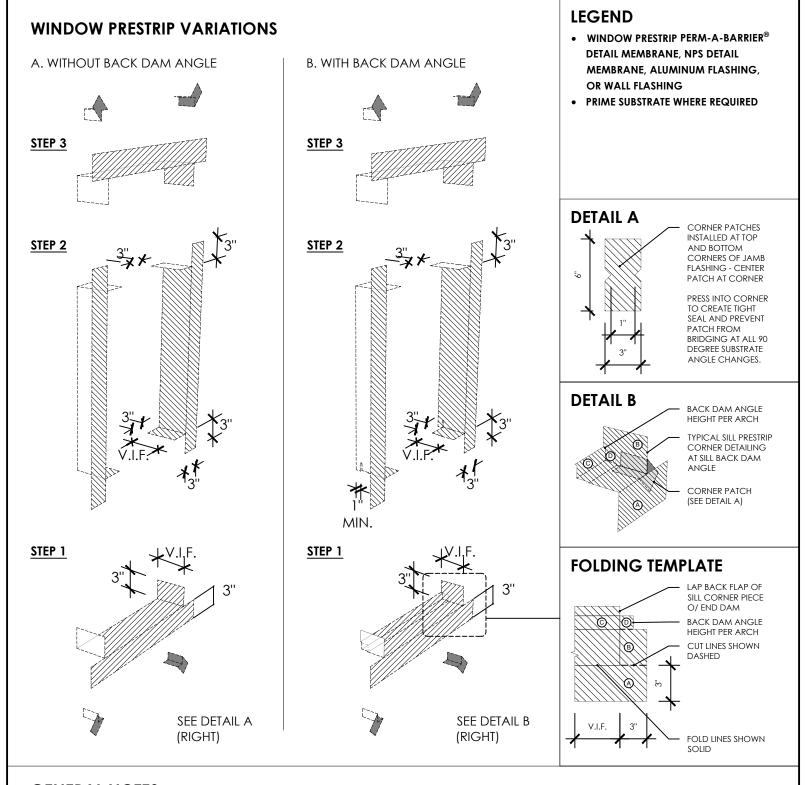
4

GCP products are indicated in the detail legend in BOLDFACE font. Detail components by others are indicated in GRAY FONT. Install
components per manufacturer and project specific requirements.

\*Refer to air barrier system product data sheet for acceptable self-adhered flashing products.

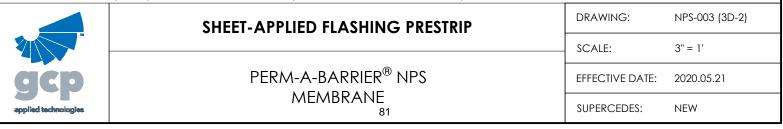


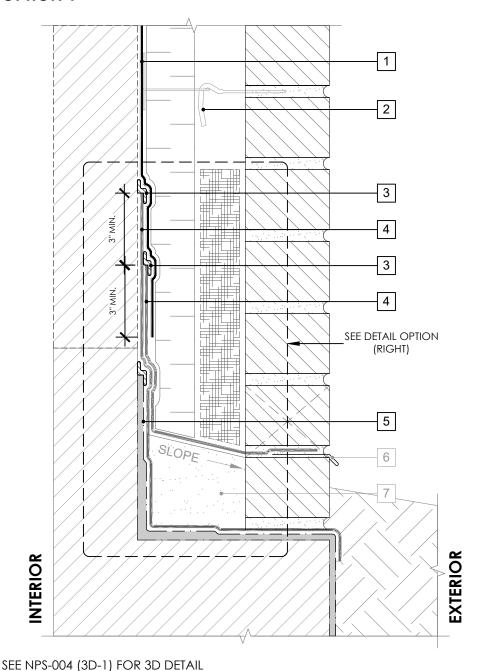
### WINDOW FLASHING SEQUENCE SHEET APPLIED FLASHING PERM-A-BARRIER® NPS MEMBRANE SUPERCEDES: NEW DRAWING: NPS-003 (3D-1) SCALE: 3" = 1' EFFECTIVE DATE: 2020.05.21



### **GENERAL NOTES**

- 1. Detail not suitable for all climates. Avoiding excessive moisture accumulation in exterior walls is dependent on many factors including proper placement of insulation and water, air, and vapor control layers in the wall. Confirm membranes are suitable for project specific service temperatures. For assistance with exterior wall design, consult with a building science professional.
- 2. Install all GCP products in accordance with GCP Product Data Sheets and GCP recommendations.
- 3. GCP products are indicated in the detail legend in **BOLDFACE** font. Detail components by others are indicated in GRAY FONT. Install components per manufacturer and project specific requirements.

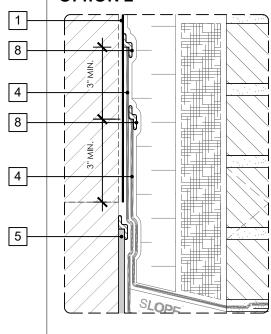




### LEGEND

- 1. PERM-A-BARRIER® NPS MEMBRANE
- 2. MASONRY ANCHOR DETAILING (SEE DRAWING NPS-006)
- 3. BITUTHENE MASTIC, BITUTHENE LIQUID MEMBRANE, OR GCP APPROVED SEALANT 1-INCH TROWELED BEAD
- 4. PERM-A-BARRIER® WALL FLASHING PRIME SUBSTRATE WHERE REQUIRED
- 5. BELOW GRADE WATERPROOFING SYSTEM - SEE GCPAT.COM
- 6. SHEET METAL FLASHING PER ARCH
- 7. GROUT SOLID TO HEIGHT OF CURB SLOPE TOP
- 8. PERM-A-BARRIER® \$100,
  PERM-A-BARRIER® LIQUID FLASHING,
  BITUTHENE MASTIC, OR BITUTHENE
  LIQUID MEMBRANE 1-INCH
  TROWELED BEAD

### OPTION 2



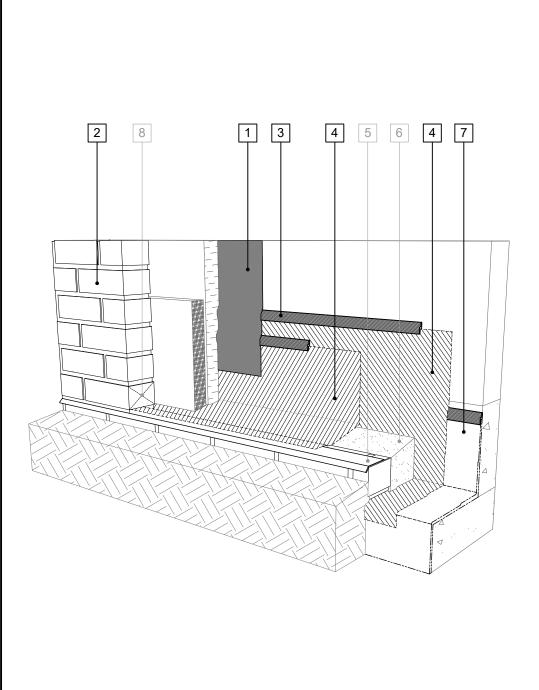
SEE NPS-004 (3D-2) FOR 3D DETAIL

### **GENERAL NOTES**

- 1. Detail not suitable for all climates. Avoiding excessive moisture accumulation in exterior walls is dependent on many factors including proper placement of insulation and water, air, and vapor control layers in the wall. Confirm membranes are suitable for project specific service temperatures. For assistance with exterior wall design, consult with a building science professional.
- 2. Install all GCP products in accordance with GCP Product Data Sheets and GCP recommendations.
- 3. GCP products are indicated in the detail legend in **BOLDFACE** font. Detail components by others are indicated in GRAY FONT. Install components per manufacturer and project specific requirements.



BASE OF WALL DEIAIL -	DRAWING:	NPS-004
MASONRY CLADDING	SCALE:	3" = 1'
PERM-A-BARRIER® NPS	EFFECTIVE DATE:	2020.05.21
MEMBRANE 82	SUPERCEDES:	NEW



- 1. PERM-A-BARRIER® NPS MEMBRANE
- 2. MASONRY ANCHOR DETAILING (SEE DRAWING NPS-006)
- 3. BITUTHENE MASTIC, BITUTHENE LIQUID MEMBRANE, OR GCP APPROVED SEALANT 1-INCH TROWELED BEAD
- 4. PERM-A-BARRIER® WALL FLASHING PRIME SUBSTRATE WHERE REQUIRED
- 5. SHEET METAL FLASHING PER ARCH
- 6. GROUT SOLID TO HEIGHT OF CURB SLOPE TOP
- 7. BELOW GRADE WATERPROOFING SYSTEM - SEE GCPAT.COM
- 8. MASONRY WEEP/VENT

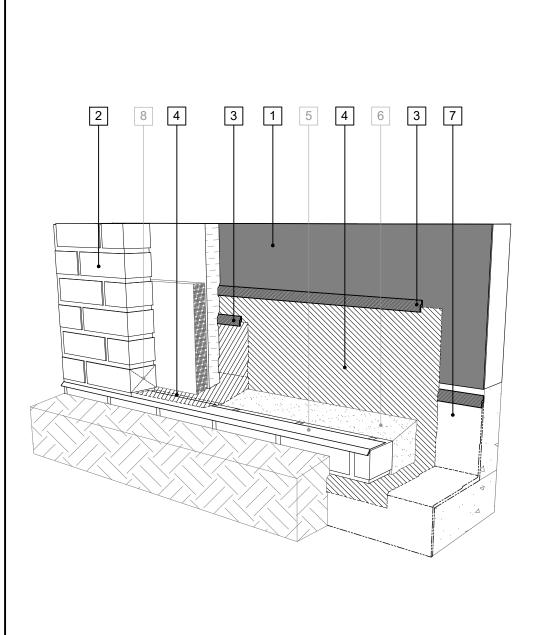
SEE NPS-004 (OPTION 1) FOR 2D DETAIL

### **GENERAL NOTES**

- Detail not suitable for all climates. Avoiding excessive moisture accumulation in exterior walls is dependent on many factors including proper
  placement of insulation and water, air, and vapor control layers in the wall. Confirm membranes are suitable for project specific service
  temperatures. For assistance with exterior wall design, consult with a building science professional.
- 2. Install all GCP products in accordance with GCP Product Data Sheets and GCP recommendations.
- 3. GCP products are indicated in the detail legend in **BOLDFACE** font. Detail components by others are indicated in GRAY FONT. Install components per manufacturer and project specific requirements.



OF WALL FLASHING SEQUENCE (OPIION 1) -	DRAWING:	NPS-004 (3D-1)
MASONRY CLADDING	SCALE:	3" = 1'
PERM-A-BARRIER® NPS	EFFECTIVE DATE:	2020.05.21
MEMBRANE 83	SUPERCEDES:	NEW



- 1. PERM-A-BARRIER® NPS MEMBRANE
- 2. MASONRY ANCHOR DETAILING (SEE DRAWING NPS-006)
- 3. PERM-A-BARRIER® S100,
  PERM-A-BARRIER® LIQUID FLASHING,
  BITUTHENE MASTIC, OR BITUTHENE
  LIQUID MEMBRANE 1-INCH
  TROWELED BEAD
- 4. PERM-A-BARRIER® WALL FLASHING PRIME SUBSTRATE WHERE REQUIRED
- 5. SHEET METAL FLASHING PER ARCH
- 6. GROUT SOLID TO HEIGHT OF CURB SLOPE TOP
- 7. BELOW GRADE WATERPROOFING SYSTEM - SEE GCPAT.COM
- 8. MASONRY WEEP/VENT

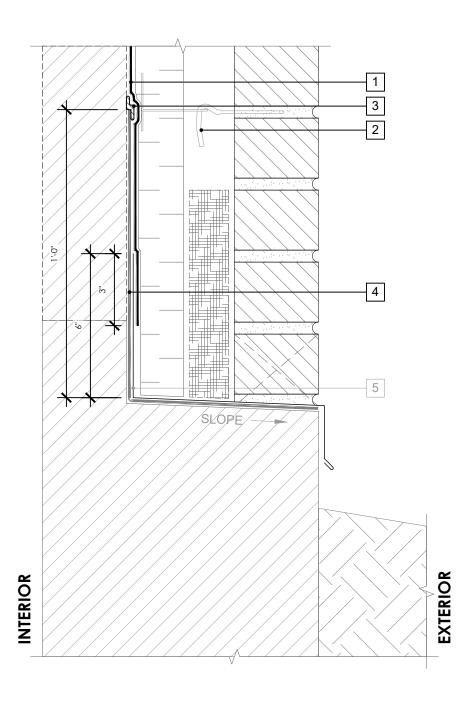
SEE NPS-004 (OPTION 2) FOR 2D DETAIL

### **GENERAL NOTES**

- Detail not suitable for all climates. Avoiding excessive moisture accumulation in exterior walls is dependent on many factors including proper
  placement of insulation and water, air, and vapor control layers in the wall. Confirm membranes are suitable for project specific service
  temperatures. For assistance with exterior wall design, consult with a building science professional.
- 2. Install all GCP products in accordance with GCP Product Data Sheets and GCP recommendations.
- 3. GCP products are indicated in the detail legend in **BOLDFACE** font. Detail components by others are indicated in GRAY FONT. Install components per manufacturer and project specific requirements.



BASE OF WALL FLASHING SEQUENCE (OPTION 2) -	DRAWING:	NPS-004 (3D-2)
MASONRY CLADDING	SCALE:	3" = 1'
PERM-A-BARRIER® NPS	EFFECTIVE DATE:	2020.05.21
MEMBRANE 84	SUPERCEDES:	NEW



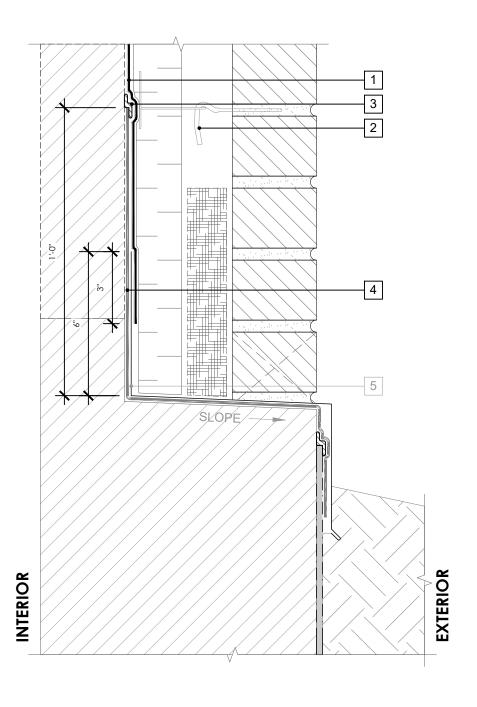
- 1. PERM-A-BARRIER® NPS MEMBRANE
- 2. MASONRY ANCHOR DETAILING (SEE DRAWING NPS-006)
- 3. BITUTHENE MASTIC, BITUTHENE LIQUID MEMBRANE, OR GCP APPROVED SEALANT 1-INCH TROWELED BEAD
- 4. PERM-A-BARRIER® WALL FLASHING
- 5. SHEET METAL FLASHING PER ARCH

### **GENERAL NOTES**

- 1. Detail not suitable for all climates. Avoiding excessive moisture accumulation in exterior walls is dependent on many factors including proper placement of insulation and water, air, and vapor control layers in the wall. Confirm membranes are suitable for project specific service temperatures. For assistance with exterior wall design, consult with a building science professional.
- 2. Install all GCP products in accordance with GCP Product Data Sheets and GCP recommendations.
- 3. GCP products are indicated in the detail legend in **BOLDFACE** font. Detail components by others are indicated in GRAY FONT. Install components per manufacturer and project specific requirements.



BASE OF WALL DETAIL (ALTERNATE 1) -	DRAWING:	NPS-004 (ALT 1)
MASONRY CLADDING	SCALE:	3" = 1'
PERM-A-BARRIER® NPS	EFFECTIVE DATE:	2020.05.21
MEMBRANE 85	SUPERCEDES:	NEW



- 1. PERM-A-BARRIER® NPS MEMBRANE
- 2. MASONRY ANCHOR DETAILING (SEE DRAWING NPS-006)
- 3. BITUTHENE MASTIC, BITUTHENE LIQUID MEMBRANE, OR GCP APPROVED SEALANT 1-INCH TROWELED BEAD
- 4. PERM-A-BARRIER® WALL FLASHING
- 5. SHEET METAL FLASHING PER ARCH

### **NOTE**

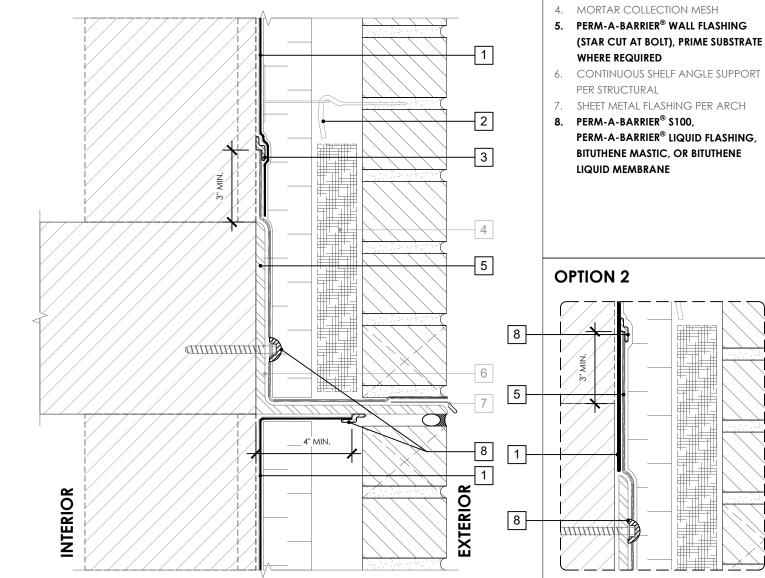
 CONSULT GCP FOR BELOW GRADE WATERPROOFING COMPATIBILITY AND CONNECTION

### **GENERAL NOTES**

- 1. Detail not suitable for all climates. Avoiding excessive moisture accumulation in exterior walls is dependent on many factors including proper placement of insulation and water, air, and vapor control layers in the wall. Confirm membranes are suitable for project specific service temperatures. For assistance with exterior wall design, consult with a building science professional.
- 2. Install all GCP products in accordance with GCP Product Data Sheets and GCP recommendations.
- GCP products are indicated in the detail legend in BOLDFACE font. Detail components by others are indicated in GRAY FONT. Install
  components per manufacturer and project specific requirements.



BASE OF WALL DETAIL (ALTERNATE 2) -	DRAWING:	NPS-004 (ALT 2)
MASONRY CLADDING	SCALE:	3" = 1'
PERM-A-BARRIER® NPS	EFFECTIVE DATE:	2020.05.21
MEMBRANE 86	SUPERCEDES:	NEW



### **GENERAL NOTES**

SEE NPS-005 (3D-1) FOR 3D DETAIL

- Detail not suitable for all climates. Avoiding excessive moisture accumulation in exterior walls is dependent on many factors including proper
  placement of insulation and water, air, and vapor control layers in the wall. Confirm membranes are suitable for project specific service
  temperatures. For assistance with exterior wall design, consult with a building science professional.
- 2. Install all GCP products in accordance with GCP Product Data Sheets and GCP recommendations.
- 3. GCP products are indicated in the detail legend in **BOLDFACE** font. Detail components by others are indicated in GRAY FONT. Install components per manufacturer and project specific requirements.

\*Refer to air barrier system product data sheet for acceptable SELF-ADHERED FLASHING\* products.



FLOOK LINE DETAIL -	DRAWING:	NPS-005
MASONRY CLADDING	SCALE:	3" = 1'
PERM-A-BARRIER® NPS	EFFECTIVE DATE:	2020.05.21
MEMBRANE 87	SUPERCEDES:	NEW

**LEGEND** 

PERM-A-BARRIER® NPS MEMBRANE
 MASONRY ANCHOR DETAILING (SEE

3. BITUTHENE MASTIC, BITUTHENE LIQUID MEMBRANE, OR GCP APPROVED SEALANT - 1-INCH TROWELED BEAD

SEE NPS-005 (3D-2) FOR 3D DETAIL

**DRAWING NPS-006)** 

# 2 4 | 3 | 5 6 SEE NPS-005 (OPTION 1) FOR 2D DETAIL

### LEGEND

- 1. PERM-A-BARRIER® NPS MEMBRANE
- 2. MASONRY ANCHOR DETAILING (SEE DRAWING NPS-006)
- 3. BITUTHENE MASTIC, BITUTHENE LIQUID MEMBRANE, OR GCP APPROVED SEALANT 1-INCH TROWELED BEAD
- 4. MORTAR COLLECTION MESH
- PERM-A-BARRIER® WALL FLASHING,
   PRIME SUBSTRATE WHERE REQUIRED
- 6. CONTINUOUS SHELF ANGLE SUPPORT PER STRUCTURAL
- 7. SHEET METAL FLASHING PER ARCH
- 8. PERM-A-BARRIER® S100,
  PERM-A-BARRIER® LIQUID FLASHING,
  BITUTHENE MASTIC, OR BITUTHENE
  LIQUID MEMBRANE

**GENERAL NOTES** 

- Detail not suitable for all climates. Avoiding excessive moisture accumulation in exterior walls is dependent on many factors including proper
  placement of insulation and water, air, and vapor control layers in the wall. Confirm membranes are suitable for project specific service
  temperatures. For assistance with exterior wall design, consult with a building science professional.
- 2. Install all GCP products in accordance with GCP Product Data Sheets and GCP recommendations.
- GCP products are indicated in the detail legend in BOLDFACE font. Detail components by others are indicated in GRAY FONT. Install
  components per manufacturer and project specific requirements.



FLOOR LINE FLASHING SEQUENCE (OPT. 1) -	DRAWING:	NPS-005 (3D-1)
MASONRY CLADDING	SCALE:	3" = 1'
PERM-A-BARRIER® NPS	EFFECTIVE DATE:	2020.05.21
MEMBRANE 88	SUPERCEDES:	NEW

# 5 1 3 2 SEE NPS-005 (OPTION 2) FOR 2D DETAIL

### LEGEND

- 1. PERM-A-BARRIER® NPS MEMBRANE
- 2. MASONRY ANCHOR DETAILING (SEE DRAWING NPS-006)
- 3. PERM-A-BARRIER® S100,
  PERM-A-BARRIER® LIQUID FLASHING,
  BITUTHENE MASTIC, OR BITUTHENE
  LIQUID MEMBRANE 1-INCH
  TROWELED BEAD
- 4. MORTAR COLLECTION MESH
- 5. PERM-A-BARRIER® WALL FLASHING,
  PRIME SUBSTRATE WHERE REQUIRED
- 6. CONTINUOUS SHELF ANGLE SUPPORT PER STRUCTURAL
- 7. SHEET METAL FLASHING PER ARCH

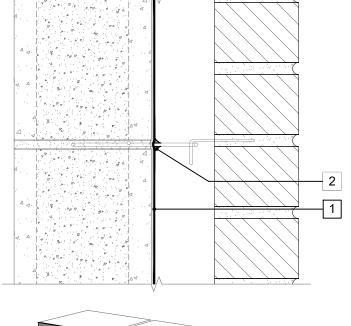
### **GENERAL NOTES**

- Detail not suitable for all climates. Avoiding excessive moisture accumulation in exterior walls is dependent on many factors including proper
  placement of insulation and water, air, and vapor control layers in the wall. Confirm membranes are suitable for project specific service
  temperatures. For assistance with exterior wall design, consult with a building science professional.
- 2. Install all GCP products in accordance with GCP Product Data Sheets and GCP recommendations.
- 3. GCP products are indicated in the detail legend in **BOLDFACE** font. Detail components by others are indicated in GRAY FONT. Install components per manufacturer and project specific requirements.



FLOOR LINE FLASHING SEQUENCE (OPT. 2) -	DRAWING:	NPS-005 (3D-2)
MASONRY CLADDING	SCALE:	3" = 1'
PERM-A-BARRIER® NPS	EFFECTIVE DATE:	2020.05.21
MEMBRANE 89	SUPERCEDES:	NEW

### **SECTION VIEW**

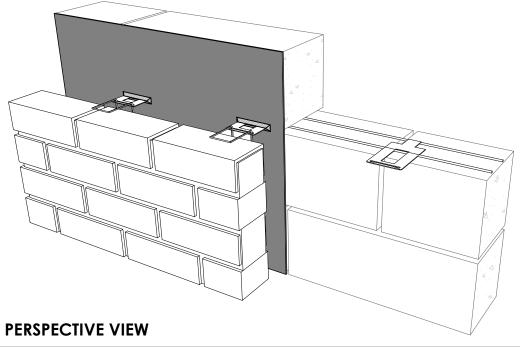


### LEGEND

- 1. PERM-A-BARRIER® NPS MEMBRANE
- 2. PERM-A-BARRIER® \$100,
  PERM-A-BARRIER® LIQUID FLASHING,
  BITUTHENE MASTIC, OR BITUTHENE
  LIQUID MEMBRANE FILLET
  SURROUNDING WIRE TIE PENETRATION

### NOTE

 ALL CMU JOINTS TO BE STRUCK FULL AND FLUSH



### **GENERAL NOTES**

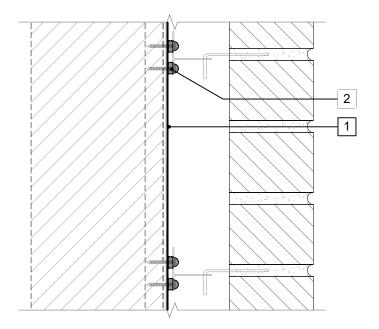
- 1. Detail not suitable for all climates. Avoiding excessive moisture accumulation in exterior walls is dependent on many factors including proper placement of insulation and water, air, and vapor control layers in the wall. Confirm membranes are suitable for project specific service temperatures. For assistance with exterior wall design, consult with a building science professional.
- 2. Install all GCP products in accordance with GCP Product Data Sheets and GCP recommendations.
- 3. GCP products are indicated in the detail legend in **BOLDFACE** font. Detail components by others are indicated in GRAY FONT. Install components per manufacturer and project specific requirements.

\*Refer to air barrier system product data sheet for acceptable SELF-ADHERED FLASHING\* products.



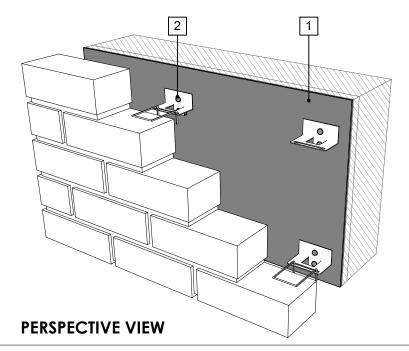
### MASONRY ANCHOR DETAIL CMU SUBSTRATE PERM-A-BARRIER® NPS MEMBRANE SCALE: 3" = 1' EFFECTIVE DATE: 2020.05.21 SUPERCEDES: NEW

### **SECTION VIEW**



### LEGEND

- 1. PERM-A-BARRIER® NPS MEMBRANE
- 2. PERM-A-BARRIER® \$100,
  PERM-A-BARRIER® LIQUID FLASHING,
  BITUTHENE MASTIC, OR BITUTHENE
  LIQUID MEMBRANE AROUND
  FASTENER AT FRONT AND BACK FACE
  OF MASONRY ANCHOR

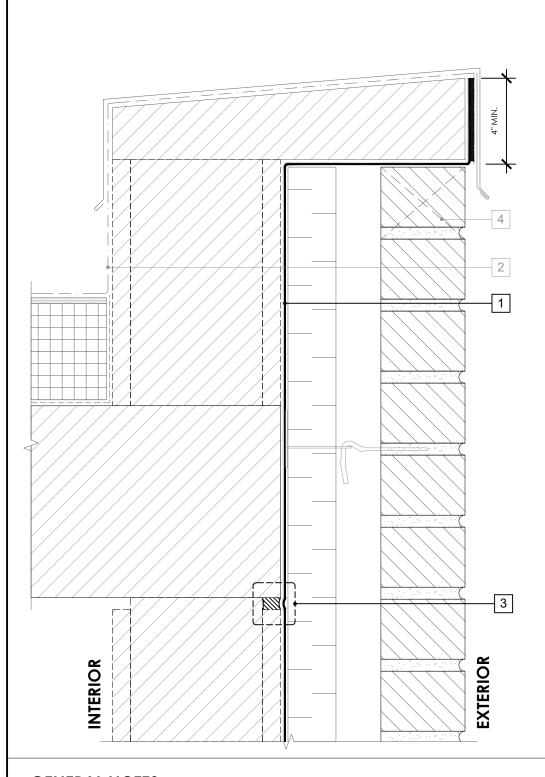


### **GENERAL NOTES**

- 1. Detail not suitable for all climates. Avoiding excessive moisture accumulation in exterior walls is dependent on many factors including proper placement of insulation and water, air, and vapor control layers in the wall. Confirm membranes are suitable for project specific service temperatures. For assistance with exterior wall design, consult with a building science professional.
- 2. Install all GCP products in accordance with GCP Product Data Sheets and GCP recommendations.
- 3. GCP products are indicated in the detail legend in **BOLDFACE** font. Detail components by others are indicated in GRAY FONT. Install components per manufacturer and project specific requirements.



MASONRY ANCHOR DETAIL -	DRAWING:	NPS-006B
FRAMED SUBSTRATE	SCALE:	3" = 1'
PERM-A-BARRIER® NPS	EFFECTIVE DATE:	2020.05.21
MEMBRANE 91	SUPERCEDES:	NEW



- 1. PERM-A-BARRIER® NPS MEMBRANE
- 2. ROOF MEMBRANE AND ROOF DETAILS
- 3. SEE CONTROL JOINT DETAIL NPS-009
- 4. MASONRY WEEP/VENT

### **NOTE**

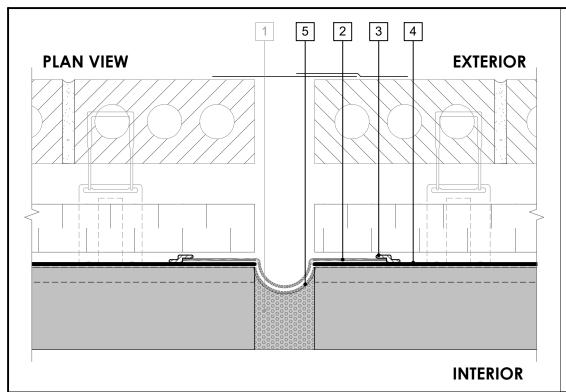
CONSULT GCP & ROOFING
 MANUFACTURER FOR
 COMPATIBILITY AND CONNECTION
 AT ROOF INTERFACE

### **GENERAL NOTES**

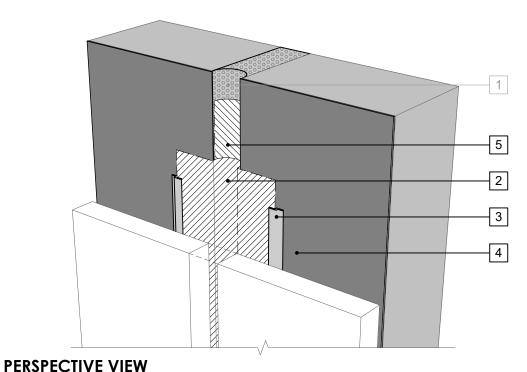
- 1. Detail not suitable for all climates. Avoiding excessive moisture accumulation in exterior walls is dependent on many factors including proper placement of insulation and water, air, and vapor control layers in the wall. Confirm membranes are suitable for project specific service temperatures. For assistance with exterior wall design, consult with a building science professional.
- 2. Install all GCP products in accordance with GCP Product Data Sheets and GCP recommendations.
- 3. GCP products are indicated in the detail legend in **BOLDFACE** font. Detail components by others are indicated in GRAY FONT. Install components per manufacturer and project specific requirements.



PARAPET DETAIL -	DRAWING:	NPS-007
MASONRY CLADDING	SCALE:	3" = 1'
PERM-A-BARRIER® NPS	EFFECTIVE DATE:	2020.05.21
MEMBRANE 92	SUPERCEDES:	NEW



- COMPRESSIBLE JOINT FILLER MAXIMUM 4-INCH WIDE JOINT
   CAPABLE OF A MAXIMUM 50%
   MOVEMENT IN COMPRESSION AND
   ELONGATION
- 2. PERM-A-BARRIER® SELF-ADHERED FLASHING\*
- 3. PERM-A-BARRIER® \$100,
  PERM-A-BARRIER® LIQUID FLASHING,
  BITUTHENE MASTIC, OR BITUTHENE
  LIQUID MEMBRANE 1-INCH
  TROWELED BEAD
- 4. PERM-A-BARRIER® NPS MEMBRANE
- 5. PERM-A-BARRIER® SELF-ADHERED FLASHING\* INVERTED STRIP



### NOTE

- WIDTH OF THE INVERTED STRIP SHALL
  BE TWICE THE WIDTH OF THE
  EXPANSION JOINT TO
  ACCOMMODATE MOVEMENT ALL
  SEAMS, OVERLAPS, JOINTS, AND
  EDGES SEALED WITH \$100
- MAXIMUM 4 INCH WIDE JOINT CAPABLE OF A MAXIMUM 50% MOVEMENT IN COMPRESSION AND ELONGATION
- CLADDING AND CLOSURE BY OTHERS NOT SHOWN FOR CLARITY

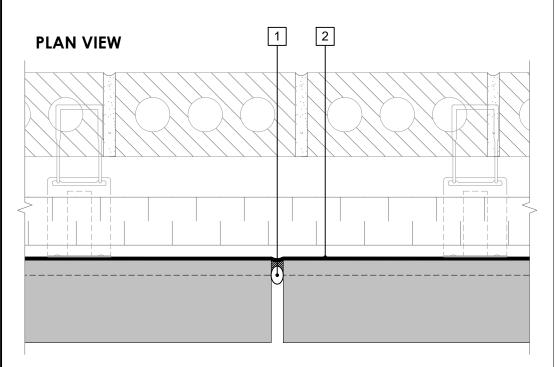
### GENERAL NOTES

- Detail not suitable for all climates. Avoiding excessive moisture accumulation in exterior walls is dependent on many factors including proper
  placement of insulation and water, air, and vapor control layers in the wall. Confirm membranes are suitable for project specific service
  temperatures. For assistance with exterior wall design, consult with a building science professional.
- 2. Install all GCP products in accordance with GCP Product Data Sheets and GCP recommendations.
- GCP products are indicated in the detail legend in BOLDFACE font. Detail components by others are indicated in GRAY FONT. Install
  components per manufacturer and project specific requirements.

\*Refer to air barrier system product data sheet for acceptable SELF-ADHERED FLASHING\* products.



### EXPANSION JOINT DETAIL MASONRY CLADDING PERM-A-BARRIER® NPS MEMBRANE 93 DRAWING: NPS-008 SCALE: 3" = 1' EFFECTIVE DATE: 2020.05.21 SUPERCEDES: NEW

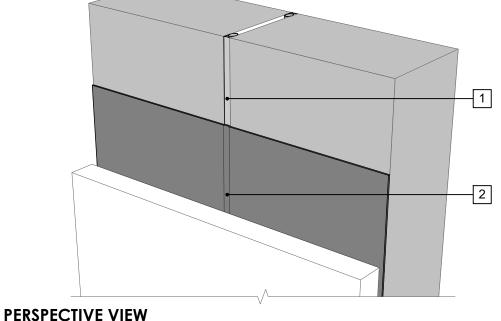


- 1. BACKER ROD AND COMPATIBLE SEALANT
- 2. PERM-A-BARRIER® NPS MEMBRANE



### **NOTE**

MAX 1/2-INCH JOINT CAPABLE OF
 MAXIMUM 10% MOVEMENT IN
 COMPRESSION AND ELONGATION

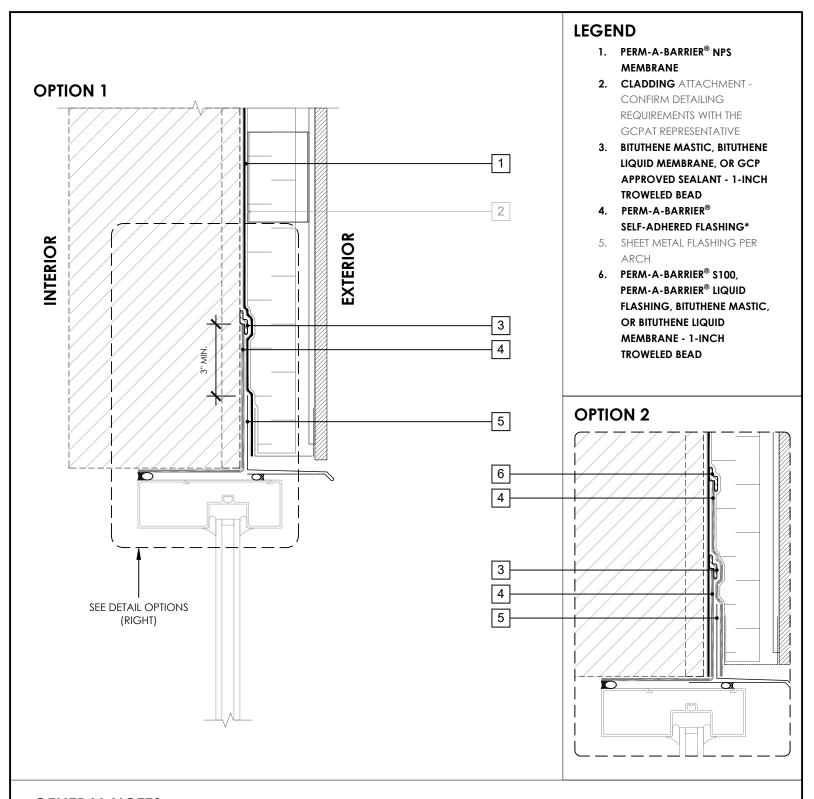


### **GENERAL NOTES**

- 1. Detail not suitable for all climates. Avoiding excessive moisture accumulation in exterior walls is dependent on many factors including proper placement of insulation and water, air, and vapor control layers in the wall. Confirm membranes are suitable for project specific service temperatures. For assistance with exterior wall design, consult with a building science professional.
- 2. Install all GCP products in accordance with GCP Product Data Sheets and GCP recommendations.
- 3. GCP products are indicated in the detail legend in **BOLDFACE** font. Detail components by others are indicated in GRAY FONT. Install components per manufacturer and project specific requirements.



CONTROL JOINT DETAIL -	DRAWING:	NPS-009
MASONRY CLADDING	SCALE:	3" = 1'
MEMBRANE	EFFECTIVE DATE:	2020.05.21
	SUPERCEDES:	NEW

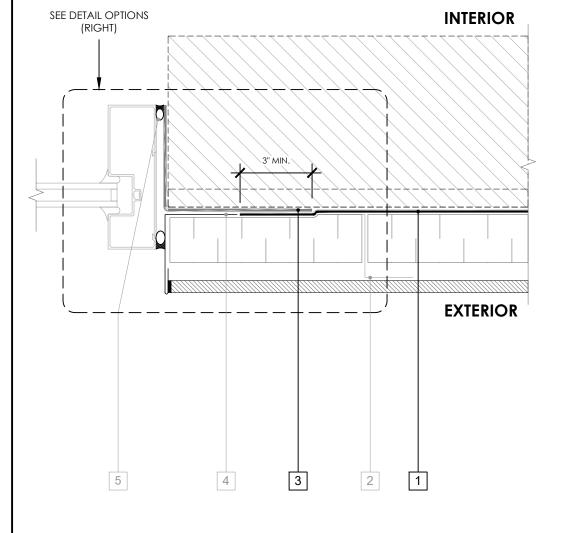


### **GENERAL NOTES**

- 1. Detail not suitable for all climates. Avoiding excessive moisture accumulation in exterior walls is dependent on many factors including proper placement of insulation and water, air, and vapor control layers in the wall. Confirm membranes are suitable for project specific service temperatures. For assistance with exterior wall design, consult with a building science professional.
- 2. Install all GCP products in accordance with GCP Product Data Sheets and GCP recommendations.
- 3. GCP products are indicated in the detail legend in **BOLDFACE** font. Detail components by others are indicated in GRAY FONT. Install components per manufacturer and project specific requirements.



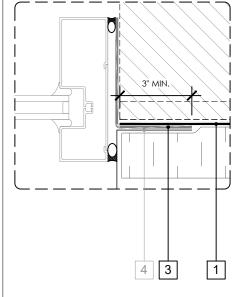
WINDOW HEAD DETAIL -	DRAWING:	NPS-010
NON-MASONRY CLADDING	SCALE:	3" = 1'
PERM-A-BARRIER® NPS	EFFECTIVE DATE:	2020.05.21
MEMBRANE 95	SUPERCEDES:	NEW



### **LEGEND**

- 1. PERM-A-BARRIER® NPS MEMBRANE
- 2. CLADDING ATTACHMENT CONFIRM DETAILING
  REQUIREMENTS WITH THE
  GCPAT REPRESENTATIVE
- 3. PERM-A-BARRIER®
  SELF-ADHERED FLASHING\*
- 4. SHEET METAL FLASHING PER ARCH
- 5. INTERIOR AIR SEALANT OVER BACKER ROD

### **OPTION 2**



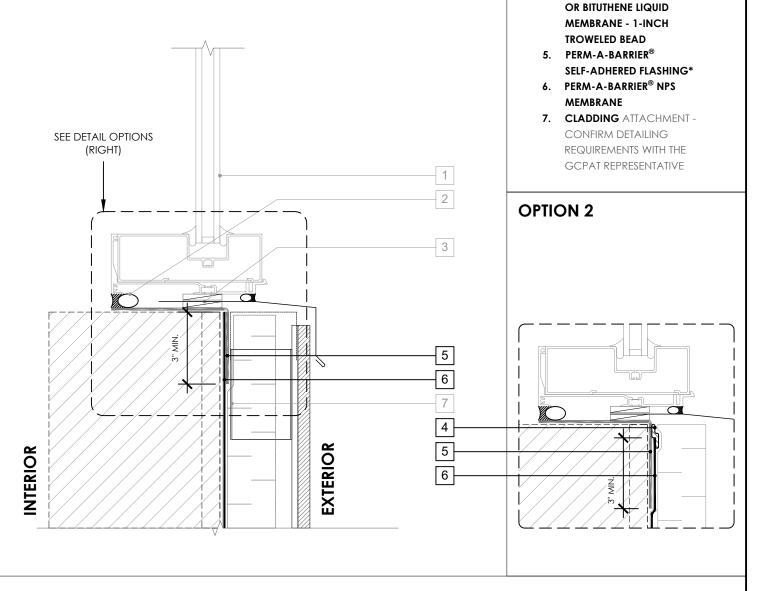
### **GENERAL NOTES**

- 1. Detail not suitable for all climates. Avoiding excessive moisture accumulation in exterior walls is dependent on many factors including proper placement of insulation and water, air, and vapor control layers in the wall. Confirm membranes are suitable for project specific service temperatures. For assistance with exterior wall design, consult with a building science professional.
- 2. Install all GCP products in accordance with GCP Product Data Sheets and GCP recommendations.
- 3. GCP products are indicated in the detail legend in **BOLDFACE** font. Detail components by others are indicated in GRAY FONT. Install components per manufacturer and project specific requirements.

\*Refer to air barrier system product data sheet for acceptable SELF-ADHERED FLASHING\* products.



### WINDOW JAMB DETAIL NON-MASONRY CLADDING PERM-A-BARRIER® NPS MEMBRANE OG DRAWING: NPS-011 SCALE: 3" = 1' EFFECTIVE DATE: 2020.05.21 SUPERCEDES: NEW



**LEGEND** 

1. NON-FLANGED WINDOW

INTERIOR AIR SEALANT OVER

SYSTEM

BACKER ROD

3. SHEET METAL FLASHING
SANDWICHED BETWEEN
INTERMITTENT SHIMS

4. PERM-A-BARRIER® \$100,
PERM-A-BARRIER® LIQUID
FLASHING, BITUTHENE MASTIC,

### **GENERAL NOTES**

- 1. Detail not suitable for all climates. Avoiding excessive moisture accumulation in exterior walls is dependent on many factors including proper placement of insulation and water, air, and vapor control layers in the wall. Confirm membranes are suitable for project specific service temperatures. For assistance with exterior wall design, consult with a building science professional.
- 2. Install all GCP products in accordance with GCP Product Data Sheets and GCP recommendations.
- 3. GCP products are indicated in the detail legend in **BOLDFACE** font. Detail components by others are indicated in GRAY FONT. Install components per manufacturer and project specific requirements.

WINDOW SILL DETAIL -

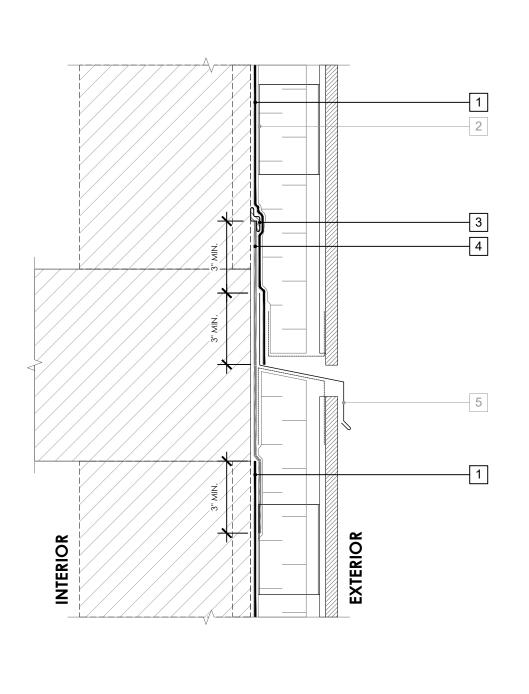
\*Refer to air barrier system product data sheet for acceptable SELF-ADHERED FLASHING\* products.



NON-MASONRY CLADDING	SCALE:	3" = 1'
PERM-A-BARRIER® NPS	EFFECTIVE DATE:	2020.05.21
MEMBRANE 97	SUPERCEDES:	NEW

DRAWING:

NPS-012



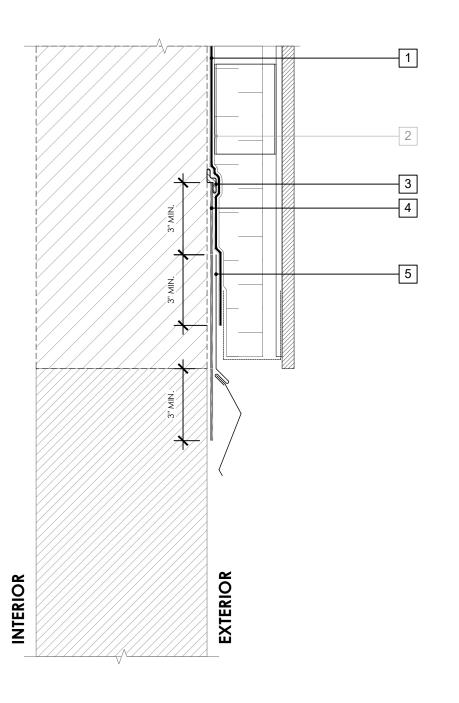
- 1. PERM-A-BARRIER® NPS MEMBRANE
- 2. CLADDING ATTACHMENT CONFIRM DETAILING
  REQUIREMENTS WITH THE
  GCPAT REPRESENTATIVE
- 3. BITUTHENE MASTIC, BITUTHENE LIQUID MEMBRANE, OR GCP APPROVED SEALANT 1-INCH TROWELED BEAD
- 4. PERM-A-BARRIER®
  SELF-ADHERED FLASHING\*
- 5. SHEET METAL FLASHING PER ARCH

### **GENERAL NOTES**

- 1. Detail not suitable for all climates. Avoiding excessive moisture accumulation in exterior walls is dependent on many factors including proper placement of insulation and water, air, and vapor control layers in the wall. Confirm membranes are suitable for project specific service temperatures. For assistance with exterior wall design, consult with a building science professional.
- 2. Install all GCP products in accordance with GCP Product Data Sheets and GCP recommendations.
- 3. GCP products are indicated in the detail legend in **BOLDFACE** font. Detail components by others are indicated in GRAY FONT. Install components per manufacturer and project specific requirements.



FLOOR LINE DETAIL -	DRAWING:	NPS-013
NON-MASONRY CLADDING	SCALE:	3" = 1'
PERM-A-BARRIER® NPS	EFFECTIVE DATE:	2020.05.21
MEMBRANE 98	SUPERCEDES:	NEW



- 1. PERM-A-BARRIER® NPS MEMBRANE
- 2. CLADDING ATTACHMENT CONFIRM DETAILING
  REQUIREMENTS WITH THE
  GCPAT REPRESENTATIVE
- 3. BITUTHENE MASTIC, BITUTHENE LIQUID MEMBRANE, OR GCP APPROVED SEALANT 1-INCH TROWELED BEAD
- 4. PERM-A-BARRIER®

  SELF-ADHERED FLASHING\*
- 5. TWO-PIECE SHEET METAL FLASHING PER ARCH

### NOTE

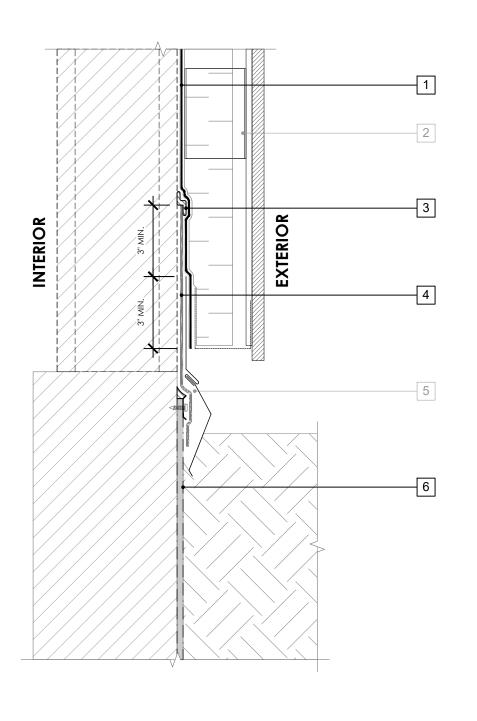
CONFIRM MAXIMUM SERVICE
 TEMPERATURE OF PERM-A-BARRIER
 PRODUCTS DIRECTLY UNDER
 EXPOSED METAL FLASHING

### **GENERAL NOTES**

- 1. Detail not suitable for all climates. Avoiding excessive moisture accumulation in exterior walls is dependent on many factors including proper placement of insulation and water, air, and vapor control layers in the wall. Confirm membranes are suitable for project specific service temperatures. For assistance with exterior wall design, consult with a building science professional.
- 2. Install all GCP products in accordance with GCP Product Data Sheets and GCP recommendations.
- GCP products are indicated in the detail legend in BOLDFACE font. Detail components by others are indicated in GRAY FONT. Install
  components per manufacturer and project specific requirements.



CONCRETE STEM WALL DETAIL -	DRAWING:	NPS-014
NON-MASONRY CLADDING	SCALE:	3" = 1'
PERM-A-BARRIER® NPS	EFFECTIVE DATE:	2020.05.21
MEMBRANE 99	SUPERCEDES:	NEW



- 1. PERM-A-BARRIER® NPS MEMBRANE
- 2. CLADDING ATTACHMENT CONFIRM DETAILING
  REQUIREMENTS WITH THE
  GCPAT REPRESENTATIVE
- 3. BITUTHENE MASTIC, BITUTHENE LIQUID MEMBRANE, OR GCP APPROVED SEALANT 1-INCH TROWELED BEAD
- 4. PERM-A-BARRIER®
  SELF-ADHERED FLASHING\*
- 5. TWO-PIECE SHEET METAL FLASHING PER ARCH
- 6. BELOW GRADE
  WATERPROOFING SYSTEM SEE
  GCPAT.COM

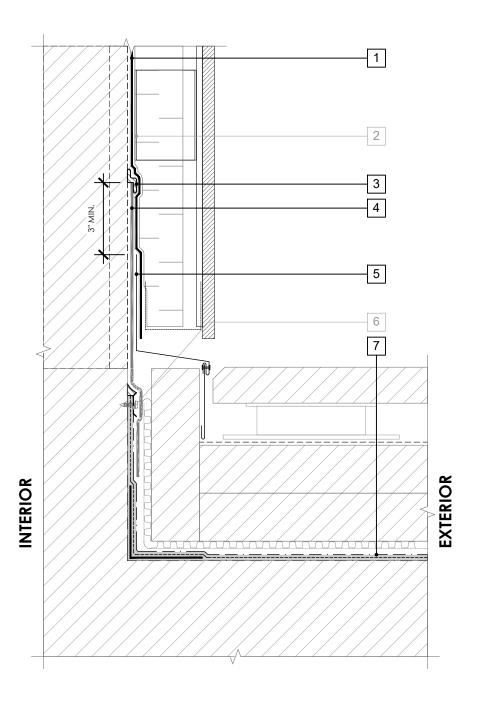
### **GENERAL NOTES**

- 1. Detail not suitable for all climates. Avoiding excessive moisture accumulation in exterior walls is dependent on many factors including proper placement of insulation and water, air, and vapor control layers in the wall. Confirm membranes are suitable for project specific service temperatures. For assistance with exterior wall design, consult with a building science professional.
- 2. Install all GCP products in accordance with GCP Product Data Sheets and GCP recommendations.
- 3. GCP products are indicated in the detail legend in **BOLDFACE** font. Detail components by others are indicated in GRAY FONT. Install components per manufacturer and project specific requirements.

\*Refer to air barrier system product data sheet for acceptable SELF-ADHERED FLASHING\* products.



### BASE-OF-WALL AT GRADE DETAIL NON-MASONRY CLADDING PERM-A-BARRIER® NPS MEMBRANE 100 DRAWING: NPS-015 SCALE: 3" = 1' EFFECTIVE DATE: 2020.05.21 SUPERCEDES: NEW



- 1. PERM-A-BARRIER® NPS MEMBRANE
- 2. CLADDING ATTACHMENT CONFIRM DETAILING
  REQUIREMENTS WITH THE
  GCPAT REPRESENTATIVE
- 3. BITUTHENE MASTIC, BITUTHENE LIQUID MEMBRANE, OR GCP APPROVED SEALANT 1-INCH TROWELED BEAD
- 4. PERM-A-BARRIER®
  SELF-ADHERED FLASHING\*
- 5. SHEET METAL FLASHING PER ARCH
- 6. TERMINATION PER HORIZONTAL WATERPROOFING SYSTEM MANUFACTURER
- 7. HORIZONTAL WATERPROOFING SYSTEM - SEE GCPAT.COM

### NOTE

 CONSULT GCP FOR HORIZONTAL WATERPROOFING COMPATIBILITY AND CONNECTION

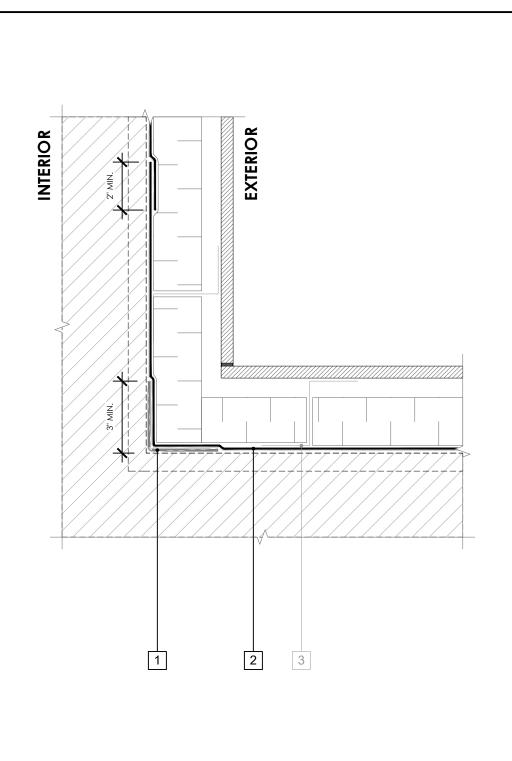
### **GENERAL NOTES**

- Detail not suitable for all climates. Avoiding excessive moisture accumulation in exterior walls is dependent on many factors including proper
  placement of insulation and water, air, and vapor control layers in the wall. Confirm membranes are suitable for project specific service
  temperatures. For assistance with exterior wall design, consult with a building science professional.
- 2. Install all GCP products in accordance with GCP Product Data Sheets and GCP recommendations.
- GCP products are indicated in the detail legend in BOLDFACE font. Detail components by others are indicated in GRAY FONT. Install
  components per manufacturer and project specific requirements.

\*Refer to air barrier system product data sheet for acceptable SELF-ADHERED FLASHING\* products.



## BASE-OF-WALL DETAIL NON-MASONRY CLADDING PERM-A-BARRIER® NPS MEMBRANE 101 DRAWING: NPS-016 SCALE: 3" = 1' EFFECTIVE DATE: 2020.05.21 SUPERCEDES: NEW



- 1. PERM-A-BARRIER®

  SELF-ADHERED FLASHING\*.

  PRIME SUBSTRATE WHERE

  REQUIRED
- 2. PERM-A-BARRIER® NPS MEMBRANE
- 3. CLADDING ATTACHMENT -DETAIL PER GCPAT REQUIREMENTS

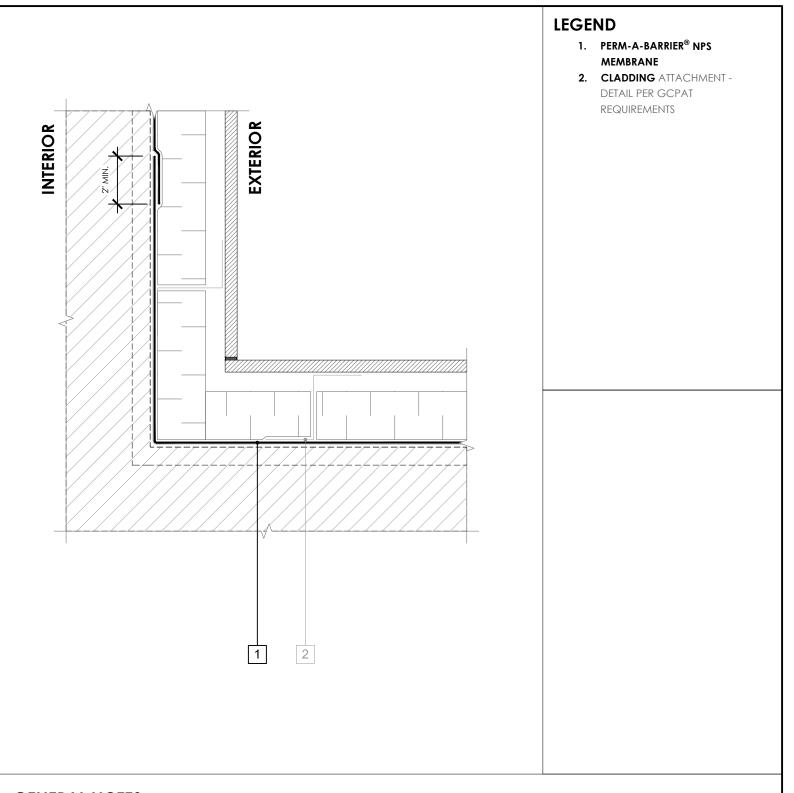
### **GENERAL NOTES**

- 1. Detail not suitable for all climates. Avoiding excessive moisture accumulation in exterior walls is dependent on many factors including proper placement of insulation and water, air, and vapor control layers in the wall. Confirm membranes are suitable for project specific service temperatures. For assistance with exterior wall design, consult with a building science professional.
- 2. Install all GCP products in accordance with GCP Product Data Sheets and GCP recommendations.
- 3. GCP products are indicated in the detail legend in **BOLDFACE** font. Detail components by others are indicated in GRAY FONT. Install components per manufacturer and project specific requirements.

\*Refer to air barrier system product data sheet for acceptable SELF-ADHERED FLASHING\* products.



## INSIDE CORNER DETAIL NON-MASONRY CLADDING PERM-A-BARRIER® NPS MEMBRANE 102 DRAWING: NPS-017 SCALE: 3" = 1' EFFECTIVE DATE: 2020.05.21 SUPERCEDES: NEW



### **GENERAL NOTES**

- 1. Detail not suitable for all climates. Avoiding excessive moisture accumulation in exterior walls is dependent on many factors including proper placement of insulation and water, air, and vapor control layers in the wall. Confirm membranes are suitable for project specific service temperatures. For assistance with exterior wall design, consult with a building science professional.
- 2. Install all GCP products in accordance with GCP Product Data Sheets and GCP recommendations.
- 3. GCP products are indicated in the detail legend in **BOLDFACE** font. Detail components by others are indicated in GRAY FONT. Install components per manufacturer and project specific requirements.

 ${}^*\text{Refer}$  to air barrier system product data sheet for acceptable SELF-ADHERED FLASHING\* products.



# INSIDE CORNER DETAIL (ALTERNATE) NON-MASONRY CLADDING PERM-A-BARRIER® NPS MEMBRANE 103 DRAWING: NPS-017 (ALT) SCALE: 3" = 1' EFFECTIVE DATE: 2020.05.21 SUPERCEDES: NEW

# 2 2" MIN. Z **EXTERIOR** NTERIOR

### **LEGEND**

- 1. PERM-A-BARRIER® DETAIL
  MEMBRANE, NPS DETAIL
  MEMBRANE, ALUMINUM
  FLASHING, OR WALL FLASHING.
  PRIME SUBSTRATE WHERE
  REQUIRED
- 2. PERM-A-BARRIER® NPS MEMBRANE
- 3. CLADDING ATTACHMENT -DETAIL PER GCPAT REQUIREMENTS

### **GENERAL NOTES**

- 1. Detail not suitable for all climates. Avoiding excessive moisture accumulation in exterior walls is dependent on many factors including proper placement of insulation and water, air, and vapor control layers in the wall. Confirm membranes are suitable for project specific service temperatures. For assistance with exterior wall design, consult with a building science professional.
- 2. Install all GCP products in accordance with GCP Product Data Sheets and GCP recommendations.
- 3. GCP products are indicated in the detail legend in **BOLDFACE** font. Detail components by others are indicated in GRAY FONT. Install components per manufacturer and project specific requirements.



OUTSIDE CORNER DETAIL -	DRAWING:	NPS-018
NON-MASONRY CLADDING	SCALE:	3" = 1'
PERM-A-BARRIER® NPS	EFFECTIVE DATE:	2020.05.21
MEMBRANE 104	SUPERCEDES:	NEW

### 1. PERM-A-BARRIER® NPS MEMBRANE 2. CLADDING ATTACHMENT -DETAIL PER GCPAT REQUIREMENTS 2" MIN. **EXTERIOR** NTERIOR

**LEGEND** 

### **GENERAL NOTES**

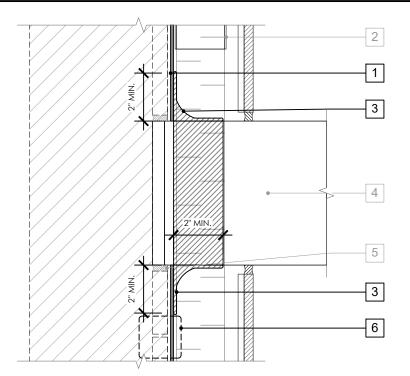
- 1. Detail not suitable for all climates. Avoiding excessive moisture accumulation in exterior walls is dependent on many factors including proper placement of insulation and water, air, and vapor control layers in the wall. Confirm membranes are suitable for project specific service temperatures. For assistance with exterior wall design, consult with a building science professional.
- 2. Install all GCP products in accordance with GCP Product Data Sheets and GCP recommendations.
- 3. GCP products are indicated in the detail legend in **BOLDFACE** font. Detail components by others are indicated in GRAY FONT. Install components per manufacturer and project specific requirements.

 ${}^*$ Refer to air barrier system product data sheet for acceptable SELF-ADHERED FLASHING\* products.



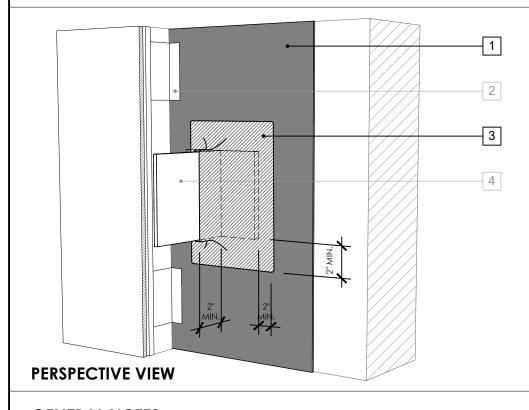
### OUTSIDE CORNER DETAIL (ALTERNATE) NON-MASONRY CLADDING PERM-A-BARRIER® NPS MEMBRANE 105 DRAWING: NPS-018 (ALT) SCALE: 3" = 1' EFFECTIVE DATE: 2020.05.21 SUPERCEDES: NEW

### SECTION VIEW



### **LEGEND**

- 1. PERM-A-BARRIER® NPS MEMBRANE
- 2. CLADDING ATTACHMENT CONFIRM DETAILING
  REQUIREMENTS WITH THE GCPAT
  REPRESENTATIVE
- 3. PERM-A-BARRIER® \$100,
  PERM-A-BARRIER® LIQUID
  FLASHING, BITUTHENE MASTIC,
  OR BITUTHENE LIQUID MEMBRANE
   FLASHING AND CANT SEAL
- 4. KNIFE PLATE PENETRATION
- 5. POLYURETHANE SEALANT OR NON-SHRINK GROUT PER BACKUP WALL TYPE
- 6. JOINT TREATMENT PER DETAIL NPS-009



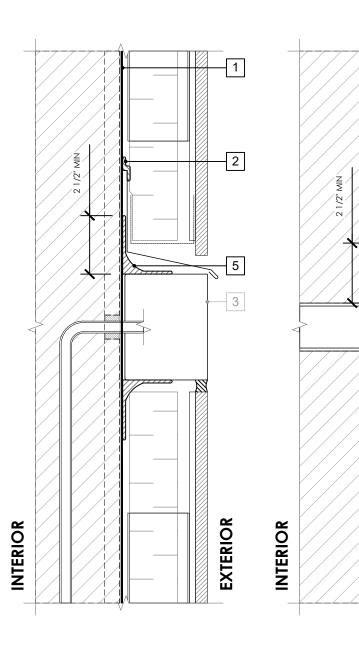
### **GENERAL NOTES**

- 1. Detail not suitable for all climates. Avoiding excessive moisture accumulation in exterior walls is dependent on many factors including proper placement of insulation and water, air, and vapor control layers in the wall. Confirm membranes are suitable for project specific service temperatures. For assistance with exterior wall design, consult with a building science professional.
- 2. Install all GCP products in accordance with GCP Product Data Sheets and GCP recommendations.
- 3. GCP products are indicated in the detail legend in **BOLDFACE** font. Detail components by others are indicated in GRAY FONT. Install components per manufacturer and project specific requirements.

\*Refer to air barrier system product data sheet for acceptable SELF-ADHERED FLASHING\* products.



### KNIFEPLATE PENETRATION DETAIL NON-MASONRY CLADDING PERM-A-BARRIER® NPS MEMBRANE 106 DRAWING: NPS-019 SCALE: 3" = 1' EFFECTIVE DATE: 2020.05.21 SUPERCEDES: NEW



1

5

4

**EXTERIOR** 

- 1. PERM-A-BARRIER® NPS MEMBRANE
- 2. PERM-A-BARRIER® \$100,
  PERM-A-BARRIER® LIQUID
  FLASHING, BITUTHENE MASTIC,
  OR BITUTHENE LIQUID
  MEMBRANE 1-INCH
  TROWELED BEAD
- 3. AIR AND WATER TIGHT BOX AND PENETRATION
- 4. AIR AND WATER TIGHT PIPE OR DUCT PENETRATION
- 5. PERM-A-BARRIER® S100,
  PERM-A-BARRIER® LIQUID
  FLASHING, BITUTHENE MASTIC,
  OR BITUTHENE LIQUID
  MEMBRANE FLASHING AND
  CANT SEAL

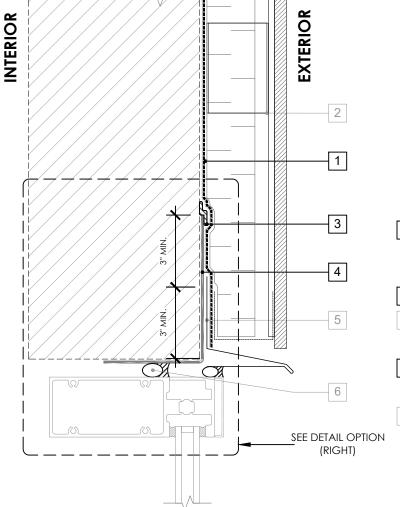
### **GENERAL NOTES**

- Detail not suitable for all climates. Avoiding excessive moisture accumulation in exterior walls is dependent on many factors including proper
  placement of insulation and water, air, and vapor control layers in the wall. Confirm membranes are suitable for project specific service
  temperatures. For assistance with exterior wall design, consult with a building science professional.
- 2. Install all GCP products in accordance with GCP Product Data Sheets and GCP recommendations.
- 3. GCP products are indicated in the detail legend in **BOLDFACE** font. Detail components by others are indicated in GRAY FONT. Install components per manufacturer and project specific requirements.

\*Refer to air barrier system product data sheet for acceptable SELF-ADHERED FLASHING\* products.



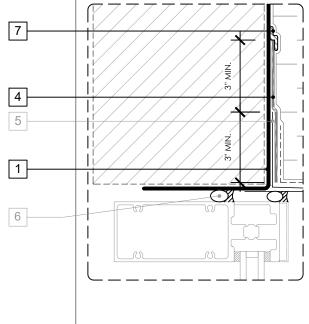
## PENETRATION DETAILS NON-MASONRY CLADDING PERM-A-BARRIER® NPS MEMBRANE 107 DRAWING: NPS-020 SCALE: 3" = 1' EFFECTIVE DATE: 2020.05.21 SUPERCEDES: NEW



### LEGEND

- 1. PERM-A-BARRIER® NPS MEMBRANE
- 2. CLADDING ATTACHMENT CONFIRM DETAILING REQUIREMENTS
  WITH THE GCPAT REPRESENTATIVE
- 3. BITUTHENE MASTIC, BITUTHENE LIQUID MEMBRANE, OR GCP APPROVED SEALANT 1-INCH TROWELED BEAD
- 4. PERM-A-BARRIER® SELF-ADHERED FLASHING\*
- 5. SHEET METAL FLASHING PER ARCH
- 6. INTERIOR AIR SEALANT OVER BACKER ROD
- 7. PERM-A-BARRIER® S100,
  PERM-A-BARRIER® LIQUID FLASHING,
  BITUTHENE MASTIC, OR BITUTHENE
  LIQUID MEMBRANE 1-INCH
  TROWELED BEAD

### OPTION 2

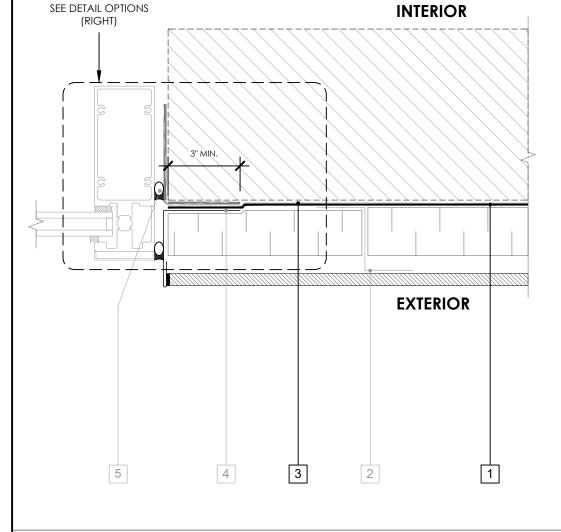


### **GENERAL NOTES**

- 1. Detail not suitable for all climates. Avoiding excessive moisture accumulation in exterior walls is dependent on many factors including proper placement of insulation and water, air, and vapor control layers in the wall. Confirm membranes are suitable for project specific service temperatures. For assistance with exterior wall design, consult with a building science professional.
- 2. Install all GCP products in accordance with GCP Product Data Sheets and GCP recommendations.
- 3. GCP products are indicated in the detail legend in **BOLDFACE** font. Detail components by others are indicated in GRAY FONT. Install components per manufacturer and project specific requirements.



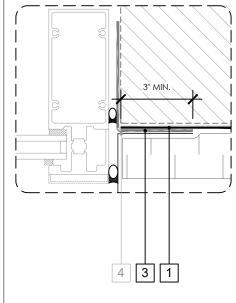
CURTAINWALL HEAD DETAIL	DRAWING:	NPS-021
	SCALE:	3" = 1'
PERM-A-BARRIER® NPS	EFFECTIVE DATE:	2020.05.21
MEMBRANE 108	SUPERCEDES:	NEW



### LEGEND

- 1. PERM-A-BARRIER® NPS MEMBRANE
- 2. CLADDING ATTACHMENT CONFIRM DETAILING REQUIREMENTS
  WITH THE GCPAT REPRESENTATIVE
- 3. PERM-A-BARRIER® SELF-ADHERED FLASHING\*
- 4. SHEET METAL FLASHING PER ARCH
- 5. INTERIOR AIR SEALANT OVER BACKER ROD

### OPTION 2



### **GENERAL NOTES**

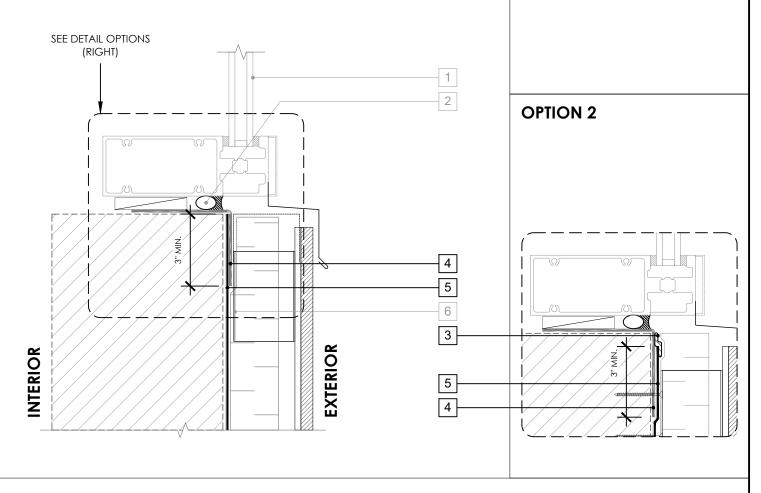
- 1. Detail not suitable for all climates. Avoiding excessive moisture accumulation in exterior walls is dependent on many factors including proper placement of insulation and water, air, and vapor control layers in the wall. Confirm membranes are suitable for project specific service temperatures. For assistance with exterior wall design, consult with a building science professional.
- 2. Install all GCP products in accordance with GCP Product Data Sheets and GCP recommendations.
- 3. GCP products are indicated in the detail legend in **BOLDFACE** font. Detail components by others are indicated in GRAY FONT. Install components per manufacturer and project specific requirements.



CURTAINWALL JAMB DETAIL	DRAWING:	NPS-022
	SCALE:	3" = 1'
PERM-A-BARRIER <sup>®</sup> NPS MEMBRANE 109	EFFECTIVE DATE:	2020.05.21
	SUPERCEDES:	NEW

### **LEGEND**

- 1. CURTAINWALL SILL OVER MANUFACTURER'S STARTER TRACK
- INTERIOR AIR SEALANT OVER BACKER ROD
- 3. PERM-A-BARRIER® \$100, PERM-A-BARRIER® LIQUID FLASHING, BITUTHENE MASTIC, OR BITUTHENE **LIQUID MEMBRANE - 1-INCH** TROWELED BEAD
- 4. PERM-A-BARRIER® SELF-ADHERED FLASHING\*
- 5. PERM-A-BARRIER® NPS MEMBRANE
- 6. CLADDING ATTACHMENT -CONFIRM DETAILING REQUIREMENTS WITH THE GCPAT REPRESENTATIVE



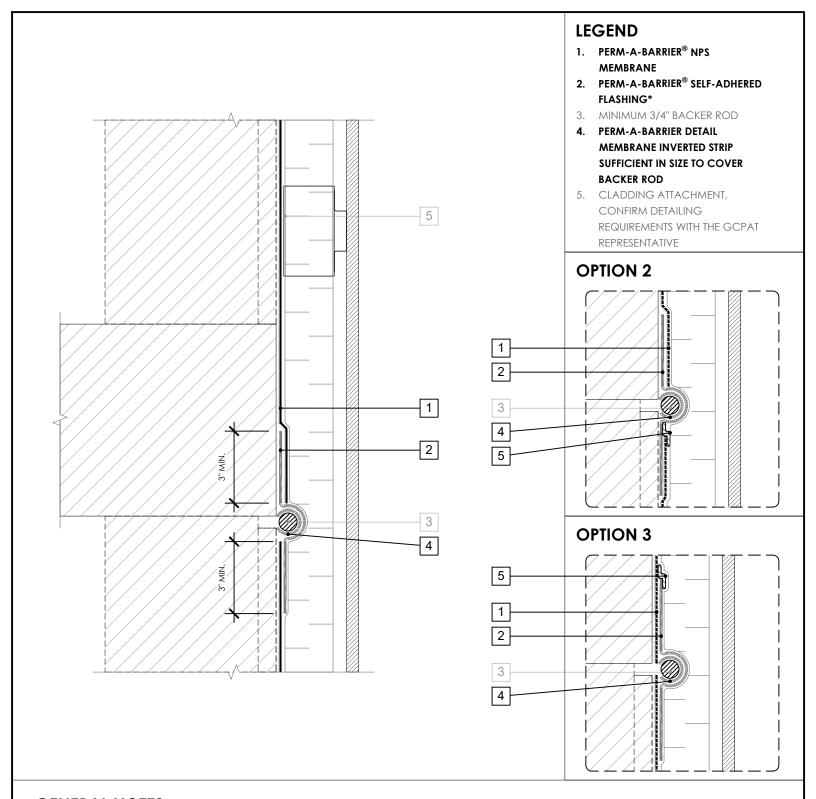
### **GENERAL NOTES**

- 1. Detail not suitable for all climates. Avoiding excessive moisture accumulation in exterior walls is dependent on many factors including proper placement of insulation and water, air, and vapor control layers in the wall. Confirm membranes are suitable for project specific service temperatures. For assistance with exterior wall design, consult with a building science professional.
- Install all GCP products in accordance with GCP Product Data Sheets and GCP recommendations.
- GCP products are indicated in the detail legend in BOLDFACE font. Detail components by others are indicated in GRAY FONT. Install components per manufacturer and project specific requirements.

\*Refer to air barrier system product data sheet for acceptable SELF-ADHERED FLASHING\* products.



CURTAINWALL SILL DETAIL	DRAWING:	NPS-023
	SCALE:	3" = 1'
PERM-A-BARRIER® NPS	EFFECTIVE DATE:	2020.05.21
MEMBRANE 110	SUPERCEDES:	NEW



### **GENERAL NOTES**

- 1. Detail not suitable for all climates. Avoiding excessive moisture accumulation in exterior walls is dependent on many factors including proper placement of insulation and water, air, and vapor control layers in the wall. Confirm membranes are suitable for project specific service temperatures. For assistance with exterior wall design, consult with a building science professional.
- 2. Install all GCP products in accordance with GCP Product Data Sheets and GCP recommendations.
- 3. GCP products are indicated in the detail legend in **BOLDFACE** font. Detail components by others are indicated in GRAY FONT. Install components per manufacturer and project specific requirements.

\*Refer to air barrier system product data sheet for acceptable SELF-ADHERED FLASHING\* products.



DEFLECTION JOINT		
	SCALE:	3" = 1'
PERM-A-BARRIER® NPS	EFFECTIVE DATE:	2020.05.21
MEMBRANE 111	SUPERCEDES:	NEW

DRAWING:

NPS-024